MISSOURI DEPARTMENT OF

REVENUE



Form MO-1040

Individual Income Tax Long Form



Complete a MO W-4

We encourage you to review and complete a new W-4 each year, especially if your filing status has changed. Request a W-4 from your employer or print it at dor.mo.gov/forms/.



Sign up to Receive Return Status Updates

Get text or email notifications each time the status of your return changes. See page 4 for more information.





File Electronically

Electronic filing is fast and easy. See page 2 for details.

Tax Deadline is April 15. See page 3 for extensions.



Electronic Filing Options for Federal and State E-File - Missouri, in cooperation with the Internal Revenue Service (IRS), offers a joint federal and state filing of individual income tax returns. There are two ways that you may e-file your federal and state income tax returns:

- You can electronically file your federal and state returns online from websites provided by approved software providers. Many providers offer free filing if you meet certain conditions. A list of approved providers can be found at dor.mo.gov/taxation/individual/tax-types/income/efile.html.
- 2) You can have a tax preparer (if approved by the IRS) electronically file your federal and state returns for you, usually for a fee. A list of approved tax preparers can be found at dor.mo.gov/taxation/individual/tax-types/income/efile.html.

BENEFITS OF ELECTRONIC FILING

Convenience: You can electronically file 24 hours a day, 7 days a week. If you electronically file, **DO NOT** mail a copy of your return.

Security: Your tax return information is encrypted and transmitted over secure lines to ensure confidentiality. **Accuracy:** Electronically filed returns have fewer errors than paper returns.

Direct Deposit: You can have your refund directly deposited into your bank account.

Proof of Filing: An acknowledgment is issued when your return is received and accepted.

ASSISTANCE WITH PREPARING YOUR TAX RETURN

There are a large number of volunteer groups in Missouri providing tax assistance to elderly or lower income taxpayers. To locate a volunteer group near you that offers return preparation assistance: call 800-906-9887, 888-227-7669 or visit irs.gov/individuals.

You will find a larger volume of volunteer centers open during the filing season, which is typically January through April.

2-D BARCODE RETURNS



If you plan to file a paper return, you should consider 2-D barcode filing. The software encodes all your tax information into a 2-D barcode, which allows your return to be processed with fewer errors compared to traditional paper returns. If you use software to prepare your return, check our website for approved 2-D barcode software companies. Also, check out the Department's fill-in forms that automatically calculate and provide your return with a 2-D barcode. You can have your refund directly deposited into your bank account when you use the Department's fill-in forms.

If your form has a 2-D barcode, mail your return to the Department of Revenue address as indicated below:

Refund returns: P.O. Box 3222, Jefferson City, MO 65105-3222

Balance due returns: P.O. Box 3370, Jefferson City, MO 65105-3370

Refund returns claiming a property tax credit: P.O. Box 3385, Jefferson City, MO 65105-3385

Balance due returns claiming a property tax credit: P.O. Box 3395, Jefferson City, MO 65105-3395

Email: <u>Incometaxprocessing@dor.mo.gov</u> (For submission of Individual Income Tax Returns and Property Tax Credit Claims)

Visit our website at **dor.mo.gov/personal/taxselector** to use the Department's form selector to obtain specific tax forms.

DO YOU HAVE THE RIGHT FORM?

The Individual Income Tax Return (Form MO-1040) is Missouri's long form. It is a universal form that can be used by any individual taxpayer.

If you do not have any of the special filing situations described below and you choose to file a paper tax return, try filing a short form (Form MO-1040A). The short forms are less complicated and provide only the necessary information for specific tax filing situations

You must file Form MO-1040 if at least one of the following applies:

1. You or your spouse claim or file:

- A pension, social security/social security disability, or property tax credit and you also have other special filing situations;
- **b.** Miscellaneous Income Tax Credits (taken on Form MO-TC);
- A credit for payment made with the filing of an Application for Extension of Time to File (Form MO-60);
- d. Income from another state:
- e. An amended return;
- **f.** A nonresident entertainer or a professional athlete;
- g. A fiscal year return;
- h. A nonresident military servicemember stationed in Missouri and you or your spouse earned non-military income while in Missouri:
- A deduction for other federal tax (from Federal Form 1040, Federal Schedule 2, and Federal Schedule 3);
 - Schedule 2, Part 1, Line 3;
 - Schedule 2, Part 2, Lines 8, 10, 14, and 15;
 - Any recapture taxes included on Schedule 2, Part 2, Line 21;
 - Schedule 3, Part 1, Line 1;
- j. A Health Care Sharing Ministry deduction;
- k. Any Military income earned from:
 *Active Duty
 *Inactive Duty
- I. The Bring Jobs Home tax deduction;
- Farmland sold, rented, leased, or crop-shared to a beginning farmer deduction;
- n. First Time Home Buyers deduction;
- o. Foster Parent tax deduction; or
- p. Long Term Dignity Savings Account deduction;
- q. Missouri Working Family Tax Credit.

2. You have any of the following Missouri modifications:

- **a.** Positive or negative adjustments from partnerships, fiduciaries, S corporations, or other sources;
- Nonqualified distribution received from the Missouri for Tuition Program (MOST), or other qualified 529 plan;
- Nonqualified distribution received from or exempt contributions made to Achieving a Better Life Experience (ABLE) program;
- d. Interest on federal exempt obligations;
- e. Interest on state and local obligations;
- f. Capital gain exclusion;
- g. Exempt contributions made to (or earnings from) the Missouri for Tuition Program (MOST), or other qualified 529 plans;
- **h.** Enterprise zone or rural empowerment zone modification;
- i. Negative adjustments related to bonus depreciation;
- **j.** Net Operating Loss (NOL) carryback/carryforward;
- k. Combat pay included in federal adjusted gross income;
- I. Agriculture disaster relief income;
- m. Employee Stock Ownership Plan (ESOP); or
- n. Military retirement benefits.
- 3. You owe a penalty for underpayment of estimated tax.
- You owe tax on a lump sum distribution included on Federal Form 1040, U.S. Tax Return for Seniors (Federal Form 1040-SR), Line 16.
- 5. You owe recapture tax on low income housing credit.

WHAT'S INSIDE

Achieving a Better Life Experience
(ABLE)13, 16
Address Change5
Adjusted Gross Income
Federal and Missouri6
Worksheet
Agriculture Disaster Relief 16
Amended Return 4, 10, 11
Amount Due
Bring Jobs Home Deduction 9
Business Income Deduction16
Composite Return4
Consumer's Use Tax6
Credit Card Payment 12
Domicile4
Depreciation Adjustment 15
Disabled, 100 Percent6
Employee Stock Ownership
Plan (ESOP) 15
Enterprise or Rural Empowerment
Zone Income Modification 9
Estimated Tax
Declaration of5
Underpayment Penalty 12
Extension
Farmland sold, rented, leased,
or crop-shared to a beginning
farmer9
Federal Broadband Grant
Income Tax Subtraction15
Federal Income Tax
Filing Requirements 3

Filing Status 5, 6
Fiscal Year Filers
When to File
Form MO-1040
Instructions 6-12
$\label{eq:healthcare} \textit{Healthcare Sharing Ministry} \ldots .8$
Individual Medical Accounts 14
Interest
Exempt Federal
Obligations 13, 14
State and Local
Obligations
Itemized Deductions 8, 16
Late Filing and Payment
Addition and Interest 4
Payment Options 4, 12
1040V4, 50
Long-term Care Insurance 8 Lump Sum Distribution 10
Mailing Addresses 2, 4
Marijuana Business Deduction 15
Active Duty Military Income Tax
Deduction8
Inactive Duty Military Income Tax
Deduction
Military Personnel
Missouri Taxpayer Bill
of Rights
Missouri Withholding
Form 109910
Form W-2 10, 16, 26

Missouri Working Family lax
Credit 10, 38
Modifications to
Income 6, 13-16
MOST, Other Qualified 529
plans 12, 13, 15
Name, Address, or
Deceased Taxpayer 6
Net Operating Loss 13, 14
Non-obligated Spouse 6
Nonresident Alien 5
Nonresident
Definition 4
Income Percentage9
Partner or S Corp
Shareholder 10, 14-15
Part-year Resident 5, 10
Pension Exemption 7, 17
Property Tax Credit 10, 18-20
Property Tax Credit Chart 51-53
Qualified Health Insurance
Premium Worksheet
(Form 5695)40
Railroad Retirement
Benefits 14, 18
Tax
Tier I and Tier II 14, 16
Recapture Tax 10
Refund
Return Inquiry Website 4, 54
Resident (definition)4

Resident Credit	9, 10
Self-employment Tax	16
Signing Your Return	2, 13
Standard Deduction	8
Tax Credits 10, 44	4-45
Tax Calculation	
Worksheet	26
Tax Chart	26
Telephone Numbers	54
Trust Funds	11, 12
When to File	7
	5
FORMS	
FORMS	
FORMS MO-1040	21-25
FORMS MO-1040	21-25
FORMS MO-1040 2 2023 Tax Chart MO-A 2	21-25 26 7-30
FORMS MO-1040 2 2023 Tax Chart MO-A MO-CR	21-25 26 7-30 51-34
FORMS MO-1040 2 2023 Tax Chart MO-A MO-CR MO-NRI	21-25 26 7-30 51-34
FORMS MO-1040 2 2023 Tax Chart MO-A MO-CR	21-25 26 7-30 i1-34 5-37

IMPORTANT FILING INFORMATION

This information is for guidance only and does not state the complete law.

FILING REQUIREMENTS

You **do not** have to file a Missouri return if you are not required to file a federal return. If you are required to file a federal return, you may not have to file a Missouri return if you:

- a. are a resident and have less than \$1,200 of Missouri adjusted gross income;
- **b.** are a nonresident with less than \$600 of Missouri income; or
- c. have Missouri adjusted gross income less than the amount of your standard deduction for your filing status.

Note: If you are not required to file a Missouri return, but you received a Wage and Tax Statement (Form W-2) stating you had Missouri tax withheld, file your Missouri return to claim a refund of your Missouri withholding. If you are not required to file a Missouri return and you do not anticipate an increase in income, you may change your Employee Withholding Allowance Certificate (**Form MO W-4**) to "exempt" so your employer will not withhold Missouri tax.

WHEN TO FILE

Calendar year taxpayers must file no later than **April 15, 2024**. Late filing will subject taxpayers to charges for interest and addition to tax. Fiscal year filers must file no later than the 15th day of the fourth month following the close of their taxable year.

EXTENSION OF TIME TO FILE

You are not required to file an extension if you do not expect to owe additional income tax or if you anticipate receiving a refund. If you wish to file a Missouri extension, and do not expect to owe Missouri income tax, you may file an extension by filing Form MO-60. An automatic extension of time to file will be granted until October 15, 2024.

If you receive an extension of time to file your federal income tax return, you will automatically be granted an extension of time to file your Missouri income tax return. Select the box at the top of the Form MO-1040 indicating you have an approved federal extension and attach a copy of your Application for Automatic Extension of Time To File U.S. Individual Income Tax Return (Federal Form 4868) with your Missouri income tax return when you file.

If you expect to owe Missouri income tax, file Form MO-60 with your payment by the original due date of the return.

Remember: An extension of time to file does not extend the time to pay. A 5 percent addition to tax will apply if the tax is not paid by the original return's due date.

LATE FILING AND PAYMENT

Simple interest is charged on all delinquent taxes. The rate will be updated annually and can be found on our website at dor.mo.gov/taxation/statutory-interest-rates.html.

For timely filed returns, an addition to tax of 5 percent (of the unpaid tax) is added if the tax is not paid by the return's due date.

For returns not filed by the due date, an addition to tax of 5 percent per month (of the unpaid tax) is added for each month the return is not filed. The addition to tax cannot exceed 25 percent.

If you are unable to pay the tax owed in full on the due date, please visit dor.mo.gov/taxation/payment-options/ for your payment options. If you are mailing a partial payment, please use the Individual Income Tax Payment Voucher (Form MO-1040V) found on page 50.

WHERE TO MAIL YOUR RETURN

If you are due a refund or have no amount due, mail your return and all required attachments to: **Department of Revenue, P.O. Box 500, Jefferson City, MO 65105-0500**.

If you have a balance due, mail your return, payment, and all required attachments to: **Department of Revenue, P.O. Box 329 Jefferson City, MO 65105-0329**.

All 2-D barcode returns, see page 2.

Email: <u>Incometaxprocessing@dor.mo.gov</u> (For submission of Individual Income Tax and Property Tax Credit returns)

DOLLARS AND CENTS

Rounding is required on your tax return. Zeros have been placed in the cents columns on your return. For 1 cent through 49 cents, round down to the previous whole dollar amount. For 50 cents through 99 cents, round up to the next whole dollar amount.

Example: Round \$32.49 down to \$32.00 Round \$32.50 up to \$33.00

REPORT OF CHANGES IN FEDERAL TAXABLE INCOME

When your federal taxable income or federal tax liability is changed as a result of an audit or notification by the Internal Revenue Service, or if you file an amended federal income tax return, you must report such change by filing an amended Missouri income tax return with the Department of Revenue within 90 days of the change. Failure to notify the Department of Revenue within the 90 day period extends the statute of limitations to one year after the Department of Revenue becomes aware of such determination. You will be subject to interest and addition to tax if you owe additional tax to Missouri.

AMENDED RETURN

To file an amended individual income tax return, use Form MO-1040. Select the box at the top of the form. Complete Forms MO-1040, pages 1-5 (pages 21-25 in the instructions) and the Individual Income Tax Adjustments (Form MO-A), pages 1-4 (pages 27-30 in the instructions), using corrected figures. Attach all schedules along with a copy of your federal changes and your Federal Form 1040X.

If you are due a refund, mail to: **Department of Revenue, P.O. Box 500, Jefferson City, MO 65105-0500**.

If you have an amount due, mail to **Department of Revenue, P.O. Box 329, Jefferson City, MO 65105-0329.**

Email: <u>incometaxprocessing@dor.mo.gov</u> (For submission of Individual Income Tax Returns and Property Tax Credit Claims)

COMPOSITE RETURN

Businesses filing a composite return on behalf of their nonresident partners or shareholders should use Form MO-1040. Attach a schedule listing the name, address, identification number, and amount of each nonresident partner or shareholder's income from Missouri sources to Form MO-1040. Select the composite return box at the top of Form MO-1040. Refer to Missouri Regulation 12 CSR 10-2.190 and the Instructions for Composite Individual Return for Nonresident Partners or Shareholders (Form 5677) for complete filing instructions.

Note: The tax rate for a composite return is 4.95 percent.

DEPARTMENT OF SOCIAL SERVICES FORM(S)

Select the box at the top of the form indicating you have attached a Department of Social Services eligibility review form(s) (Temporary Assistance -TANF, Supplemental Nutrition Assistance Program - SNAP, MoHealth Benefits, and/or Childcare Subsidy Program) to your Missouri return. Failure to check this box may result in processing delays of benefit eligibility. Access to the forms are located at dor.mo.gov/taxation/individual/dss-forms.html.

FILL-IN FORMS THAT AUTOMATICALLY CALCULATE

Visit dor.mo.gov/forms/ to enter your tax information and let the auto calculation form complete the math for you. No calculation errors means faster processing. Just complete, print, sign, and mail the return. These forms contain a 2-D barcode at the top right portion of the form. This allows quicker processing of your return.

MISSOURI RETURN STATUS INQUIRY

To check the status of your 2018 through 2023 return 24 hours a day, please visit our website at dor.mo.gov/taxation/return-status/ or call our automated individual income tax inquiry line at (573) 526-8299. To check your return status, you must know the following information:

- 1. the first social security number on the return;
- 2. the filing status shown on your return; and
- 3. the exact amount of the refund or balance due in whole dollars.

Once this information is validated using the Missouri Return Inquiry System on our website, you will be given the option to sign up for text or email notifications. This will allow you to be notified each time the status of your tax return changes as it is being processed by the Department of Revenue.

RESIDENT

A resident is an individual who either:

- 1. maintained a domicile in Missouri or
- did not maintain a domicile in Missouri but did have permanent living quarters and spent more than 183 days of the taxable year in Missouri.

Exception: An individual domiciled in Missouri who did not maintain permanent living quarters in Missouri, did maintain permanent living quarters elsewhere, and spent 30 days or less of the taxable year in Missouri is not a resident.

Domicile: The place an individual intends to be his or her permanent home; a place that he or she intends to return to when absent. A domicile, once established, continues until the individual moves to a new location with the true intention of making his or her permanent home there. An individual can have only one domicile at a time.

NONRESIDENT

A nonresident is an individual who does not meet the definition of resident. If required to file, nonresidents with income from another state must use the Missouri Income Percentage (Form MO-NRI) to determine income percentages.

NONRESIDENT ALIEN SPECIAL **FILING INSTRUCTIONS**

If you do not have a social security number, enter your identifying number in the social security number space provided. Enter your federal adjusted gross income from U.S. Nonresident Alien Income Tax Return (Federal Form 1040NR), Line 11, on Form MO-1040, Line 1.

Filing Status

If you selected filing status single on the Federal Form 1040NR, select single as your filing status on Form MO-1040.

If you selected filing status married filing separate and did not claim your spouse as an exemption on Federal Form 1040NR, select married filing separate as your filing status on Form MO-1040. If you selected filing status qualifying surviving spouse on Federal Form 1040NR, select qualifying widow(er) as your filing status on

Federal Tax Deduction

Enter on Form MO-1040, Line 9 the amount from the Form 1040NR, Line 22 minus the amount from Line 17, as well as the net premium tax credit (Federal Form 1040, Schedule 3, Part 2, Line

Enter on Form MO-1040, Line 10 the total amount from Federal Form 1040NR, Line 17; Schedule 3, Part 1, Line 1; Schedule 2, Part 2, Lines 8, 10, 14 and 15; and any recapture taxes included on Schedule 2, Part 2, Line 21.

For all other lines of Form MO-1040, see instructions beginning on page 6.

PART-YEAR RESIDENT

Form MO-1040.

All income earned while living in Missouri is taxable to Missouri. A part-year resident may determine to be taxed as a resident for the entire year by using the Credit for Income Taxes Paid to Other States or Political Subdivisions (Form MO-CR) to claim a credit for taxes paid to another state on the income earned while living in Missouri. Or a part-year resident may use Missouri Income Percentage (Form MO-NRI) to determine their income based on the income earned while living in Missouri.

MILITARY PERSONNEL

The Servicemembers Civil Relief Act prevents military personnel from being taxed on military income by any state other than their home of record state. The Military Spouses Residency Relief Act prevents income earned by servicemembers' spouses from being taxed by any state other than their state of residence. If you are a member of any component of the Armed Forces of the United States, or National Guard you may be eligible for an income deduction. See instructions for Lines 18 and 19 on pages 8 and 9 for more information or visit dor.mo.gov/military/.

Missouri Home of Record

If you entered the Armed Forces in Missouri, your home of record is presumed to be Missouri and you are presumed to be domiciled in Missouri.

Missouri Home of Record (Stationed Outside Missouri)

You are considered a **nonresident** for tax purposes if you:

- a. maintained no permanent living quarters in Missouri during the year;
- b. maintained permanent living quarters elsewhere; and

c. did not spend more than 30 days of the year in Missouri.

Therefore, your military pay, interest & dividend income are not taxable to Missouri. Complete Form MO-NRI and attach to Form MO-1040.

Note: If your spouse remains in Missouri more than 30 days while you are stationed outside Missouri, your total income, including your military pay, is taxable to Missouri. If you are the spouse of a military servicemember, are living outside of Missouri and Missouri is your state or residence, any income you earn is taxable to Missouri. If you earn more than \$1,200 you must file Form MO-1040.

Missouri Home of Record (Stationed in Missouri)

If your home of record is Missouri and you are stationed in Missouri due to military orders, all of your income, including your military pay, is taxable to Missouri.

Missouri Home of Record (Entering or Leaving the Military)

If you are entering or leaving the military, Missouri is your home of record, and you spend more than 30 days in Missouri, your total income, including your military pay, is taxable to Missouri.

Non-Missouri Home of Record (Stationed in Missouri)

The military pay of a nonresident military personnel stationed in Missouri due to military orders is not taxable to Missouri. If you are a servicemember and earned only military income while stationed in Missouri, complete a Military No Return Required online form by visiting mytax.mo.gov/rptp/portal/business/military-noreturn.

If you are a military servicemember and earned \$600 or more in Missouri in non-military income, this non-military income is taxable to Missouri and cannot be subtracted from your federal adjusted gross income on your Form MO-1040.

If you are the spouse of a military servicemember, are in Missouri because the military servicemember is stationed in Missouri on military orders, and your state of residence is another state, any income earned by you is not taxable to Missouri. However, if you earn more than \$600 you must file Form MO-1040 and provide verification of your state of residence. Acceptable verification may include any of the following from your state of residence: a copy of your 2023 state income tax return, 2023 property tax receipts, current driver license, vehicle registration or voter identification card. You must report the military pay of the servicemember and your income on Form MO-A, Part 1, Line 11, as a "Military (nonresident)" subtraction to your federal adjusted gross income. For additional information, visit dor.mo.gov/military/.

OTHER STATE INCOME

You must begin Form MO-1040 with your total federal adjusted gross income, as reported on your federal return. Lines 1 through 30 of the return are computed as if you are a full-year resident. Tax (Line 30) is computed on all your income, and may then be reduced by a resident credit (Line 31), or by a Missouri income percentage (Line 32). The result is a prorated Missouri tax liability based only on the income earned in Missouri. See pages 9 and 10, Lines 31 and 32.

DECLARATION OF ESTIMATED TAX

Residents and nonresidents are required to make a declaration of estimated tax if their Missouri estimated tax is expected to be at least \$100. If you are required to make estimated tax payments, you can submit a payment online at: dor.mo.gov/ or remit a payment with an Estimated Tax Declaration for Individuals (Form MO-1040ES).

ADDRESS CHANGE

Address change requests should be mailed to: **Department of** Revenue, P.O. Box 2200, Jefferson City, MO 65105-2200. This will help forward any refund check or correspondence to your new 5 address.

You may complete our online address change form by visiting dor.mo.gov/how-do-i/change-address-revenue-records.html.

CONSUMER'S USE TAX

Use tax is imposed on the storage, use or consumption of tangible personal property in this state. The state use tax rate is 4.225 percent. Cities and counties may impose an additional local use tax. Use tax does not apply if the purchase is subject to Missouri sales tax or otherwise exempt. A purchaser is required to file a use tax return if the cumulative purchase on which tax was not paid to the state exceeds \$2,000 in a calendar year. You can use the Individual Consumer's Use Tax Return (Form 4340). The due date for Form 4340 is April 15, 2024.

FORM MO-1040

Important: Complete your federal return first. If you are filing a fiscal year return, indicate the beginning and ending dates on the line provided near the top of **Form MO-1040**.

FEDERAL EXTENSION

Select the box at the top of the form indicating you have an approved federal extension and attach a copy of your application for federal extension (Federal Form 4868) with your Missouri Income tax return when you file. Failure to check this box may result in disallowing the extension.

FILING STATUS

Select the same filing status on your Missouri return as claimed on the federal return. If on your federal return you selected the checkbox "Someone can claim you as a dependent," you will select "claimed as a dependent" on the Form MO-1040. If on your federal return you selected the checkbox "Someone can claim you as a dependent," and your federal return status is Married Filing Jointly, you will select the filing status of "married filing combined" on the Form MO-1040.

AGE 62 THROUGH 64

If you or your spouse were ages 62, 63, or 64 by December 31, 2023, select the appropriate box.

AGE 65 OR OLDER OR BLIND

If you or your spouse were age 65 or older or blind and qualified for these deductions on your 2023 federal return, select the appropriate boxes.

100 PERCENT DISABLED PERSON

You may select the 100 percent disabled box if you or your spouse are unable to engage in any substantial gainful activity by reason of any medically determinable physical or mental impairment that can be expected to result in death or has lasted or can be expected to last for a continuous period of not less than 12 months. A claimant is not required to be gainfully employed prior to such disability to qualify for a property tax credit.

Visit dor.mo.gov/taxation/individual/tax-types/property-tax-credit/ to learn more about the property tax credit form.

NON-OBLIGATED SPOUSE

You may select the non-obligated spouse box if your spouse owes the state of Missouri any child support payments, back taxes, student loans, etc., and you do not want your portion of the refund used to pay the amounts owed by your spouse. Debts owed to the Internal Revenue Service (IRS) are excluded from the non-obligated spouse apportionment.

NAME AND ADDRESS

Print or type your name(s), address, and social security number(s) in the spaces provided on the return.

DECEASED TAXPAYER

If the taxpayer or spouse passed away in 2023, select the appropriate box. If a refund is due to a deceased taxpayer, attach a copy of Statement of Person Claiming Refund Due a Deceased Taxpayer (Form MO-1310D), Power of Attorney (Form 2827), and death certificate.

FIGURE YOUR MISSOURI ADJUSTED GROSS INCOME

Missouri requires the division of income between spouses. Taxpayers filing a combined return pay less tax by dividing the income between spouses and then determining the tax amount for each person's income. You must begin your Missouri return with your total federal adjusted gross income, even if you have income from a state other than Missouri.

LINE 1 - FEDERAL ADJUSTED GROSS INCOME

If your filing status is "married filing combined" and both spouses are reporting income, use the worksheet on page 7 to split income between you and your spouse. The combined income for you and your spouse must equal the total federal adjusted gross income you reported on your federal return. For all other filing statuses, use the chart below to determine your federal adjusted gross income.

If you include loss(es) of \$1,000 or more on Line 1, you must attach a copy of Federal Form 1040 or Federal Form 1040-SR (pages 1 and 2).

Federal Form	Line Numbers
Federal Form 1040 or	l : 11
Federal Form 1040-SR	Line 11
Federal Form 1040X	Line 1

Missouri Modifications

Before completing Lines 2, 3, and 4, read the Information to Complete Form MO-A, Part 1, pages 13 through 16.

LINE 2 - TOTAL ADDITIONS

Enter the total additions amount from Form MO-A, Part 1, Line 7Y and 7S.

LINE 4 - TOTAL SUBTRACTIONS

Enter the total subtractions amount from Form MO-A, Part 1, Lines 18Y and 18S.

LINE 7 - INCOME PERCENTAGES

To calculate your income percentage for Line 7, complete the chart below if both spouses have income.

Yourself		
Line 5Y	÷ Line 6	_=
Spouse		
Line 5S	÷ Line 6	_=

The total entered on Line 7 must equal 100 percent - round to the nearest percentage. For example, 84.3 percent would be shown as 84 percent and 97.5 percent would be shown as 98 percent. Lines 7Y and 7S must equal 100 percent.

Note: If one spouse has negative income and the other spouse has positive income (Ex: your income is -\$15,000 and your spouse's income is \$30,000), enter zero percent on Line 7Y and 100 percent on Line 7S. If nothing is entered, the Department will consider this to be 100 percent.

FIGURE YOUR TAXABLE INCOME

LINE 8 - PENSION AND SOCIAL SECURITY/SOCIAL SECURITY DISABILITY

If you or your spouse received a public, private, or social security or social security disability, complete Form MO-A, Part 3. Enter the amount from Form MO-A, Part 3, Total Exemption on MO-1040, Line 8. Attach a copy of your federal return (pages 1 and 2), Distributions From Pensions, Annuities, Retirement or Profit-Sharing Plans, IRAs, Insurance Contracts, etc. (Form 1099-R), and Social Security Benefit Statement (SSA-1099).

LINE 9 - TAX FROM FEDERAL RETURN

Use the chart in next column to locate your tax on your federal return. Do not enter your federal income tax withheld as shown on your Form(s) W-2 or federal return.

If you have an earned income credit, you must subtract the credit from the tax on your federal return. If a negative amount is calculated, enter "O". If you used a method other than the federal tax table to determine your federal tax, attach the appropriate schedule.

Federal Forms	Line Numbers			
1040 1040-SR	 Federal Form 1040 or 1040-SR Line 22 minus; Federal Form 1040 or 1040-SR Line 27 and 29; Schedule 2, Part 1, Line 3; Schedule 3, Part 2, Line 9. 			
1040X	Line 8 minus Lines 14 and 15, except amounts from Forms 2439 and 4136.			

Note: At the time the Department finalized their tax booklets, the Internal Revenue Service had not finalized the 2023 federal income tax forms.

LINE 10 - OTHER FEDERAL TAX

Enter the total amount of:

- Schedule 2, Part 1, Line 3;
- Schedule 2, Part 2, Lines 8, 10, 14, and 15;
- Any recapture taxes included on Schedule 2, Part 2, Line 21; and
- Schedule 3, Part 1, Line 1.

For amended returns enter the other taxes reported on Line 10 of Federal Form 1040X except: do not include self-employment tax, FICA tax, or railroad retirement tax on this line. Attach a copy of your federal return (pages 1 and 2) and applicable schedules. Attach a copy of Federal Form(s) 4255, 8611, or 8828 if claiming

Worksheet for Line 1 - Instructions for Completing the Adjusted Gross Income Worksheet

Missouri law requires a combined return for married couples filing together. A combined return means taxpayers are required to split their total federal adjusted gross income (including other state income) between spouses when beginning the Missouri return.

Splitting the income can be as easy as adding up your separate Form(s) W-2 and Form 1099. Or it may require allocating to each spouse the percentage of ownership in jointly held property, such as businesses, farm operations, dividends, interest, rent, and capital gains or losses. State refunds should be split based on each spouse's 2022 Missouri tax withheld, minus each spouse's 2022 tax liability. The result should be each spouse's portion of the 2022 refund. Taxable social security benefits must be allocated by each spouse's share of the benefits received for the year.

The worksheet below lists income that is included on your federal return, along with federal line references. Find the lines that apply to your federal return, split the income between you and your spouse, and enter the amounts on the worksheet. When you have completed the worksheet, transfer the amounts from Line 18 to Form MO-1040, Lines 1Y and 1S.

Note: Remember, the incomes listed separately on Line 18 of this worksheet must equal your total federal adjusted gross income when added together.

Adjusted Gross Income Worksheet for Combined Return	Federal Form 1040 or Federal Form 1040-SR	Y - Yourself		S - Spouse
1. Wages, salaries, tips, etc.	1z	00	1	00
2. Taxable interest income	2b	00	2	00
3. Dividend income	3b	00	3	00
4. State and local income tax refunds (from Schedule 1, Part 1)	1	00	4	00
5. Alimony received (from Schedule 1, Part 1)	2a	00	5	00
6. Business income or loss (from Schedule 1, Part 1)	3	00	6	00
7. Capital gain or loss	7	00	7	00
8. Other gains or losses (from Schedule 1, Part 1)	4	00	8	00
9. Taxable IRA distributions	4b	00	9	00
10. Taxable pensions and annuities	5b	00	10	00
11. Rents, royalties, partnerships, S corporations, trusts, etc. (from Schedule 1, Part 1)	5	00	11	00
12. Farm income or loss (from Schedule 1, Part 1)	6	00	12	00
13. Unemployment compensation (from Schedule 1, Part 1)	7	00	13	00
14. Taxable social security benefits	6b	00	14	00
15. Other income (from Schedule 1, Part 1)	9	00	15	00
16. Total (add Lines 1 through 15)		00	16	00
17. Subtract: federal adjustments to income	10	00	17	00
18. Federal adjusted gross income (Line 16 minus Line 17) Enter amounts here and on Lines 1Y and 1S, Form MO-1040	11	00	18	00

recapture taxes.

LINE 12 - FEDERAL TAX PERCENTAGE

This percentage is based on the Missouri Adjusted Gross Income reported on Line 6. See below examples: Example 1: If Line 6 is \$22,450, enter 35% on Line 12. Example 2: If Line 6 is \$58,750, enter 15% on line 12.

Missouri Adjusted Gross Income Range (Line 6):	Federal Tax Percentage:
\$25,000 or less	35%
\$25,001 to \$50,000	25%
\$50,001 to \$100,000	15%
\$100,001 to \$125,000	5%
\$125,001 or more	0%

LINE 13 - FEDERAL INCOME TAX DEDUCTION

Multiply Line 11 by percentage on Line 12. If you selected any filing status other than married filing combined on the MO-1040, your federal tax deduction may not exceed \$5,000. If you selected married filing combined, your federal tax cannot exceed \$10,000.

LINE 14 - STANDARD OR ITEMIZED DEDUCTIONS

Standard Deductions

If you claimed the standard deduction on your federal return, enter the standard deduction amount for your filing status. The amounts are listed on Form MO-1040, Line 14.

Additional standard deduction for yourself or your spouse for 65 or older or blind. Single and head of household is an additional \$1,850. Married filing combined, married filing separate, or qualified widow(er) is an additional \$1,500. For more info visit dor.mo.gov/taxation/individual/tax-types/income/documents/Standard-and-Additional-Standard-Deduction.pdf.

Federal Form	Line Numbers
Federal Form 1040 Federal Form 1040-SR	Line 12
Federal Form 1040X	Line 2

Itemized Deductions

If you itemized on your federal return, you may want to itemize on your Missouri return or take the standard deduction, whichever results in a higher deduction. If you were **required** to itemize on your federal return, you must itemize on your Missouri return. To figure your itemized deductions, complete the <u>Form MO-A</u>, Part 2. Attach a copy of your federal return (pages 1 and 2) and Federal Schedule A.

LINE 15 - HEAD OF HOUSEHOLD AND QUALIFYING WIDOW(ER)

If your filing status is head of household or qualifying widow(er) enter the amount of \$1,400 as your additional exemption on Line 15. You must use the same filing status as your federal return. NOTE: If you claimed any filing status other than head of household or qualifying widow(er) on your federal return, you **do not** qualify for the additional exemption.

LINE 16 - LONG-TERM CARE INSURANCE DEDUCTION

If you paid premiums for qualified long-term care insurance in 2023, you may be eligible for a deduction on your Missouri income tax return. Qualified long-term care insurance is defined as insurance coverage for at least 12 months for long-term care expenses should such care become necessary because of a

chronic health condition or physical disability, including cognitive impairment or the loss of functional capacity, thus rendering an individual unable to care for themselves without the help of another person.

Complete the worksheet below only if you paid premiums for a qualified long-term care insurance policy, and the policy is for at least 12 months coverage.

Note: You cannot claim a deduction for amounts paid toward death benefits or extended riders.

Worksheet for Long-Term Care Insurance Deduction

- **B.** Enter the amount from Federal

- F. Subtract Line E from Line B (if the amount

Attach a copy of your Federal Form 1040 or 1040-SR (pages 1 and 2) and Federal Schedule A (if you itemized your deductions).

LINE 17 - HEALTH CARE SHARING MINISTRY

If you made contributions to a qualifying health care sharing ministry, enter the amounts you paid in 2023 on Line 17. **Do not include amounts excluded from your federal taxable income.**

LINE 18 - ACTIVE DUTY MILITARY INCOME DEDUCTION

Enter the amount of military income earned as a member of any active duty component of the Armed Forces of the United States. This includes being ordered to federal active duty status under 10 USC or 32 USC, participating in Annual Training (typically two weeks a year), and participating in other active training or schools, except for Inactive Duty for Training. This amount may not include military income earned during State Active Duty. This amount must be included in your federal adjusted gross income and not previously taken as a deduction or subtraction.

Please include copies of all your Leave and Earnings Statement(s) which validate how long you were on active duty for training or annual training and the amount you earned on active duty for training or on annual training. Failure to attach the requested documentation may result in the disallowance of this deduction. If you have additional questions about this deduction, you may contact the Department's military liaison at military@dor.mo.gov.

LINE 19 - INACTIVE DUTY MILITARY DEDUCTION

Military personnel may deduct a portion of their income earned from the following sources from their Missouri adjusted gross income:

- National Guard Inactive Duty Training (IDT)
- National Guard Annual Training (AT)
- Reserve components of the Armed Forces.

 Year
 Percentage

 2023
 80%

 2024
 100%

Multiply the amount of inactive duty military income earned by 80% and enter this amount on Line 19.

Example: $$2,000 \times 80\% = $1,600$.

Please include copies of all your Leave and Earnings Statement(s) which validate how long you were on inactive duty for training or annual training and the amount you earned on inactive duty for training or on annual training. Failure to attach the requested documentation may result in the disallowance of this deduction. If you have additional questions about this deduction, you may contact the Department's military liaison at military@dor.mo.gov.

LINE 20 - BRING JOBS HOME DEDUCTION

If you or your spouse accrued expenses associated with relocating a business to Missouri, you may be eligible for this deduction (if approved by the Department of Economic Development).

The deduction is equal to 50 percent of the eligible in-sourcing expenses and cannot exceed your Missouri adjusted gross income.

For additional information, please visit <u>ded.mo.gov</u> or contact the Missouri Department of Economic Development at P.O. Box 118, Jefferson City MO 65102-0118.

LINE 21 - FARMLAND SOLD, RENTED, LEASED, OR CROP-SHARED TO A BEGINNING FARMER

If you are a farm owner who earned income from the sale, rent, lease or crop-share of farmland to a beginning farmer, you may be eligible for a deduction on your Missouri income tax return. To claim the deduction on this return, attach the Beginning Farmer Tax Deduction Certification from the Missouri Agricultural and Small Business Development Authority (MASBDA) validating that the sale, rent, lease, or crop-share agreement qualifies. To calculate the deduction amount, complete Form 5955 and attach to Form MO-1040, along with certification from MASBDA, a copy of your Federal Return, and associated federal schedules. This deduction applies to certain farmland sales made, lease agreements, rental agreements, or crop-share arrangements entered into, on or after August 28, 2023.

LINE 22 - FIRST-TIME HOME BUYERS DEDUCTION

You may deduct contributions to one or more first time home buyer account(s) and the interest accruing on these account(s). Complete a Missouri Form 5766 for each account and enter the applicable amount(s) on Lines 22a and 22b.

Line 22a: Enter the amount of the contribution deduction to a first time home buyer account(s), not to exceed \$800 (\$1,600 for married filing combined returns) from Form(s) 5766, Deduction Section. Line A.

Line 22b: Enter the amount of accrued interest on the first time home buyer account(s) from Form(s) 5766, Deduction Section, Line B.

Line 22: Enter the sum of Lines 22a and 22b in Line 22.

LINE 23 - LONG TERM DIGNITY SAVINGS ACCOUNT

If the taxpayer made contributions to a Long Term Dignity Savings Account, the taxpayer may take a deduction of 100% of **their** contribution on **their** Missouri individual income tax return. Qualified contributions may not exceed the Missouri adjusted gross income and is limited to \$4,000 per taxpayer (\$8,000, if married filing combined). An affidavit must be filed with the income tax return to verify the amount claimed.

LINE 24 - FOSTER PARENT TAX DEDUCTION

Foster parents as defined in **RSMo 210.566** are eligible to receive a deduction for expenses incurred directly by the taxpayer in providing care as a foster parent to one or more children in this state. To determine your eligibility and calculate your deduction, complete Foster Care Affidavit (**Form 5870**). This form must be attached to your Missouri return.

LINE 26 - SUBTOTAL

Subtract Line 25 from Line 6. If less than zero, enter "0". **Do not enter a negative amount.**

LINE 28 - ENTERPRISE ZONE INCOME OR RURAL EMPOWERMENT ZONE MODIFICATION

To claim the Enterprise Zone Income or Rural Empowerment Zone Modification, you must first receive notification of approval from the Department of Economic Development.

Enterprise Zone Income Modification

If you or your spouse have exempt income from a business facility located in an enterprise zone that has been approved by the Department of Economic Development, enter one-half of the Missouri taxable income attributed to the new business facility in the enterprise zone. Refer to the Worksheet for Calculating Business Facility Credit, Enterprise Zone Modification and Enterprise Zone Credit (Form 4354).

Rural Empowerment Zone Modification

If you or your spouse have exempt income from a new business facility located within a rural empowerment zone that has been approved by the Department of Economic Development, enter the Missouri taxable income attribute to a new business facility in a rural empowerment zone on Lines 28Y and 28S.

Visit <u>ded.mo.gov</u> for additional information on either modification, or contact the Department of Economic Development, Incentives Section, P.O. Box 118, Jefferson City, MO 65102-0118.

FIGURE YOUR TAX

LINE 30 - MISSOURI TAX

Calculate your tax by using your taxable income from <u>Form</u> <u>MO-1040</u>, Line 29Y and 29S, the Tax Rate Chart (page 26, Section A), and Tax Calculation Worksheet (page 26, Section B).

LINES 31 AND 32 - RESIDENT CREDIT OR MISSOURI INCOME PERCENTAGE

A taxpayer **filing as a resident** who paid taxes to another state or political subdivision may take a credit for tax paid by using **Form MO-CR**. A taxpayer **filing as a nonresident** may calculate their Missouri income percentage by using the **Form MO-NRI**. A Form MO-CR and a Form MO-NRI may not be used by the same taxpayer on Form MO-1040. If filing a combined return, one spouse may use Form MO-NRI and the other spouse may elect to use Form MO-CR.

See lines 31 and 32. For more information and examples, visit dor.mo.gov/taxation/individual/additional-resources/non-residents.html. Attach a copy of your other state or political subdivision's return.

LINE 31 - MISSOURI RESIDENT(S)

You should take the resident credit (Form MO-CR) if:

- a. you are a full-year Missouri resident; and
- **b.** you paid income tax to other state(s) or political subdivisions;
- **c.** you earned income from an S-Corporation in a non-tax jurisdiction; and
- d. you were a member of a pass-through entity who voluntarily elected to participate in a program substantially similar to the Missouri SALT Parity Act and paid tax in another state.

LINE 32 - NONRESIDENT(S)

You should determine your Missouri income percentage (Form MO-NRI) if:

- a. you are a nonresident; and
- **b.** you had income from other state(s) or political subdivisions.

The amount on Line 32 should be 100 percent unless you use Form MO-NRI and determine a lesser percentage. If you do not enter a percentage on Line 32, your tax will be based on all of your income, regardless of where it was earned.

LINE 31 AND 32 - PART-YEAR RESIDENT(S)

You may take either the resident credit or the Missouri income percentage. Complete both Forms MO-CR and MO-NRI and use the one that is to your advantage. All income earned while living in Missouri is taxable to Missouri. **Attach a copy of your other state or political subdivision's return.**

LINE 34 - TAX ON LUMP SUM DISTRIBUTIONS AND RECAPTURE TAX ON MISSOURI LOW INCOME HOUSING CREDITS

Lump Sum Distributions

A taxpayer who receives a lump sum distribution may be required to file a Lump Sum Distribution (Federal Form 4972). Because this income is not included in your Missouri adjusted gross income, a separate calculation must be made to compute the Missouri tax on this distribution.

You are subject to the tax if your state of legal residence was Missouri at the time you received the lump sum distribution. The amount of tax is 10 percent of your federal tax liability on the distribution received in 2023. You must compute this tax by multiplying the amount shown as tax on Federal Form 4972 by 10 percent.

For example, if your Federal Form 1040, Line 16 includes \$1,000 tax as a result of Federal Form 4972, the amount of tax on **Form MO-1040** would be \$100. Select the Lump Sum Distribution box on Line 34. **Attach a copy of Federal Form 4972.**

Recapture Tax

If you are required to recapture a portion of any federal low income housing credits taken on a low income housing project, you are also required to recapture a portion of any state credits taken. The state recapture amount is the proportion of the state credit that equals the proportion the federal recapture amount bears to the original federal low income housing credit amount. Attach a copy of your federal return (pages 1 and 2) and Federal Form 8611.

FIGURE YOUR PAYMENTS AND CREDITS

LINE 37 - MISSOURI WITHHOLDING

Include only Missouri withholding as shown on your Form(s) W-2, 1099, or 1099-R. Do not include withholding for federal taxes, local taxes, city earnings taxes, other state's withholding, or payments submitted with a Statement of Income Tax Payments for Nonresident Individual Partners or S Corporation Shareholders (Form MO-2NR) or a Statement of Income Tax Payments for Nonresident Entertainers (Form MO-2ENT). Attach a copy of all Form(s) W-2 and 1099. See Diagram 1, Form W-2, on page 26.

LINE 38 - ESTIMATED PAYMENTS

Include any estimated tax payments made on your 2023 return and any overpayment applied from your 2022 Missouri return.

LINE 39 - NONRESIDENT PARTNER OR S CORPORATION SHAREHOLDER TAX WITHHELD

Include the payments from your distributive share by the partnership or S corporation, if you are a nonresident partner or S corporation shareholder as shown on Form(s) MO-2NR and the Nonresident Partnership Form (Form MO-NRP). **Attach Form(s) MO-2NR and MO-NRP**.

LINE 40 - NONRESIDENT ENTERTAINER TAX WITHHOLDING

Include your share of the payments from gross earnings as a nonresident entertainer, as shown on Form(s) MO-2ENT, Line 7. Attach a schedule showing the date(s) and place(s) of the performance(s), the nonresident entertainer entity's name, and how your share of the amount paid was calculated. **Attach Form(s) MO-2ENT.**

LINE 41 - EXTENSION OF TIME TO FILE

If you filed for an extension of time to file, enter on Line 41 the amount you paid to the Department of Revenue with **Form MO-60**.

LINE 42 - MISCELLANEOUS TAX CREDITS

You may be eligible for certain tax credits. The total amount of tax credit is computed by completing Form MO-TC. Enter the total tax credit amount from Form MO-TC, Line 13 on Form MO-1040, Line 42. Attach Form MO-TC, along with any applicable schedules, certificates, and federal form(s). You can find a list of available credits and the agency to contact for information, forms, and approval to claim each credit on the Form MO-TC, located on page 44 and 45.

LINE 43 - PROPERTY TAX CREDIT

Complete the Property Tax Credit Schedule (<u>Form MO-PTS</u>) to determine the amount of your property tax credit. See information to complete Form MO-PTS on pages 18-20.

LINE 44 - MISSOURI WORKING FAMILY TAX CREDIT

The Missouri Working Family Tax Credit (WFTC) is a credit for 10 percent of what your federal earned income credit (EIC) would be under the EIC law as of January 1, 2021. You may qualify if you:

- were allowed a federal earned income credit on your Federal Return for the same tax year;
- claim a filing status of single, head of household, qualifying widow(er), or married filing combined;
- have a tax liability after the application of all other credits.

To calculate the tax credit amount, complete Form MO-WFTC on page 38 and attach to Form MO-1040, along with a copy of your Federal Return. If Form MO-WFTC and your Federal Return are not attached, the credit will be disallowed.

LINE 46 - AMENDED RETURN ONLY: PAYMENT ON ORIGINAL RETURN

Enter any payment(s) applied to your original filed return, including any penalties and interest.

LINE 47 - AMENDED RETURN ONLY: OVERPAYMENT ON ORIGINAL RETURN

Enter the overpayment claimed or adjusted on your original return including interest.

Indicate the Reason for Amending Your Return

Select the box relating to why you are filing an amended return.

• Select **Box A** (federal audit) if you have knowledge or have received a notice that your federal return you previously filed was incorrect, or if the Internal Revenue Service (IRS) adjusted your original return. You must attach a copy of your amended federal return or a

copy of your revenue agent's report. Enter the month, day, and year your audit was finalized.

- Select **Box B** if you have a Net Operating Loss (NOL) carryback on your amended return. Indicate the year your loss occurred.
- Select **Box C** if you have an investment tax credit carryback on your amended return. Indicate the year your credit occurred.
- Select **Box D** if you are filing an amended Missouri return as a result of filing an amended federal return or a Missouri correction. Enter the month, day, and year you filed your amended federal return.

FIGURE YOUR REFUND **OR AMOUNT DUE**

LINE 49 - OVERPAYMENT

If Line 45 is larger than Line 36, or on an amended return, Line 48 is larger than Line 36, enter the difference (overpayment) on Line 49. All or a portion of an overpayment can be refunded to you.

LINE 50 - APPLY OVERPAYMENT TO **NEXT YEAR'S TAXES**

You may apply any portion of your refund to next year's taxes.

LINE 51 - TRUST FUNDS

You may donate part or all of your overpaid amount or contribute additional payments to any of the trust funds listed on Form MO-1040 or any two additional trust funds.

Children's Trust Fund - Children's Trust Fund, Missouri's Foundation for Child Abuse Prevention, is a non-profit organization dedicated to the vision of children free to grow and reach their full potential in a nurturing and healthy environment free from child abuse and neglect. For more information please contact the Children's Trust Fund ctf4kids.org or call 888-826-5437. (Minimum contribution: \$2, or \$4 if married filing combined.)

Veterans Trust Fund - The Missouri Veterans Commission's Veterans Trust Fund is a means by which individuals and corporations may donate money to expand and improve services to veterans in Missouri. Contributions may be made at any time directly to: Veterans Trust Fund c/o The Missouri Veterans Commission, P.O. Drawer 147, Jefferson City, MO 65102-0147 or call (573) 751-3779. (Minimum contribution: \$2, or \$4 if married filing combined.)

Elderly Home Delivered Meals Trust Fund - The Elderly Home Delivered Meals Trust Fund supports the home delivered meals program for Missouri's home-bound senior citizens, helping them to continue to live independently in their homes. The need for home delivered meals increases yearly as persons are living longer and may need assistance. Please visit health.mo.gov/seniors/aaa/index.php for more information. (Minimum contribution \$2, or \$4 if married filing combined.)

Missouri National Guard Trust Fund - The Missouri National Guard Trust Fund expands the capability to provide and coordinate Military Funeral Honors Ceremonies for veterans of Missouri and veterans buried in Missouri who have served their country in an honorable manner. Contributions may be made at any time directly to Missouri National Guard Trust Fund, ATTN: JFMO-J1/SSH, 2302 Militia Drive, Jefferson City, MO 65101-1203 or call (573) 638-9663. (Minimum contribution: \$2, or \$4 if married filing combined.)

Workers' Memorial Fund - This fund has been established to create a permanent memorial for all workers who suffered a job related death or injuries that resulted in a permanent disability while on the job in Missouri. Requests for information and contributions may be made at any time to:

Workers' Memorial Fund, Attn: Director's Office, 412 E Dunklin St., Jefferson City, MO 65101. (Minimum contribution: \$1, or \$2 if married filing combined.)

Childhood Lead Testing Fund - Activities supported by this fund ensure that Missouri children at risk for lead poisoning are tested and receive appropriate follow-up activities to protect their health and well being from the harmful effects of lead. For more information please contact the Missouri State Public Health Laboratory at (573) 751-3334, or e-mail labweb1@ health.mo.gov. (Minimum contribution: \$1, or \$2 if married filing combined.)

Missouri Military Family Relief Fund - For more information, please contact: Missouri Military Family Relief Fund, 2302 Militia Drive, ATTN: JFMO-J1/SS, Jefferson City, MO 65201-1203. (Minimum contribution: \$1, or \$2 if married filing combined.)



General Revenue Fund - Requests for information and contributions may be made at any time directly to General Revenue Fund, ATTN: Department of Revenue, P.O. Box 3022, Jefferson City, MO 65105-3022. (Minimum contribution: \$1, or \$2 if married filing combined.)



Organ Donor Program Fund - Contributions support organ and tissue donation education and registry operation. For more information, please contact: Missouri Department of Health and Senior Services, Organ and Tissue Donor Program, P.O. Box 570, Jefferson City, MO 65102-0570, or call 888-497-4564. (Minimum contribution: \$2, or \$4 if married filing combined.)

Kansas City Regional Law Enforcement Memorial Foundation Fund - The Regional Law Enforcement Memorial Garden honors and celebrates the men and women who have laid down their lives in the line of duty. Donations can be made directly to Kansas City Regional Law Enforcement Memorial Foundation Fund at 527 W 39th Street Kansas City, MO 64111. (Minimum contribution: \$1, or \$2 if married filing combined.)

Soldiers Memorial Military Museum in St. Louis Fund -Supports Soldiers Memorial Military Museum in honoring military service members, veterans, and their families, and sharing St. Louis's involvement in the nation's military history from the American Revolution through today. Donations can be made directly to Soldiers Memorial Military Museum Fund at P.O. Box 775460 1315 Chestnut St., St. Louis, MO, 63103. (Minimum contribution: \$1, or \$2 if married filing combined.)

Missouri Medal of Honor Fund - Supports the cost of maintenance and repair and to help pay renewal fees for memorial bridges or memorial signs provided by the Department of Transportation. Donations can be made directly to Medal of Honor Fund at 105 W Capitol Ave., Jefferson City, MO, 65102. (Minimum contribution: \$1, or \$2 if married filing combined.)

Additional Funds

If you choose to give to additional funds, enter the two-digit additional fund code in the spaces provided on Line 50. If you want to give to more than two additional funds, please submit a contribution directly to the fund. For additional information visit dor.mo.gov/taxation/individual/trust-funds.html. Donations received from the following funds are designated specifically for Missouri residents.

American Cancer Society Heartland Division, Inc., Fund (01) - For more information anytime, call toll free 1-800-ACS-2345 or visit cancer.org. Donations can be sent directly to the American Cancer Society at 1100 Pennsylvania Avenue, Kansas City, MO 64105. (Minimum irrevocable contribution: \$1, not to exceed \$200.)

American Diabetes Association Gateway Area Fund (02) - Requests for information may be made by calling (314) 822-5490 or contacting Gateway Area Diabetes Association Fund, 15455 Conway Road, Suite 360, Chesterfield, MO 63017. (Minimum irrevocable 11 contribution: \$1, not to exceed \$200.)



American Heart Association Fund (03) - For more information, please contact: American Heart Association, 460 N. Lindbergh Blvd., St. Louis, MO 63141-7808, or call (314) 692-5600. (Minimum irrevocable contribution: \$1, not to exceed \$200.)

ALS Lou Gehrig's Disease Fund (05) - Call 1-888-873-8539 for patient services in Eastern Missouri and 1-800-878-2062 for patient services in Western Missouri. (Minimum irrevocable contribution: \$1, not to exceed \$200.)

ARTHRITIS Arthritis Foundation Fund (09) - Call (314) 991-9333 or visit arthritis.org. Contributions can be made at any time directly to the Arthritis Foundation, 9433 Olive Blvd., Suite 100, St. Louis, MO 63132. (Minimum irrevocable contribution: \$1, not to exceed \$200.)

Foster Care and Adoptive Parents Recruitment and Retention Fund (14) - For more information please contact: Missouri Children's Division, P.O. Box 88, Jefferson City, MO 65103-0088 or call (573) 522-8024. (Minimum contribution: \$1, or \$2 if married filing combined.)

March of Dimes Fund (08) - Send requests for information and contributions directly to the March of Dimes Fund, 11829 Dorsett Road, Maryland Heights, MO 63043. (Minimum irrevocable contribution: \$1, not to exceed \$200.)

Muscular Dystrophy Association Fund (07) -Requests for information and contributions may be made at any time directly to: Muscular Dystrophy Association, 222 South Riverside Plaza, Suite 1500, Chicago, IL 60606; (312) 260-5900. (Minimum irrevocable contribution: \$1, not to exceed \$200.)

National Multiple Sclerosis Society Fund (10) - Visit nationalmssociety.org, call 1-800-FIGHTMS, or contact National Multiple Sclerosis Society Fund, 12125 Woodcrest Executive Drive, Suite 320, St. Louis, MO 63141 (Minimum irrevocable contribution: \$1, not to exceed \$200.)

Pediatric Cancer Research Trust Fund (18) -**Cure**Search CureSearch for Children's Cancer raises funds Children's Cancer to support children's cancer research. For more information, visit curesearch.org or call (800) 458-6223. (Minimum contribution: \$1, or \$2 if married filing combined.)

Funds Codes	;
American Cancer Society Heartland Division, Inc. Fund 01	
American Diabetes Association Gateway Area Fund 02 American Heart Association Fund	
Amyotrophic Lateral Sclerosis	
(ALS - Lou Gehrig's Disease) Fund	
Arthritis Foundation Fund	
Foster Care and Adoptive Parents	
Recruitment and Retention Fund14	
March of Dimes Fund	
Muscular Dystrophy Association Fund	
National Multiple Sclerosis Society Fund	
Pediatric Cancer Research Trust Fund	

LINE 52 - MISSOURI 529 EDUCATION **PLAN DEPOSIT**

You can deposit all or a portion of your refund into a Missouri 529 Education Plan (MOST) account. To make this choice, there must be an open account and the total deposit must be a minimum of \$25. Please complete and attach Missouri's 529 Education Plan Direct Deposit Form (Form 5632).

LINE 53 - REFUND

Subtract Lines 50, 51 and 52 from Line 49 and enter on Line 53. If your refund is \$100,000 or more, please file your return electronically to receive your refund by direct deposit to your bank account. For security purposes, all refunds over this amount must be electronically deposited. If you do not file electronically with direct deposit, please provide an Agreement to Receive Refund by ACH Transfer (Form 5378) to prevent delay of your refund.

Note: If you have any other liability due the state of Missouri, such as child support payments, or a debt with the Internal Revenue Service, your income tax refund may be applied to that liability in accordance with Section 143.781, RSMo. Your property tax credit may be applied to any property tax credit or individual income tax liability pursuant to **Section 143.782, RSMo.** You will be notified if your refund is offset against any debt(s).

LINE 55 - UNDERPAYMENT OF **ESTIMATED TAX PENALTY**

If the total payments and credits amount on Line 45 minus Line 41 or Line 48 minus Line 41 is less than 90 percent (66-2/3 percent for farmers) of the amount on Line 36, or if your estimated tax payments were not paid timely, you may owe a penalty. Complete the Underpayment of Estimated Tax by Individuals (Form MO-2210), see pages 46-49. If you owe a penalty, enter the penalty amount on

If you have an overpayment on Line 49, the Department of Revenue will reduce your overpayment by the amount of the penalty.

LINE 56 - AMOUNT DUE

Payments must be postmarked by April 15, 2024, to avoid interest and late payment charges. The Department of Revenue offers several payment options.

- Check or money order: Attach a check or money order (U.S. funds only), payable to Missouri Department of Revenue. By submitting payment by check, you authorize the Department of Revenue to process the check electronically upon receipt.
- Do not postdate. The Department of Revenue may electronically resubmit checks returned for insufficient or uncollected funds.
 - If you mail your payment after your return is filed, attach your payment to the Form MO-1040V found on page 50.
- Electronic Bank Draft (E-Check): By entering your bank routing number and checking account number, you can pay online at dor.mo.gov or by calling (888) 929-0513. There will be a convenience fee of \$0.50 to use this service.
- Credit Card: The Department accepts MasterCard, Discover, Visa, and American Express. To pay online, visit our website or call (888) 929-0513. The convenience fee is 2% of the total amount due, plus \$0.25 per card transaction, on all amounts and will be charged to your account for processing credit card

Note: The convenience fees for credit card transactions are paid to the third party vendor, **not** to the Missouri Department of Revenue. By accessing this payment system, the user will be leaving Missouri's website and connecting to the website of the third party vendor, which is a secure and confidential website.

SIGN RETURN

You must sign Form MO-1040. Both spouses must sign a combined return. If you use a paid preparer, the preparer must also sign the return. If you wish to authorize the Director of Revenue to release information regarding your tax account to your preparer or any member of your preparer's firm, indicate by selecting the "yes" box below the signature line.

Each income tax return or claim for a refund prepared by a paid tax return preparer shall be signed by the paid tax preparer and shall state the tax preparer's Internal Revenue Service preparer tax identification number. Each failure by the paid tax return preparer to sign any income tax return or claim for refund, or failure of the tax return preparer to provide a preparer tax identification number, shall result in a penalty of \$50 owed by the paid tax preparer for **each** separate failure. The total amount of penalties that may be assessed on any preparer with respect to returns or claims for refunds filed during a calendar year shall not exceed \$25,000.

INFORMATION TO COMPLETE FORM MO-A, PART 1

Missouri Modifications to Federal Adjusted Gross Income

Form MO-A, Part 1, computes Missouri modifications to federal adjusted gross income. Modifications on Lines 1 through 6 include income that is exempt from federal tax, but taxable for state tax purposes. Modifications on Lines 8 through 17 exclude income that is exempt from state tax, but taxable for federal tax purposes. If after reviewing the instructions for Part 1, you have no modifications, enter on Form MO-1040, Lines 3 and 5, the same amount(s) entered on Form MO-1040, Line 1.

LINE 1 - INTEREST ON STATE AND LOCAL OBLIGATIONS

If you received income from an obligation of a state or political subdivision **other than Missouri**, enter the amount of that income, reduced by the related expenses incurred (management fees, trustee fees, interest, etc.) if the expenses are more than \$500.

LINE 2 - PARTNERSHIP, FIDUCIARY, S CORPORATION. OTHER

Enter positive adjustments (additions) reported from partnerships, fiduciaries, S corporations, or other sources. The partnership, fiduciary, or S corporation must notify you of the amount of any such adjustment (addition) to which you are entitled. Select the boxes applicable on Line 2 and attach a copy of the notification received.

Net Operating Loss (NOL) - Carryback/Carryforward

To the extent your federal adjusted gross income includes an NOL carried forward or carried back to another year, enter the amount as a positive number. Please attach the calculation of your NOL carryback/carryforward, or your Federal Form 1045, Schedules A and B.

Amended returns only: If your federal adjusted gross income includes an NOL (other than a farming loss) carried back more than two years or carried forward more than twenty years, enter that NOL as a positive number.

Non-medical Withdrawal from Individual Medical Account (IMA)

Any monies you withdraw from your Individual Medical Account (IMA) for non-medical purposes are taxable to Missouri. The interest earned on such monies is also taxable to Missouri. The amount subject to tax is reported on a statement provided by the administrator of the IMA.

Business Interest

Previously Subtracted Business Interest Expenses: Enter the amount of business interest expense included in your federal adjusted gross income, to the extent the amount was subtracted from federal adjusted gross income on the Form MO-A in a previous year.

Non-qualified Withdrawal from Family Development Account

The amount of annual deposits previously subtracted must be added to your federal adjusted gross income if the withdrawal from the account was not for a qualified use.

LINE 3 - NON-QUALIFIED DISTRIBUTION FROM A QUALIFIED 529 PLAN

Any distribution made by the Missouri for Tuition Program (MOST), or any other qualified 529 plan, not used for qualified education expenses, must be added to federal adjusted gross income of the account owner. The amount of the distribution that must be added includes contributions previously exempt from state tax and earnings generated from the program (if the earnings are not already included in federal adjusted gross income). If the account owner is deceased, the beneficiary of the account must add the non-qualified taxable distribution to federal adjusted gross income on the Missouri income tax return.

LINE 4 - FOOD PANTRY CONTRIBUTIONS INCLUDED ON SCHEDULE A

If you are claiming the Food Pantry Tax Credit (Form MO-FPT) and you included your donations as an itemized deduction on your Federal Schedule A, enter the amount of your donations, as noted on Form MO-FPT.

LINE 5 - NONRESIDENT PROPERTY TAX

If you are a nonresident or part-year resident and you reported property taxes paid to another state or political subdivision on Line 5b and /or 5c of your Federal Schedule A, you must report an income modification on Line 5 of Form MO-A, unless that state or political subdivision allows a subtraction to income for Missouri property taxes. Visit <code>dor.mo.gov/faq/taxation/individual/non-resident.html</code> for a list of states that allow a subtraction for Missouri property taxes. If your state and local taxes from Federal Schedule A, Line 5d exceeds \$10,000 (or \$5,000 for married filing separate filers), use the following calculation to determine your income modification that must be added to federal adjusted gross income.

Nonresident Property Tax
Total State and Local Tax

\$5,000 or \$10,000 = Income Modification

LINE 6 - NONQUALIFIED DISTRIBUTION FROM A QUALIFIED ACHIEVING A BETTER LIFE EXPERIENCE PROGRAM (ABLE)

Any distribution made by the ABLE program administered by the Missouri Achieving a Better Life Experience board, not used for qualified disability expenses or not held for the minimum length of time established by the board must be added to the federal adjusted gross income of the account owner. The amount of the distribution that must be added includes contributions previously exempt from state tax and earnings generated from the program (if the earnings are not already included in federal adjusted gross income).

LINE 7 - TOTAL ADDITIONS

Add Lines 1 through 6. Enter the totals on Form MO-A, Part 1, Line 7 and on Form MO-1040, Line 2.

LINE 8 - INTEREST ON EXEMPT FEDERAL OBLIGATIONS

Interest from **direct obligations** of the U.S. Government, such as U.S. savings bonds, U.S. treasury bills, bonds, and notes is exempt from state taxation under the laws of the United States. **Attach a detailed list or all Federal Forms 1099.** Taxpayers who claim exclusion for interest from direct U.S. obligations must identify the specific securities owned, e.g., "U.S. savings bond". A general description such as "interest on U.S. obligation" or "U.S. Government securities"

is not acceptable. (See <u>Missouri Regulation 12 CSR 10-2.150</u> for the taxability of various U.S. Government related obligations.) **Failure to identify the specific security will result in the disallowance of the deduction.**

A federally taxed distribution received from a mutual fund investing exclusively in direct U.S. Government obligations is exempt. If the mutual fund invests in both exempt (direct) and non-exempt (indirect) federal obligations, the deduction allowed will be the distribution received from the mutual fund attributable to the interest on the direct U.S. Government obligations, as determined by the mutual fund. Attach a copy of the year-end statement received from the mutual fund showing either the amount of money received or the percentage of funds received from direct U.S. Government obligations, or a summary statement received from the mutual fund which clearly identifies the exempt and non-exempt portions of the U.S. Government obligation interest. The statement does not need to list each obligation separately. Failure to attach the requested document will result in the disallowance of the deduction.

Reduce the amount claimed by related expenses, if expenses were over \$500. To arrive at the amount of related expenses, you may use actual expenses or a reasonable estimate. In general, you should use the same or similar method used to compute related expenses for federal income tax purposes, provided that the method reasonably reflects related expenses for Missouri-exempt income.

If you fail to compute reasonable related expenses, the Department of Revenue will make an adjustment based on the best information available. If sufficient information is not available or if your records do not provide sufficient information, the department will use the following formula to compute related expenses:

Exempt Income
Total Income

x Expense Items

Reduction to Exempt Income

The principal expense item in this formula is interest expense; however, the department may include other expense items because of their direct relationship to the production of exempt income. You may propose an alternative method provided that it properly reflects the amount of related expenses.

LINE 9 - STATE INCOME TAX REFUND

Enter the amount of any state income tax refund included in your federal adjusted gross income on <u>Form MO-1040</u>, Line 1 (from Federal Form 1040 or Federal Form 1040-SR, Schedule 1, Part 1, Line 1). Attach a copy of Federal Form 1040 or 1040-SR (pages 1 and 2) and applicable schedules.

LINE 10 - MILITARY RETIREMENT BENEFITS

A military pension is a pension received for your service in a branch of the armed services of the United States, including the Missouri Army Reserve and Missouri National Guard. On Line 10, enter your total military retirement benefits reported on Federal Form 1040 or Federal Form 1040-SR, Line 5b.

LINE 11 - PARTNERSHIP, FIDUCIARY, S CORPORATION, RAILROAD RETIREMENT BENEFITS, OTHER

Enter subtractions, reported from partnerships, fiduciaries, and S corporations. The partnership, fiduciary, and S corporation must notify you of the amount of any such subtraction to which you are entitled. Enter amount on Line 11, select the boxes applicable on Line 11 and attach a copy of the notification received. **Failure to attach a copy of the notification furnished to you will result in the disallowance of the subtraction.**

Railroad Retirement Benefits Administered by the Railroad Retirement Board, such as all Tier I and Tier II benefits and any railroad retirement sick pay, disability, and unemployment benefits, included in federal adjusted gross income (Form MO-1040, Line 1), are exempt from state taxation.

Military Income of Nonresident Military Personnel. Enter the amount of any military income received by nonresident military personnel stationed in Missouri. Nonresident active duty military service-members who are required to file a Missouri return may subtract the military income received from their federal adjusted gross income. Nonresident service-members' spouses who are in Missouri due to as their state of residence may subtract their income from their federal adjusted gross income. Attach a copy of the Form(s) W-2 reporting your military income.

Combat Pay Included in Federal Adjusted Gross Income Earned by Military Personnel with a Missouri Home of Record. The IRS allows enlisted members, warrant officers and commissioned warrant officers to exclude their military pay received while serving in a combat zone, or while hospitalized as a result of injuries incurred while serving in a combat zone. The exclusion of combat pay received by a commissioned officer, other than a commissioned warrant officer, is limited to the highest rate of enlisted pay Subtract all military income received while serving in a combat zone, which is included in federal adjusted gross income (FAGI) and is not otherwise excluded. In most cases combat pay is not included in Box 1, Wages, of Form W-2 and therefore is not included in FAGI. However if Box 1 includes combat pay, the portion consisting of combat pay may be taken as a subtraction for Missouri purposes.

Example 1: A resident of Missouri, is an enlisted member of the military. He enters a combat zone in July and is there through December. He earns \$12,000 January through June, and earns \$20,000 July through December. Box 1 of his Form W-2 should only indicate the \$12,000 he received prior to entering the combat zone. He is not entitled to a subtraction, as his combat pay is not included in his FAGI.

Example 2: A resident of Missouri, is a high ranking commissioned officer. He enters a combat zone in July and is there through December. He earns \$50,000 January through June, and earns \$70,000 July through December. The IRS limits his Form W-2 to indicate \$80,000. He is entitled to a subtraction of \$30,000, which represents the portion of Box 1 of Form W-2 attributable to combat pay that is included in his FAGI.

Build America Bonds and Recovery Zone Bonds Interest. Enter any interest received from Build America or Recovery Zone Bonds that is included in your federal adjusted gross income. **Attach a copy of your Interest Income (Form 1099-INT) or any other applicable documentation.**

Missouri Public-Private Transportation Act. Enter any income received in connection with the Missouri Public Private Transportation Act, that is included in your federal adjusted gross income.

Net Operating Loss (NOL). Any amount of Net Operating Loss deduction taken against federal taxable income but disallowed for Missouri income tax purposes after June 18, 2002, may be carried forward and taken against any income on the Missouri income tax return for a period of up to 20 years from the year of the initial loss. **Attach a calculation of your Net Operating Loss carryback/carryforward or a copy of your Federal Form 1045, Schedules A and B.**

Contributions into a Missouri Individual Medical Account (IMA).

Contributions that were made by your employer into an Individual Medical Account (IMA) and used to pay your health care expenses are exempt from Missouri income tax. The interest income earned on the IMA account is also exempt from Missouri income tax. The IMA contribution is identified in Box 14 of your Form W-2, Wage and Tax Statement. Reduce the amount of contributions by the amount of medical and dental expenses deducted on Federal Form 1040 or 1040-SR, and included in Missouri itemized deductions.

Accumulation Distribution. If during the taxable year, you received a distribution as beneficiary of a trust that was made from accumulated earnings of prior years and you filed Tax on Accumulation Distribution of Trusts (Federal Form 4970), the amount of the distribution may be excluded from Missouri income to the extent that it was reported in your

14 federal adjusted gross income.

Capital Gain Exclusion on Sale of Low Income Housing. If during the taxable year, you sold a federally subsidized (HUD) low income housing project to a nonprofit or governmental organization, and at least 40 percent of the units are occupied by persons or families having incomes of 60 percent or less of the median income, you may exclude 25 percent of the capital gain from Missouri tax. However, the buyer of the property must agree to preserve or increase the low income occupancy of the project. To use this exclusion, enter 25 percent of the capital gain reported on your Federal Form 1040 or 1040-SR. Attach a copy of your Federal Form 1040 or 1040-SR (pages 1 and 2) and Sales of Business Property (Federal Form 4797).

Family Development Account. A family development account holder may subtract the amount of annual deposits made to the account (not to exceed \$2,000). Approved withdrawals from the family development account are also exempt from state tax. Interest earned by a family development account is exempt from state taxation and may be subtracted from an account holder's federal adjusted gross income. Any money withdrawn for an unapproved use is subject to tax. Attach proper certification and a copy of your Form 1099.

Federally Taxable - Missouri Exempt Obligations. Income from any bond issued by the Missouri Higher Education Loan Authority (MOHELA), including interest or proceeds resulting from the sale of the bond, is exempt from Missouri tax. Enter the amount of such income included in federal adjusted gross income on Line 10.

Condemnation of Property. If you included in your federal adjusted gross income any gain arising from compulsory or involuntary conversion of property as a result of condemnation or the imminence thereof, you may exclude that gain from Missouri tax. **Attach a copy of your Federal Form 1040 or 1040-SR, Schedule D, and Form 4797.**

Employee Stock Ownership Plan (ESOP) Capital Gain Deduction. Enter 50 percent of the net capital gain from the sale or exchange of employer securities of a Missouri corporation to a qualified Missouri employee stock ownership plan if, upon completion of the transaction, the qualified Missouri employee stock ownership plan owns at least 30 percent of all outstanding employer securities issued by the Missouri corporation. Attach Form(s) 1099 and Beneficiary's Share of Income, Deductions, Credits, etc. (Schedule K-1).

Disallowed Business Income Expenses. If your deduction for business interest expenses were limited under Subsection 163(j) of the Internal Revenue Code, enter the disallowed amount. **Attach a copy of your Federal Form 8990.**

Marijuana Business Deduction. Enter the amount that is eligible to be claimed as a federal income tax deduction but is disallowed by section 280E of the Internal Revenue Code. This deduction is exclusively limited to taxpayers authorized to do business under Article XIV of Missouri's Constitution.

Calculating this deduction, you must provide a financial statement/federal schedule(s) for business profit or loss that the federal government was unable to allow as a deduction for marijuana business, as marijuana is a controlled substance under federal law.

You must submit the financial statement, schedule(s), your medical license number (MED), if any, and all federal schedule(s) with your Missouri Form MO-1040 to claim the deduction.

Federal Broadband Grant Income Tax Subtraction. Ilf you received federal grant money for the purpose of providing or expanding broadband internet to areas of the state that are deemed to be lacking such access, you may qualify for this subtraction. The federal grant money must have been included in your federal adjusted gross income and received on or after August 28, 2023. Attach the Form 1099-G issued to you validating the federal grant money received, a copy of federal Form 1040 and applicable schedule(s). The amount reported cannot exceed your federal adjusted gross income.

FORM SSA-1099 - SOCIAL SECURITY BENEFIT STATEMENT

• PART OF YOUR SOCIAL SECURITY BENEFITS SHOWN IN BOX 5 MAY BE TAXABLE INCOME. • SEE THE REVERSE SIDE FOR MORE INFORMATION.					
Box 1. Name	Box 1. Name		Box 2. B	eneficiary's Social Security Number	
BETTY TAXPAYER	BETTY TAXPAYER		000-00-0000		
Box 3. Benefits Paid in 2023	Box 4. Benefits Repaid to SSA		in 2023	Box 5. Net Benefits Repaid for 2023 (Box 3 minus box 4)	
*\$8,400.00	NONE			\$8,400.00	
DESCRIPTION OF A	DESCRIPTION OF AMOUNT IN BOX 3		DESCRIPTION OF AMOUNT IN BOX 4		
Paid by check or direct deposit Medicare premiums deducted from y Total Additions Benefits for 2023	our benefit \$8	7,800.00 \$600.00 8,400.00 88,400.00		NONE	
			Box 6. V	oluntary Federal Income Tax Withheld	
*Includes: \$12.00 Paid in 2023 f	or 2022		5500 TAXT	ddress Y TAXPAYER TAXES LANE TOWN, MO 55555-5555 Haim Number (the this number 8 you need to contact SSA.) 0-0000	

Form SSA-1099-SM (12-2023)

DO NOT RETURN THIS FORM TO SSA OR IRS

0603554

LINE 12 - EXEMPT CONTRIBUTIONS MADE TO A QUALIFIED 529 PLAN

The state of Missouri allows a subtraction from federal adjusted gross income for the amount of annual contributions made to the Missouri Tuition Program (MOST), or any other qualified 529 plan.

The maximum annual exempt contribution is \$8,000 for single individuals or \$16,000 for married couples filing a combined return. If you contributed to MOST, or any other qualified 529 plan and are claiming the subtraction on your Missouri income tax return, please attach one of the following with your return:

- Statement from program manager showing contribution in the name of the individual claiming the subtraction,
- Bank statements reporting/verifying the contribution date and contribution amount,
- Copies of canceled checks,
- Other supporting documentation verifying the name of the individual who contributed to the MOST 529 account, contribution dates, and contribution amounts.

The documentation verifying contributions must be in the name of the individual claiming the subtraction.

LINE 13 - QUALIFIED HEALTH INSURANCE PREMIUMS

Enter the amount you paid for health insurance premiums, not to exceed your federal taxable income. Do not include any pre-tax premiums paid, any premiums excluded from federal taxable income, or any long term care insurance premiums. Use the worksheet on page 40 to determine your allowable subtraction.

LINE 14 - DEPRECIATION ADJUSTMENT

If you purchased an asset between July 1, 2002 and June 30, 2003, and you elected to use the 30 percent depreciation on your federal return, you may be able to subtract a portion of the depreciation.

Enter the additional depreciation created by the Job Creation and Worker Assistance Act previously added back in prior years to the extent allowable by **Section 143.121, RSMo.** This amount is computed by figuring the allowable depreciation prior to the Job Creation and Worker Assistance Act minus the depreciation taken on your federal return. Please submit your asset detail worksheet for validation of this subtraction.

If you have previously taken an addition modification for a qualifying property, but have sold or disposed of the property during the taxable year, select the box on Line 14 and take a subtraction for the amount not previously recovered. Visit document-not-previously-note recovered. Visit document-not-previously-note recovered. Visit document-not-previously-note recovered. Visit document-note recovered.

LINE 15 - EXEMPT CONTRIBUTION MADE TO A QUALIFIED ACHIEVING A BETTER LIFE EXPERIENCE PROGRAM (ABLE)

The State of Missouri allows a subtraction from federal adjusted gross income for the amount of annual contributions made to the Achieving a Better Life Experience Program (ABLE). This plan is administered by the Missouri Achieving a Better Life Experience Board. The maximum annual exempt contribution is \$8,000 for single individuals or \$16,000 for married couples filing a combined return. If you contributed to ABLE and are claiming the subtraction on your Missouri income tax return, please attach one of the following with your return:

- Statement from program manager showing contribution in the name of the individual claiming the subtraction,
- Bank statements reporting/verifying the contribution date and contribution amount,
- Copies of canceled checks, Federal From 5498-QA, or
- Other supporting documentation verifying the name of the individual who contributed to the MOST 529 account, contribution dates, and contribution amounts.

The documentation verifying contributions must be in the name of the individual claiming the subtraction.

LINE 16 - AGRICULTURE DISASTER RELIEF

Enter the amount of payment received from a program that provides compensation to agricultural producers that have suffered a loss as a result of a disaster or emergency. This amount must be included in your Federal Adjusted Gross Income. Attach a copy of the Form 1099, as well as a Federal Schedule F and Federal Schedule K-1 if applicable, indicating the payment amount.

LINE 17 - BUSINESS INCOME DEDUCTION

The State of Missouri allows a subtraction from federal adjusted gross income in the amount of 20 percent for Missouri-source business income, including total combined profit by farmers. With respect to amounts subtracted on this line, in no event may a taxpayer subtract or deduct the same amount more than once in calculating Missouri taxable income. Complete the worksheet below only if you have Missouri source income and are claiming a Business Income Deduction. Please provide the Federal Form 1040 or Federal Form 1040-SR and all applicable schedule(s) for verification.

Worksheet for Missouri Source Business Deduction						
	Yourself	Spouse				
1. Missouri-source net profit from Form 1040, Schedule(s) C, Part 2, Line 31.	1Y	2S				
2. Missouri-source net profit or loss from Form 1040 Schedule E, Part 2, Line 32 that is included in federal adjusted						
gross income.	2Y	2S				
3. Combined profit from 1040 Schedule F, and combined profit from Form 4835.	3Y	3S				
 Agricultural disaster relief payments included in federal adjusted gross income. 	4Y	4S				
	41	45				
5. Business income (Sum of Lines 1 through 3, minus the amount on Line 4).	5Y	5S				
6. Business income deduction. Multiply Line 5 by 20%. Enter on Form MO-A,						
Part 1, Line 17.	6Y	6S				
Enter the amount from Line 6 from the we	orksheet ab	ove on				

Form MO-A, Line 17.

LINE 18 - TOTAL SUBTRACTIONS

Add Lines 8 through 17. Enter the total on Form MO-A, Part 1, Line 18 and on Form MO-1040, Line 4.

Note: Do not include income earned in other states on Line 18. Complete Form MO-NRI or Form MO-CR. See Form MO-1040, Line 31 and Line 32.

PART 2 - MISSOURI ITEMIZED DEDUCTIONS

You cannot itemize your Missouri deductions if you took the standard deduction on your federal return. See page 8, Line 14. You must itemize your Missouri deductions if you were required to itemize on your federal return.

LINE 1 - FEDERAL ITEMIZED DEDUCTIONS

Include your total federal itemized deductions from Federal Form 1040 or Federal Form 1040-SR, Line 12, and any **approved** cultural contributions (literary, musical, scholastic, or artistic) to a tax exempt agency or institution that is operated on a not-for-profit basis. **Cash contributions do not qualify.**

LINES 2 AND 3 - SOCIAL SECURITY TAX

Include the amount of the social security tax withheld from your Form(s) W-2. **This amount cannot exceed \$9,933.** Enter the total on Line 2. Repeat for your spouse and enter the total on Line 3.

LINES 4 AND 5 - RAILROAD RETIREMENT TAX

Include the amount of railroad retirement tax withheld from your wages, Tier I and Tier II, during 2023. **This amount cannot exceed \$15,754** (Tier I maximum of \$9,933 and Tier II maximum of \$5,821). Enter the total on Line 4. Repeat for your spouse and enter the total on Line 5. **If you have both social security and Tier I railroad retirement tax, the maximum deduction allowed is the amount withheld as shown on the Form(s) W-2 minus either the amount entered on Federal Form 1040 or Federal Form 1040-SR, Schedule 3, Part 2, Line 11, or, if only one employer, the amount refunded by the employer.**

LINE 6 - MEDICARE TAX

Include the total amount of Medicare tax for yourself and spouse (combined). If you are not subject to "additional Medicare tax" on your federal return, enter the amount from your Form W-2.

If you are subject to "additional Medicare tax" on your federal return, enter the amounts as calculated below. You must attach a copy of Additional Medicare Tax (Federal Form 8959).

- Wage income: Form(s) W-2, Box 6, plus Line 7 of Federal Form 8959, minus Line 22 of Federal Form 8959;
- Railroad retirement compensation: Railroad retirement Medicare tax withheld on Form(s) W-2, Box 14, plus Line 17 of Federal Form 8959, minus Line 23 of Federal Form 8959.

LINE 7 - SELF-EMPLOYMENT TAX

Include the amount from Federal Form 1040, Federal Form 1040-SR, or Federal Form 1040-NR:

- Federal Schedule 2, Part 2, Line 4
- Minus Federal Schedule 1, Part 2, Line 15
- Plus Federal Form 8959, Line 13

LINE 9 - STATE AND LOCAL INCOME TAXES

Include the amount of income taxes from Federal Form 1040 or 1040-SR, Schedule A, Line 5. The overall limit on state and local income taxes plus property taxes, is \$5,000 for married filing separately and \$10,000 for all other taxpayers (single, married filing

combined, head of household). If the sum of these deductions exceeds this limit, use the worksheet on MO-A, Part 2 to determine the state income tax portion of the state tax deduction.

LINE 10 - EARNINGS TAXES

If you entered an amount on Line 9 and you live or work in the Kansas City or St. Louis area, you may have included earnings taxes. Include on Line 10 the amount of earnings taxes withheld shown on Form(s) W-2. See page 26, Diagram 1, Box 19.

LINE 12 - TOTAL MISSOURI ITEMIZED DEDUCTIONS

If your total Missouri itemized deductions are less than your standard deduction (see page 8, Line 14), you should take the standard deduction on <u>Form MO-1040</u>, Line 14, unless you were required to itemize your federal deductions.

PART 3 - PENSION AND SOCIAL SECURITY/ SOCIAL SECURITY DISABILITY

If you are claiming a pension, social security, or social security disability, you must attach a copy of your federal return (pages 1 and 2), your Form(s) 1099-R, and SSA-1099. Failure to provide this information will result in your exemption being disallowed.

Public Pension Calculation

Public pensions are pensions received from any federal, state, or local government. If you have questions about whether your pension is a public or a private pension, contact your pension administrator.

LINE 1 - MISSOURI ADJUSTED GROSS INCOME

Include your Missouri adjusted gross income from Form MO-1040, Line 6.

LINE 2 - TAXABLE SOCIAL SECURITY BENEFITS

Include the taxable 2023 social security benefits for each spouse. This information can be found on Federal Form 1040 or Federal Form 1040-SR, Line 6b.

LINE 6 - TAXABLE PUBLIC PENSION

Include the taxable 2023 public pension(s) for each spouse. This information can be found on Federal Form 1040 or Federal Form 1040-SR, Line 5b.

Do not include any payments from private pensions, social security benefits or railroad retirement payments on this line. (Exception: If you are 100 percent disabled, you may consider railroad retirement and military retirement benefits as taxable public pension.)

Do not include military retirement benefits, this amount will be entered on MO-A, Part 1, Line 10.

LINE 8 - SOCIAL SECURITY OR SOCIAL SECURITY DISABILITY EXEMPTION

Include the amount from Lines 6Y and 6S from Part 3 of the MO-A, Section C (social security or social security disability calculation), unless you are a single individual with income greater than \$85,000 or a married couple with income greater than \$100,000 For single individuals with income greater than \$85,000 enter the amount from Line 8 of Section C. For married couples with income

greater than \$100,000, multiply Line 8 by the percentages on Line 3Y and 3S of the Worksheet for Lines 4 and 5 (see page 18), and enter those amounts here. If the social security or social security disability exemption, Section C, Line 8 is \$0, enter \$0 on Line 8 of the public pension calculation.

Private Pension Calculation

LINE 2 - TAXABLE SOCIAL SECURITY BENEFITS

Include the taxable 2023 social security benefits. This information can be found on Federal Form 1040 or Federal Form 1040-SR, Line 6b.

LINE 6 - TAXABLE PENSION

Include the taxable 2023 pension received from private sources for each spouse. This information can be found on Federal Form 1040 or Federal Form 1040-SR, Lines 4b and 5b. **Do not include any payments from public pensions, social security benefits, or railroad retirement payments on this line.**

Social Security or Social Security Disability Calculation

LINE 4 - TAXABLE SOCIAL SECURITY BENEFITS

To take the social security exemption, you must be age 62 or older. An individual that receives social security retirement benefits, partial benefits at age 62, full benefits at age 65 or older, or a disabled individual receiving Social Security Disability Income (SSDI), who reaches full retirement age during the taxable year and receives retirement benefits should include on Line 4, the amount of federal taxable benefits, which can be found on Federal Form 1040 or Federal Form 1040-SR, Line 6b.

Taxable social security benefits must be allocated by each spouse's share of the benefits received for the year. To determine each spouse's portion of the taxable social security on Line 4, complete Worksheet for Lines 4 and 5 on page 18.

LINE 5 - TAXABLE SOCIAL SECURITY DISABILITY BENEFITS

A disabled individual receiving Social Security Disability Income (SSDI) for the entire taxable year should enter on Line 5 the amount of **federal taxable benefits**, which can be found on Federal Form 1040 or Federal Form 1040-SR, Line 6b.

Taxable social security disability benefits must be allocated by each spouse's share of the benefits received for the year. To determine each spouse's portion of the taxable social security disability on Line 5, complete the Worksheet for Lines 4 and 5 on page 18.

Note: A taxpayer filing single, head of household, qualifying widow(er), or married filing separate may not enter amounts on both Line 4, Taxable Social Security Benefits, and Line 5, Taxable Social Security Disability Benefits. Report only Social Security Benefits on Line 4 and Social Security Disability Benefits on Line 5. However, if you are married filing a combined return, one spouse may enter an amount on Line 4 and the other spouse may enter an amount on Line 5.

Worksheet for Lines 4 and 5				
1. Total social security - Enter amount from Federal Form 1040 or Federal Form 1040-SR, Line 6a				
<u>Yourself</u> <u>Spouse</u>				
2. Enter each spouse's portion of the total social security				
4. Taxable social security - Enter amount from Federal Form 1040 or Federal Form 1040-SR, Line 6b 4)				
5. Multiply Line 4 by percentages on 3Y and 3S and enter amounts here and on Lines 4 or 5 of Part 3 of the MO-A,				
Section C 5Y 5S				

FORM MO-PTS

Information to Complete Form MO-PTS

If you qualify for the Property Tax Credit you must attach Form MO-PTS to your Form MO-1040 and mail to: Missouri Department of Revenue, P.O. Box 2800, Jefferson City, MO 65105-2800.

Email: lncometaxprocessing@dor.mo.gov (For submission of Individual Income Tax Returns and Property Tax Credit Claims)

Important: You must complete Form MO-1040, Line 1 through Line 42, before you complete Form MO-PTS.

- If your filing status on Form MO-1040 is head of household, you will select single filing status on the Form MO-PTS.
- If your filing status on Form MO-1040 is married filing combined, but you and your spouse lived at different addresses the entire year, you may file a separate Property Tax Credit Claim (Form MO-PTC). Do not include spouse name or social security number if you selected married filing separate. (Example: One spouse lives in a nursing home or residential care facility while the other spouse remains in the home the entire year.) If filing a separate Form MO-PTC, you cannot take the \$2,000 or \$4,000 deduction on Line 7 and you cannot calculate your Property Tax Credit on Form MO-PTS.

Qualifications

Select the applicable box to indicate under which qualification you are filing the Form MO-PTS. You must select a qualification box to be eligible for the credit. Select only one box. **Attach the appropriate documentation to verify your qualification.** (The required documentation is listed behind each qualification on Form MO-PTS.)

Helpful Hints

If you are married and lived together for any part of the year, and are eligible to file a joint federal income tax return, you must file married filing combined and include all household income.

LINE 2 - SOCIAL SECURITY BENEFITS

Enter the amount of nontaxable social security benefits received by you, your spouse and your minor children before any deductions and the amount of social security equivalent railroad retirement benefits. See below to determine nontaxable benefits:

- Federal Form 1040 or Federal Form 1040-SR, Line 6a minus Line 6b
- Form(s) SSA-1099 and Payments by the Railroad Retirement Board (Federal Form RRB-1099), total amount before

deductions (if you did not include an amount on Federal Form 1040 or Federal Form 1040-SR).

Lump sum distributions from Social Security Administration and other agencies must be claimed in the year in which they are received. Attach Form SSA-1099 or RRB-1099 (TIER I).

Helpful Hints

- Wait to file your return until you receive your Form SSA-1099 in January 2024. This form will list your benefits for the entire 2023 year. See the sample Form SSA-1099 on page 15.
- If you are receiving railroad retirement benefits, you should get two Forms RRB-1099. Form RRB-1099R shows annuities and pensions. Form RRB-1099 shows your social security equivalent railroad retirement benefits. Include the amount from Form RRB-1099 that states social security equivalent (usually Tier I benefits) on Line 2.

LINE 3 - EXEMPT INTEREST AND PENSION INCOME

Enter the amount of pensions, annuities, rental income, dividends, exempt unemployment compensation, or exempt interest income not included on <u>Form MO-PTS</u>, Line 1. (Do not include amount of excludable costs of pensions or annuities.) See the following to determine the amount of your pension or exempt interest:

- Form(s) 1099-R Total amount before deduction not included on <u>Form MO-1040</u>, Line 6 (Missouri adjusted gross income).
- Form 1099-INT Total amount not included on Form MO-1040, Line 6 (Missouri adjusted gross income). Include tax exempt interest from Form MO-A, Part 1, Line 8.

If grants or long-term care benefits are made payable to a nursing facility, do not include as income or rent.

LINE 4 - RAILROAD RETIREMENT BENEFITS

Enter railroad retirement benefits **before** any deductions for medical premiums or withholdings of any kind from Form MO-A, Part 1, Line 11. **Attach a copy of your Form RRB-1099-R.** (Do not include social security equivalent railroad retirement included on Line 2.)

LINE 5 - VETERAN BENEFITS

If a veteran is 100 percent disabled **not due to military service**, payments and benefits must be included on line 5. Veteran payments and benefits include education and training allowances, disability compensation, grants, and insurance proceeds.

If a veteran is 100 percent disabled **entirely as a result of military service**, do not include veteran payments and benefits as household income on Form MO-PTS.

If a veteran is less than 100 percent disabled, but is unable to engage in substantial gainful activity due to medical impairment(s) resulting entirely from military service, and such medical impairment(s) can be expected to result in death or has lasted or can be expected to last continuously for at least twelve months, do not include veteran payments and benefits as household income on Form MO-PTS.

A letter from the Veterans Administration detailing the amount of benefits or confirming the disability is 100 percent from military service must be attached.

Note: To request a copy of the letter, call the Veterans Benefit Administration at (800) 827-1000.

If you are a surviving spouse receiving social security and your spouse was 100 percent disabled as a result of military service, all veteran payments and benefits must be included.

LINE 6 - PUBLIC ASSISTANCE

Include the amount of public assistance, Supplemental Security Income (SSI), child support, and Temporary Assistance payments received by you and your **minor children**. Temporary Assistance payments include Temporary Assistance for Needy Families (TANF) payments. In Missouri, the program is referred to as Temporary Assistance (TA).

This includes any payments received from the government. Do not include the value of commodity foods, food stamps, or heating and cooling assistance. Attach a letter from the Social Security Administration that includes the total amount of assistance received and Form 1099 from Employment Security, if applicable.

Helpful Hints

- Supplemental Security Income (SSI) is paid by the Social Security Administration. You have to request an SSI form indicating total benefits received either through a My Social Security account at ssa.gov/myaccount/, by calling 1-800-772-1213, or contacting your local Social Security office. If you have minor children who receive SSI benefits, the children do not qualify for a credit. However, if you qualify for a credit, you must include the children's SSI benefits on Line 6.
- If you receive temporary assistance from the Children's Division (CD) or Family Support Division (FSD), you must include all cash benefits received for your entire household. The Department of Revenue verifies this information and failure to include total benefits may delay your refund.

LINE 7 - NONBUSINESS LOSS(ES)

Complete Line 7 only if nonbusiness losses reduced the amount reported on Form MO-PTS, Line 1. If Line 1 was reduced by nonbusiness losses, add back the amount of the loss on Line 7. A nonbusiness loss is a loss of income that did not result from a trade or business. (Losses from Federal Form 1040 or 1040-SR, Schedule F and Schedule C are considered business losses and should not be included here.)

LINE 9 - FILING DEDUCTION

If you are **single or married living separate**, enter \$0 on Line 9. If you are **married and filing combined**, see below to determine the amount to enter on Line 9.

- If you **RENTED** or **DID NOT OWN** your home for the entire year, enter \$2,000 on Line 9.
- If you **OWNED** and **OCCUPIED** your home for the entire year, enter \$4,000 on Line 9.

LINE 10 - NET HOUSEHOLD INCOME

Subtract Line 9 from Line 8 and enter amount on Line 10.

- If you RENTED or DID NOT OWN and occupy your home for the entire year, the amount you enter on Line 10 cannot exceed \$27,200. If the amount of your net household income on Line 10 is above \$27,200, you are not eligible for the credit. There is no need to complete and submit the form.
- If you OWNED and OCCUPIED your home for the entire
 year, the amount you enter on Line 10 cannot exceed
 \$30,000. If the amount of your net household income
 on Line 10 is above \$30,000, you are not eligible for the
 credit. There is no need to complete and submit the form.

Note: Your home or dwelling is the place in which you reside in Missouri, whether owned or rented, and the surrounding land, not to exceed five acres, as is reasonably necessary for use of the dwelling as a home. A home may be part of a larger unit such as a farm or building partly rented or used for business.

LINE 11 - OWN YOUR HOME

If you owned and occupied your home, include the amount of real estate tax you paid for 2023 only, or \$1,100, whichever is less. **Do not include special assessments (sewer lateral), penalties, service charges, and interest listed on your tax receipt.** You can only claim the taxes on your **primary** residence that you occupy. Secondary homes are not eligible for the credit.

Attach a copy of paid real estate tax receipt(s) from the county and city collector's offices.

If you submit more than one receipt from a city or county for your residence, please submit a letter of explanation.

If your home or farm has more than five acres or you own a mobile home that is classified as personal property, an Assessors Certification (Form 948) must be attached with a copy of your paid personal or real property tax receipt. If you own a mobile home, and it is classified as real property, a Form 948 is not needed. In such cases, you can claim property tax for the mobile home and rent for the lot. A credit will not be allowed on vehicles and other items listed on the personal property tax receipt.

If you bought, sold, or shared your home, report only the portion of real-estate tax paid by you.

If you use your home for business purposes, the percentage of your home that is used for business purposes must be subtracted from your real estate taxes paid. If you need to use a Form 948 to calculate the amount of real estate tax, you must subtract the percentage of your home that is used for business purposes from allowable real estate taxes paid.

Example: Ruth has 10 acres surrounding her house. She needs to use a Form 948, because she is only entitled to receive credit for 5 acres. By her calculations, she enters \$500 on Form 948, Line 6. Ruth also uses 15 percent of her homestead for her business. She will multiply \$500 by 85 percent and enter this figure (\$425) on **Form MO-PTS**, Line 11.

LINE 12 - RENT YOUR HOME

Complete one Certification of Rent Paid (Form MO-CRP) for each rented home (including mobile home or lot) you occupied during 2023. You cannot claim returned check fees, late fees, security and cleaning deposits, or any other deposits.

Add the totals from Line 9 on all Form(s) MO-CRP completed, and enter the amount on Line 12, or \$750, whichever is less. Attach a completed Verification of Rent Paid (Form 5674), along with Form(s) MO-CRP. Forms may be obtained by visiting the Department's website at: dor.mo.gov/forms/.

If you have the same address as your landlord, please verify the number of occupants and living units.

Helpful Hints

If you receive low income housing assistance, the rent you claim may not exceed 40 percent of your income. Please claim only the amount of rent you paid or your refund will be delayed or denied. If you rent from a facility that does not pay real estate taxes, you are not eligible for a property tax credit. If your gross rent paid exceeds your household income, you must attach a detailed statement explaining how the additional rent was paid or the claim will be denied.

LINE 13 - TOTAL REAL ESTATE TAX/RENT PAID

Add amounts from Form MO-PTS, Lines 11 and 12 and enter amount on Line 13, or \$1,100, whichever is less.

Example: Ester owns her home for three months and pays \$100 in property taxes. For nine months she rents an apartment and pays \$4,000 in rent. The amount on Line 9 of the Form MO-CRP is \$800 (\$4,000 x 20 percent). Form MO-PTS, Line 11 is \$100, Line 12 is \$750 (\$750 is the limit on Line 12) and Line 13 is \$850.

LINE 14 - PROPERTY TAX CREDIT

Apply Lines 10 and 13 to the Property Tax Credit Chart on pages 51 through 53 to determine the amount of your property tax credit. If you have another income tax or property tax credit liability, this property tax credit may be applied to that liability in accordance with Section 143.781 and Section 143.782, RSMo.. You will be notified if your credit is offset against any debt.

Section 135.802, RSMo, requires applicants for specific tax credits to provide certain information, such as contact information, the type of taxpayer, and the type of tax credit, to the agency administering the tax credit. Under Section 135.802.12, RSMo, in order to receive the credit, applicants for the credit must sign a statement that the applicant is aware of the reporting requirements of Section 135.805, RSMo and the penalty provisions of Section 135.810, RSMo. If you are claiming the property tax credit, a statement to this effect is already included in the language the taxpayer is instructed to sign on page 25. The property tax credit is not subject to any reporting under Section 135.805, RSMo, but fraud in the process of applying for this credit (including fraud in the completion of Form MO-PTS) is subject to a civil penalty equal to 200% of the credit issued under Section 135.810, RSMo, in addition to any criminal punishment.

INFORMATION TO COMPLETE FORM MO-CRP

Form MO-CRP must be completed by taxpayers who rented their home and are submitting a Property Tax Credit Claim.

If you rent from a tax exempt facility, you do not qualify.

- Step 1: Enter all information requested on Lines 1-5. If rent is paid to a relative, the relationship to the landlord must be indicated on Line 1. Your claim may be delayed if you fail to enter all required information.
- Step 2: Enter on Line 6 the gross rent paid. Exclude rent paid for any portion of your home used in the production of income, and the rent paid for surrounding land with attachments not necessary nor maintained for homestead purposes. Also, exclude any rent paid to your landlord on your behalf by any organization.
- Step 3: If you were a resident of a nursing home or boarding home during 2023, use the applicable percentage on Line 7. If you lived in a hotel and meals were included in your rent payment, enter 50 percent; otherwise enter 100 percent. If two or more unmarried individuals over 18 years of age shared a residence and each paid part of the rent, enter the total rent on Form MO-CRP, Line 6 and select the appropriate percentage on box G of Line 7. If the rent receipt is for the total rent amount, then the percentage on box G of the Form MO-CRP must be used to determine your credit.

If none of the reductions apply to you, enter 100 percent on Line 7.

- **Step 4:** Multiply Line 6 by the percentage on Line 7. Enter this amount on Form(s) MO-CRP, Line 8.
- Step 5: Multiply Line 8 by 20 percent and enter the result on Line
 9. Add the totals from Line 9 on all completed Form(s)
 MO-CRP and enter the amount on Line 12 of Form MO-PTS.

Helpful Hints

An **apartment** is a room or suite of rooms with separate facilities for cooking and other normal household functions. A **boarding home** is a house that provides meals, lodging, and the residents share common facilities.

Federal Privacy Act Notice

Section 143.961, RSMo, authorizes the Department to require the reporting of information deemed necessary to enforce the income tax law of the state of Missouri, Section 143,961, RSMo, is also made applicable to the property tax credit for procedural matters pursuant to Section 135.015, RSMo. 42 U.S.C. Section 405(c)(2)(C) authorizes the states to require taxpayers to provide social security numbers. The Department uses your social security number to identify you and process your tax returns and other documents, to determine and collect the correct amount of tax, to ensure you are complying with the tax laws, to offset tax refunds against certain other tax liabilities or amounts due to a state agency, and where permitted or required by law, to exchange tax information with the Internal Revenue Service, other states, other state agencies, and the Multistate Tax Commission (see Chapters 32, 143, and 610, RSMo). It is mandatory that you provide your social security number on your tax return. Failure to provide your social security number may result in additional request(s) to you from the Department and may also result in the complete or partial denial of a refund or tax credit claimed on or with the return. (For further information about the Department's authority to prescribe forms and to require furnishing of social security numbers, see Chapters 135 and 143, RSMo.)



	For Calendar Year January 1 - December 31, 2023
Prin	t in BLACK ink only and DO NOT STAPLE.
	Amended Return Composite Return (For use by S corporations or Partnerships)
	Federal Extension - Select this box if you have an approved federal extension. Attach a copy Federal Extension (Form 4868).
	Department of Social Services Application of Eligibility form attached.
	ing a fiscal year return enter the beginning and ending dates here. al Year Beginning (MM/DD/YY) Fiscal Year Ending (MM/DD/YY) Department Use Only
Filing Status	Single Claimed as a Married Filing Married Filing Head of Qualifying Dependent Combined Separately Household Widow(er)
	Age 62 through 64 Age 65 or Older Blind 100% Disabled Non-Obligated Spouse
Yo	urself Spouse Yourself Spouse Yourself Spouse Yourself Spouse Spo
	Social Security Number in 2023 Spouse's Social Security Number in 2023 First Name M.I. Last Name Suffix
Name	
	Spouse's First Name M.I. Spouse's Last Name Suffix
	In Care Of Name (Attorney, Executor, Personal Representative, etc.)
	Present Address (Include Apartment Number or Rural Route)
ess	City, Town, or Post Office State ZIP Code
Address	
	County of Residence

You may contribute to any one or all of the trust funds on Line 51. See pages 11-12 of the instructions for more trust fund information.



























1. Federal adjusted gross income from federal return 1Y 00 1S 00 00 00 00 00 00					Yourse	elf (Y)		Spouse (S)		
2. Total additions (from Form MC-A, Part 1, Line 7)		1.		1Y		00	15		00	2
3. Total income - Add Lines 1 and 2			(See Welkerleet on page 7 of the metaetions)							_
4. Total subtractions (from Form MO-A, Part 1, Line 18)		2.	Total additions (from Form MO-A , Part 1, Line 7)	2Y		. 00) 2S		. 00)
5. Missouri adjusted gross income - Subtract Line 4 from Line 3. 5Y		3.	Total income - Add Lines 1 and 2	3Y		. 00	38		. 00	5
5. Missouri adjusted gross income - Subtract Line 4 from Line 3. 5Y	ome			4)/			10			
6. Total Missouri adjusted gross income - Add columns 5Y and 5S	luco	4.	Total subtractions (from Form MO-A, Part 1, Line 18)	4 Y		[00)] [45] 		. <u> </u> 00	<u>၂</u>
7. Income percentages - Divide columns 5Y and 5S by total on Line 6. (Must equal 100%). 8. Pension, Social Security and Social Security Disability exemption (from Form MO-A, Part 3, Section D). 9. Tax from federal return. 10. Other tax from federal return. 11. Total tax from federal return. Do not enter federal income tax withheld. 11. Total tax from federal return. Do not enter federal income tax withheld. 11. Total tax percentage – Enter the percentage based on your Missouri Adjusted Gross Income, Line 6. Use the chart below to find your percentage. Missouri Adjusted Gross Income Range, Line 6: Federal Tax Percentage: \$25,000 or less. \$25,000 or less. \$25,000 to \$50,000. 25% \$25,000 to \$50,000. 25% \$310,001 to \$10,000. 15% \$110,001 to \$10,000. 54,000. \$150,001 to \$10,000. 54,000. \$150,001 to \$10,000. 15,000. \$10,000 to \$10,000. 15,000. 16. Federal income tax deduction – Multiply Line 11 by the percentage on Line 12. Enter this amount not to exceed \$5,000 for an individual or \$10,000 for combined filers. 10. Missouri standard deduction or ritemized deductions. (If itemizing, See Form MO-A, Part 2) 10. Single or Married Filing Separate-\$13,850 head of Household-\$20,800 head o		5.	Missouri adjusted gross income - Subtract Line 4 from Line 3	5Y		. 00	5S		. 00	<u>)</u>
7. Income percentages - Divide columns 5Y and 5S by total on Line 6. (Must equal 100%)		6	Total Missouri adjusted gross income - Add columns 5Y and 5S	S		6		00		
Line 6. (Must equal 100%) Ty % Ts % % Rension, Social Security and Social Security Disability exemption (from Form MO-A, Part 3, Section D) Sec										
8. Pension, Social Security and Social Security Disability exemption (from Form MO-A, Part 3, Section D). 9. Tax from federal return. 10. Other tax from federal return. 11. Total tax from federal return. Do not enter federal income tax withheld. 12. Federal tax percentage – Enter the percentage based on your Missouri Adjusted Gross Income, Line 6. Use the chart below to find your percentage. Missouri Adjusted Gross Income Range, Line 6: Federal Tax Percentage: \$25,000 or less		7.		7Y		0	% 7S		%	,
Section D			Line o. (wast equal 100%)							
9. Tax from federal return		8.				O-A, Part 3,	8		00	1
10. Other tax from federal return.			Section D)							
11. Total tax from federal return. Do not enter federal income tax withheld. 12. Federal tax percentage – Enter the percentage based on your Missouri Adjusted Gross Income, Line 6. Use the chart below to find your percentage. Missouri Adjusted Gross Income Range, Line 6: Federal Tax Percentage: \$25,000 or less		9.	Tax from federal return		9		. 00			
12. Federal tax percentage - Enter the percentage based on your Missouri Adjusted Gross Income, Line 6. Use the chart below to find your percentage		10.	Other tax from federal return		10		. 00			
12. Federal tax percentage - Enter the percentage based on your Missouri Adjusted Gross Income, Line 6. Use the chart below to find your percentage			Table to force for development on the control of colored in control of the contro	l l-l	11		00			
Missouri Adjusted Gross Income, Line 6. Use the chart below to find your percentage		11.	Total tax from lederal return. Do not enter lederal income tax within	neia.			. [00]			
Missouri Adjusted Gross Income Range, Line 6: Federal Tax Percentage: \$25,000 or less		12.								
Missouri Adjusted Gross Income Range, Line 6: Federal Tax Percentage: \$25,000 or less					12		%			
\$25,000 or less			mid your percentage							
\$25,001 to \$50,000					centage:					
\$50,001 to \$100,000					1111					
\$100,001 to \$125,000										
13. Federal income tax deduction – Multiply Line 11 by the percentage on Line 12. Enter this amount not to exceed \$5,000 for an individual or \$10,000 for combined filers. 14. Missouri standard deduction or itemized deductions. (If itemizing, See Form MO-A, Part 2) • Single or Married Filing Separate-\$13,850 • Head of Household-\$20,800 • Married Filing Combined or Qualifying Widow(er)-\$27,700 15. Additional Exemption for Head of Household and Qualifying Widow(er) 16. Long-term care insurance deduction 17. Health care sharing ministry deduction. 18. Active Duty Military income deduction 19. Inactive Duty Military income deduction 20. Bring jobs home deduction 21. Farmland sold, rented, leased, or crop-shared to a beginning farmer deduction. Enter the sum of Lines 21A, 21B, and 21C on Line 21 21. Crops-	ions						2332202000) i		
13. Federal income tax deduction – Multiply Line 11 by the percentage on Line 12. Enter this amount not to exceed \$5,000 for an individual or \$10,000 for combined filers. 14. Missouri standard deduction or itemized deductions. (If itemizing, See Form MO-A, Part 2) • Single or Married Filing Separate-\$13,850 • Head of Household-\$20,800 • Married Filing Combined or Qualifying Widow(er)-\$27,700 15. Additional Exemption for Head of Household and Qualifying Widow(er) 16. Long-term care insurance deduction 17. Health care sharing ministry deduction. 18. Active Duty Military income deduction 19. Inactive Duty Military income deduction 20. Bring jobs home deduction 21. Farmland sold, rented, leased, or crop-shared to a beginning farmer deduction. Enter the sum of Lines 21A, 21B, and 21C on Line 21 21. Crops-	ganci		\$125,001 or more0)%						
14. Missouri standard deduction or itemized deductions. (If itemizing, See Form MO-A, Part 2) • Single or Married Filing Separate-\$13,850 • Married Filing Combined or Qualifying Widow(er)-\$27,700 15. Additional Exemption for Head of Household and Qualifying Widow(er) 16. Long-term care insurance deduction 17. Health care sharing ministry deduction 18. Active Duty Military income deduction 19. Inactive Duty Military income deduction 20. Bring jobs home deduction 21. Farmland sold, rented, leased, or crop-shared to a beginning farmer deduction. Enter the sum of Lines 21A, 21B, and 21C on Line 21 21. Crop-	٥	13.		_			40			
15. Additional Exemption for Head of Household and Qualifying Widow(er)	าร ลท	1/1					[13]		. [00)
15. Additional Exemption for Head of Household and Qualifying Widow(er)	ption	17.	· ·	_		-A, I all 2)				٦
15. Additional Exemption for Head of Household and Qualifying Widow(er)	xem		• Married Filing Combined or Qualifying Widow(er)-\$27,700				. [14]		00)
16. Long-term care insurance deduction	ш	15.	Additional Exemption for Head of Household and Qualifying Wid	dow(e	er)		. 15		. 00	2
17. Health care sharing ministry deduction. 18. Active Duty Military income deduction 19. Inactive Duty Military income deduction 20. Bring jobs home deduction 21. Farmland sold, rented, leased, or crop-shared to a beginning farmer deduction. Enter the sum of Lines 21A, 21B, and 21C on Line 21 216. Crop.										
18. Active Duty Military income deduction		16.	Long-term care insurance deduction				. [16]].[00	<u>၂</u>
19. Inactive Duty Military income deduction		17.	Health care sharing ministry deduction				. 17		. 00)
19. Inactive Duty Military income deduction		18	Active Duty Military income deduction				18		00	0
20. Bring jobs home deduction		10.	Address Buty William y moonle deddelich							_
21. Farmland sold, rented, leased, or crop-shared to a beginning farmer deduction. Enter the sum of Lines 21A, 21B, and 21C on Line 21		19.	Inactive Duty Military income deduction				. [19]		. 00)
of Lines 21A, 21B, and 21C on Line 21		20	Bring jobs home deduction				. 20		. 00	0
of Lines 21A, 21B, and 21C on Line 21		20.								
O1A Cald Company Compa			Familiar disable services of the services of t		ala ala er	Fata #	_		. —	_
21A. Sold \$ 21B. Rented/ \$ 00 Share \$ 00			· · · · · · · · · · · · · · · · · · ·				1041		. 00)
		21.	of Lines 21A, 21B, and 21C on Line 21				1041		. 00	<u>)</u>

	22	. First time home buyers deduction. A.	B.			22	. 00
7		. Long term dignity savings account deduction				23	. 00
3,000	24	. Foster parent tax deduction				24	. 00
Č	25	. Total deductions - Add Lines 8 and 13 through 24				25	. 00
9	26	. Subtotal - Subtract Line 25 from Line 6				26	. 00
ć	27	. Multiply Line 26 by appropriate percentages (%) on Lines 7Y and 7S	27Y		. 00	278	. 00
	28	. Enterprise zone or rural empowerment zone income modification	28Y		. 00	28S	. 00
	29	. Taxable income - Subtract Line 28 from Line 27	29Y		. 00	29S	. 00
	30	. Tax (see tax chart on page 26 of the instructions)	30Y		. 00	30S	. 00
	31	. Resident credit - Attach Form MO-CR and other states' income tax return(s)	31Y		. 00	31S	. 00
	32	. Missouri income percentage - Enter 100% if not completing Form MO-NRI. Attach Form MO-NRI and federal return if app	olicable.	32Y	9	6 32S	%
>	33	. Balance - Subtract Line 31 from Line 30; OR multiply Line 30 by percentage on Line 32	33Y			33\$	00
		multiply Line 30 by percentage on Line 32	551		. 00	333	. [00]
	34	. Other taxes - Select box and attach federal form indicated.	[331]].[<u>[]</u>		
	34		001			1335 1030001	
	34	. Other taxes - Select box and attach federal form indicated.	34Y				. 00
		. Other taxes - Select box and attach federal form indicated. Lump sum distribution (Form 4972)			23322	030001	
	35	Other taxes - Select box and attach federal form indicated. Lump sum distribution (Form 4972) Recapture of low income housing credit (Form 8611)	34Y 35Y		23322	2030001	. 00
	35	Other taxes - Select box and attach federal form indicated. Lump sum distribution (Form 4972) Recapture of low income housing credit (Form 8611) Subtotal - Add Lines 33 and 34	34Y 35Y		23322	34S 35S	. 00
	35 36 37	Other taxes - Select box and attach federal form indicated. Lump sum distribution (Form 4972) Recapture of low income housing credit (Form 8611) Subtotal - Add Lines 33 and 34	34Y 35Y		23322	34S 35S 36	. 00
المارية	35 36 37 38	Other taxes - Select box and attach federal form indicated. Lump sum distribution (Form 4972) Recapture of low income housing credit (Form 8611) Subtotal - Add Lines 33 and 34	34Y 35Y Dm 2022 on share	applied to 2023.	23322	34S 35S 36	. 00
or Crossite	35 36 37 38	Other taxes - Select box and attach federal form indicated. Lump sum distribution (Form 4972) Recapture of low income housing credit (Form 8611) Subtotal - Add Lines 33 and 34	34Y 35Y om 2022 on share	applied to 2023 . sholders - Attach F	23322 . 00 . 00	34S 35S 36 37 38	. 00
onte and Crodite	35 36 37 38 39 40	Other taxes - Select box and attach federal form indicated. Lump sum distribution (Form 4972) Recapture of low income housing credit (Form 8611) Subtotal - Add Lines 33 and 34	34Y 35Y 0m 2022 on share	applied to 2023 . cholders - Attach F	23322 . 00 . 00	34S 35S 36 37 . 38	. 00
Daymonte and Crodite	35 36 37 38 39 40 41	Other taxes - Select box and attach federal form indicated. Lump sum distribution (Form 4972) Recapture of low income housing credit (Form 8611) Subtotal - Add Lines 33 and 34	34Y 35Y 35Y 35Y 35Y 35Y 35Y 35Y 35Y 35Y 35	applied to 2023 . holders - Attach F	23322 . 00 . 00	34S 35S 36 37 38 39 40	. 00
	35 36 37 38 39 40 41 42	Other taxes - Select box and attach federal form indicated. Lump sum distribution (Form 4972) Recapture of low income housing credit (Form 8611) Subtotal - Add Lines 33 and 34	34Y 35Y 2022 2001 share 2001 MO 2001 MO 2001 MO	eapplied to 2023. Sholders - Attach F -2ENT MO-TC	23322 . 00 . 00	34S 34S 35S 36 37 38 39 40 41	. 00
	35 36 37 38 39 40 41 42 43	Other taxes - Select box and attach federal form indicated. Lump sum distribution (Form 4972) Recapture of low income housing credit (Form 8611) Subtotal - Add Lines 33 and 34 Total Tax - Add Lines 35Y and 35S MISSOURI tax withheld - Attach Forms W-2 and 1099 2023 Missouri estimated tax payments - Include overpayment from Missouri tax payments for nonresident partners or S corporation MO-2NR and MO-NRP Missouri tax payments for nonresident entertainers - Attach Form Mo-2NR and Wissouri extension of time to file (Form MO-10). Miscellaneous tax credits (from Form MO-TC, Line 13) - Attach	34Y 35Y 35Y om 2022 on share	applied to 2023. cholders - Attach F -2ENT.	23322 . 00 . 00	34S 34S 35S 36 37 38 39 40 41 42	.00

23

MO-1040 Page 3

	Sk	cip Lines 46 through 48 if you are not filing an amended return.
	46.	Amount paid on original return.
	47.	Overpayment as shown (or adjusted) on original return
		Indicate Reason for Amending
_		Enter date of IRS report (MM/DD/YY)
Amended Return		A. Federal audit
ded		Enter year of loss (YY)
Amer		B. Net Operating Loss carryback
		Enter year of credit (YY)
		C. Investment tax credit carryback
		D. Correction other than A, B, or C
	10	Amended return total payments and credits - Add Lines 45 and 46; subtract Line 47.
	40.	Enter on Line 48
	49.	If Line 45, or if amended return, Line 48, is larger than Line 36, enter the difference. Amount of OVERPAYMENT
	50.	Amount of Line 49 to be applied to your 2024 estimated tax
	51.	Enter the amount of your donation in the trust fund boxes below. See instructions for additional trust fund codes.
		· · · · · · · · · · · · · · · · · · ·
	51	Children's a. Trust Fund
	51	Workers' e. Memorial Fund
Refund	51	Kansas City Regional Law Enforcement Organ Donor Organ
Re	51	Additional Fund Fund Amount . 00 S1n. Code Additional Fund Amount . 00
		Total Donation - Add amounts from Boxes 51a through 51n and enter here
	52.	Amount of Line 49 to be deposited into a Missouri 529 Education Plan (MOST) account. Enter the total deposit amount from Form 5632.
	53.	REFUND - Subtract Lines 50, 51, and 52 from Line 49 and enter here

Reserved



	54.	If Line 36 is larger than Line 45 or Lin Amount of UNDERPAYMENT		54				
ano	55.	Underpayment of estimated tax penal		alty amount here 55				
Amount Due			mer exempt from the underpayment of					
An	56.	AMOUNT DUE - Add Lines 54 and 55	5.					
		If you pay by check, you authorize the	e Department of Revenue to process the					
		electronically. Any returned check ma	y be presented again electronically	30				
	of r the bas imp una alie	my knowledge and belief it is true, correct Department of Revenue with my signatused on all information of which he or sposed on any individual who files a authorized aliens as defined under feder	, and complete. By signing or entering mure as required under Section 143.561 , he has knowledge. As provided in Charley of the Charley of 	ompanying schedules and statements, and to the best py name in the "Signature" field(s) below, I am providing RSMo. Declaration of preparer (other than taxpayer) apter 143, RSMo., a penalty of up to \$500 shall be penalties of perjury that I employ no illegal of tax exemption, credit, or abatement if I employ succession, and the penalty provisions of Section 135.816				
	Sig	nature		Date (MM/DD/YY)				
	Spo	ouse's Signature (If filing combined, BOTH m	nust sign)	Date (MM/DD/YY)				
inre	E-n	nail Address		Daytime Telephone				
Signature								
S	Pre	eparer's Signature		Date (MM/DD/YY)				
	Pre	eparer's FEIN, SSN, or PTIN		Preparer's Telephone				
	Pre	eparer's Address		State ZIP Code				
I authorize the Director of Revenue or delegate to discuss my return and attachments with the preparer or any member of the preparer's firm								
		III	23322050001					
			Department Use Only					
	A	☐ FA ☐ E10	☐ DE ☐ F					
	il to:	Balance Due: Missouri Department of Revenue P.O. Box 329 Jefferson City, MO 65105-0329 Phone: (573) 751-7200	Refund or No Amount Due: Missouri Department of Revenue P.O. Box 500 Jefferson City, MO 65105-0500 Phone: (573) 751-3505	Form MO-1040 (Revised 12-202) Fax: (573) 522-1762 Email: incometaxprocessing@dor.mo.gov Submission of Individual Income Tax Return Email: income@dor.mo.gov Inquiry and correspondence				
If ye	s, vis	erved on active duty in the Unite it dor.mo.gov/military/ to see the services a s. A list of all state agency resources and b	and benefits we offer to all eligible military					

veteranbenefits.mo.gov/state-benefits/.

2023 Tax Chart

To identify your tax, use your Missouri taxable income from <u>Form MO-1040</u>, Line 29Y and 29S and the tax chart in Section A below. A separate tax must be computed for you and your spouse.

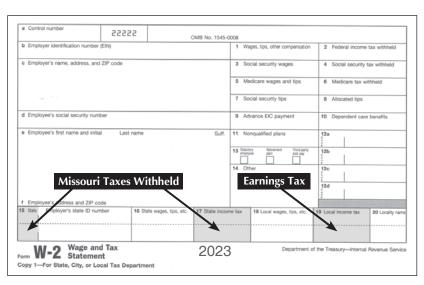
Calculate your Missouri tax using the online tax calculator at <u>dor.mo.gov/personal/individual/</u> or by using the worksheet in Section B below. Round to the nearest whole dollar and enter on Form MO-1040, Line 30Y and 30S.

	Tax Rate Chart								
	If the Missouri taxable income is:	The tax is:							
Section A	\$0 to \$1,207. Over \$1,207 but not over \$2,414. Over \$2,414 but not over \$3,621. Over \$3,621 but not over \$4,828. Over \$4,828 but not over \$6,035. Over \$6,035 but not over \$7,242. Over \$7,242 but not over \$8,449. Over \$8,449.								

	Tax Calculation Worksheet									
		Yourself	Spouse	Exa	ample A	Exa	mple B			
	1. Missouri taxable income (Form MO-1040, Lines 29Y and 29S)			\$	3,090	\$	12,000			
В	2. Enter the minimum taxable income for your tax bracket (see Section A above). If below \$1,207 enter \$0			- \$	2,414	\$	8,449			
ion	3. Difference - Subtract Line 2 from Line 1 = \$			= \$	676	\$	3,551			
Section	4. Enter the percent for your tax bracket (see Section A above)X		%	_% X	2.5%		4.95%			
	5. Multiply Line 3 by the percent on Line 4 = \$			= \$	16.90	\$	175.77			
	6. Enter the tax from your tax bracket - before applying the percent (see Section A above) + \$			+ \$	24	\$	235			
	7. Total Missouri Tax - Add Line 5 and 6. Enter here and on Form MO-1040, Lines 30Y and 30S = \$			= \$	41	\$	410			
					(\$40.90 nded to the	(+	409.77 ded to the			

nearest dollar)

nearest dollar)





Department Use Only			
(MM/DD/YY)			

Attach to Form MO-1040. Attach your federal return. See information beginning on page 13 to assist you in completing this form.

	Coo	sial Coough, Number	Sauce's Casial Casumity Num	mala a u	
ø	500	ial Security Number	Spouse's Social Security Nur	_	
	Firs	t Name M.I. Last Name			Suffix
Name		Trialle East rulle			
	Sno	ouse's First Name M.I. Spouse's Last Nar	٥		Suffix
	Г	Juse 5 First Name Will. Spouse 5 Last Nam	5		Sunx
	Ad	ditions	Yourself (Y)	Sp	ouse (S)
	1.	Interest on state and local obligations other than Missouri source	1Y	. 00 IS	. 00
	2.	Partnership Fiduciary S Corporation	Business Interest		
		Net Operating Loss (Carryback/Carryforward)	118811811	23340010	001
		Net Operating Loss (Carryback/Carrybolward)			
	0	Other (description)	2Y	28	. 00
come	3.	Nonqualified distribution received from a qualified 529 plan not used for qualified expenses	3Y]. 00 38	. 00
Modifications to Federal Adjusted Gross Income	4.	Food Pantry contributions included on Federal Schedule A	4Y	. 00 4S	. 00
d Gr	_	Names ident Preparts Tay	5Y	58	. 00
uste	5. 6.	Nonresident Property Tax			
l Adj		Life Experience Program (ABLE) not used for qualified expenses	6Y].[00] [6S]	. 00
dera	7.	Total Additions - Add Lines 1 through 6. Enter here and on Form MO-1040, Line 2	7Y]. 00 7S	. 00
to Fe	6	btractions			
ons	8.	Interest from exempt federal obligations included in federal adjusted			
icati	0.	gross income - Attach a detailed list or all Federal Form(s) 1099	8Y	. 00 88	. 00
Modif	9.	Any state income tax refund included in federal adjusted gross income.	9Y	98	. 00
sour	10	Military Retirement Benefits (see Instructions on page 14)	10Y	00 108	. 00
Part 1 - Missour	10.				
art 1	11.	Partnership Fiduciary S Corporation	Railroad Retirement	t Benefits	filitary (nonresident)
а.		Combat Pay Build America and Recovery Zone Bond	nterest MO Public	c-Private Transportation	n Act
		Net Operating Loss Business Interest			
		Other (description)	11Y	118	. 00
	12.	Exempt contributions made to a qualified 529 plan	12Y	. 00 128	. 00
	13.	Qualified Health Insurance Premiums - Attach the Qualified Health			
		Insurance Premiums Worksheet (<u>Form 5695</u>) and supporting documentation	13Y	00 138	. 00

	14.	Missouri depreciation adjustment (Section 143.121, RSMo.)						
		Sold or disposed property previously taken as addition modification	14Y	. 00	148].[00
neq	15.	Exempt contributions made to a qualified Achieving a Better Life	15Y	. 00	15S] [,	00
ntin		Experience Program (ABLE)		[00]	130		ים. ני די ר	00
Part 1 Continued	16.	Agriculture Disaster Relief	16Y	. 00	16S].[00
Par	17.	Business Income Deduction – see worksheet on page 16	17Y	. 00	17S].[00
	10	Total Cubinactions Add Lines Otherwich 17 Enter have and an						
	18.	Total Subtractions - Add Lines 8 through 17. Enter here and on Form MO-1040, Line 4	18Y	. 00	18S			00
	Cor	mplete this section only if you itemize deductions on your federal return. At	ttach your Federal Fo	orm 1040 (pages	1 and 2) a	ınd Federal Schedu	ıle A	۹.
	1.	Total federal itemized deductions from Federal Form 1040 or Federal F	form 1040 SB Line :	10	1			00
	1.	Total lederal itemized deductions from Federal Form 1040 of Federal F	omi 1040-Sh, Line	12). [
	2.	2023 Social security tax - (Yourself)			2		. [00
					3			00
ions	3.	2023 Social security tax - (Spouse)) . L	<u> </u>
Missouri Itemized Deductions	4.	2023 Railroad retirement tax - Tier I and Tier II (Yourself)			4] . [00
Dec					_] [
ized	5.	2023 Railroad retirement tax - Tier I and Tier II (Spouse)			5] . [00
Item	6.	2023 Medicare tax - Yourself and Spouse (see instructions on page 16))		6] . [00
üri		, , , , , , , , , , , , , , , , , , ,					1 [
lisso	7.	2023 Self-employment tax (see instructions on page 16) $\ldots\ldots$			7] . [00
2 - N	8.	Total - Add Lines 1 through 7			8			00
Part ;	9.	State and local income taxes from Federal Schedule A, Line 5 or enter						
а.		\$0 if completing worksheet below.	9	. 00				
	4.0	F	10	. 00				
	10.	Earnings taxes included in Line 9	10				1 [
	11.	Net state income taxes - Subtract Line 10 from Line 9 or enter Line 7 from Line 9 or enter	om worksheet below	·	11] . [00
					10			
	12.	Missouri Itemized Deductions - Subtract Line 11 from Line 8. Enter here	e and on Form MO-1	040, Line 14	12] . [00
	Со	mplete this worksheet only if your total state and local taxes	s included in you	r federal item	zed ded	uctions		
e 1	(Fe	ederal Schedule A, Line 5d) exceeds \$10,000 (or \$5,000 for m	narried filing sepa	arate filers).				
ׅׅׅׅׅׅׅ֡֝֞֝֝֞֝֝֝֝֝֡֝֝֝֝֝֡֡֝֝		5 · 1 · 6 · · · · · · · · · · · · · · · ·	15 1010 OD					
axes	1.	Enter the sum of your state and local taxes on Federal Form 1040 or Fede Schedule A. Line 5d.			1		ا ۔ ا	00
e T		,)] [
COM	2.	State and local income taxes from Federal Form 1040 or Federal Form 104	0-SR, Schedule A, Li	ne 5a	2] . [00
te P	2	Earnings taxes included on Federal Form 1040 or Federal Form 1040-S	SP Schodulo A Lino	50	3] [00
Sta	٥.	Earnings taxes included on Federal Form 1040 of Federal Form 1040-3	on, Scriedule A, Line	: Ja). [
Net	4.	Subtract Line 3 from Line 2			4].[00
et-	_				5]	
Part 2 Worksheet - Net State Income Taxes, Line 11	5.	Divide Line 4 by Line 1] % 1 г	
Wo	6.	Enter \$10,000 (\$5,000 if married filing separately).			6].[00
rt 2								
Ба	7.	Multiply Line 6 by percentage on Line 5. Enter here and on Missouri Itel			7] [00
		Line 11, above			7		ı.Ľ	UU



Part 3 - Pension and Social Security/Social Security Disability

	Pu	blic Pension Calculation - Pensions received from any federal, s	tate, c	or local government.					
	1.	Missouri adjusted gross income from Form MO-1040, Line 6				1			00
	2.	Taxable social security benefits from Federal Form 1040 or Federal Form	m 104	10-SR. Line 6b		2			00
	3.	Subtract Line 2 from Line 1		3		C	00		
	4.	Select the appropriate filing status and enter amount on Line 4. • Married Filing Combined (joint federal) - \$100,000		4					
_		 Single, Head of Household, Married Filing Separate, and Qualifying 		4		<u>ا</u> . ٦	00		
ction A	5.	Subtract Line 4 from Line 3 and enter on Line 5. If Line 4 is greater than		5		. <u> </u> c	00		
Part 3 - Section A	6.	Taxable pension for each spouse from public sources from Federal Form 1040 or Federal Form 1040-SR, Line 5b	6Y		00	68			00
Pa	7.	Amount from Line 6 or \$44,683 (maximum social security benefit), whichever is less	7Y		00	7S		. [00
	8.	If you received taxable social security, complete Form MO-A, Lines 1 through 8 of Section C, and enter the amount(s) from Line(s) 6Y							_
		and 6S. See instructions if Line 3 of Section C is more than \$0	8Y		00	88		.	00
	9.	Subtract Line 8 from Line 7. If Line 8 is greater than Line 7, enter \$0.	9Y		00	98		. [00
	10.	Add amounts on Lines 9Y and 9S				10	,	.	00
	11.	Total public pension, subtract Line 5 from Line 10. If Line 5 is greater the	an Lir	ne 10, enter \$0		11			00
	Pri	ivate Pension Calculation - Annuities, pensions, IRAs, and 401(k	a) plan	s funded by a private so	urce.				
	1.	Missouri adjusted gross income from Form MO-1040, Line 6				1		. [00
	2.	Taxable social security benefits from Federal Form 1040 or Federal For		2		.	00		
	3.	Subtract Line 2 from Line 1				3			00
tion B	4.	Select the appropriate filing status and enter the amount on Line 4. • Married Filing Combined (joint federal) - \$32,000 • Single, Head of Household, and Qualifying Widow(er) - \$25,000							_
- Sec		Married Filing Separate - \$16,000				4	,	.	00
Part 3 - Section	5.	Subtract Line 4 from Line 3. If Line 4 is greater than Line 3, enter \$0				5			00
	6.	Taxable pension for each spouse from private sources from Federal Form 1040 or Federal Form 1040-SR, Line 4b and 5b	6Y		00	6S		. [00
	7.	Amounts from Line 6Y and 6S or \$6,000, whichever is less	7Y		00	7S		. [00
	8.	Add Lines 7Y and 7S				. 8	,	c	00
	9.	Total private pension, subtract Line 5 from Line 8. If Line 5 is greater th	an Lin	e 8. enter \$0		9		. [c	00



		cial Security or Social Security Disability Calculation - To be eligible for social security deduction you must be 62 years of age by cember 31 and have selected the 62 and older box on page 1 of Form MO-1040. Age limit does not apply to social security disability deduction.
	1.	Missouri adjusted gross income from Form MO-1040, Line 6
	2.	Select the appropriate filing status and enter the amount on Line 2. • Married Filing Combined (joint federal) - \$100,000 • Single, Head of Household, Married Filing Separate, and Qualifying Widow(er) - \$85,000
on C	3.	Subtract Line 2 from Line 1 and enter on Line 3. If Line 2 is greater than Line 1, enter \$0
Part 3 - Section C	0.	
t 3 -	4.	Taxable social security benefits for each spouse from Federal Form1040 or Federal Form 1040-SR, Line 6b
Par		receital Formito40 of Federal Formi 1040-Sh, Line ob
	5.	Taxable social security disability benefits for each spouse from 5Y 00 5S
		Federal Form 1040 or 1040-SR, Line 6b
	6.	Amount from Line(s) 4Y or 5Y, and 4S or 5S
	7.	Add Lines 6Y and 6S
	8.	Total social security/social security disability, subtract Line 3 from Line 7. If Line 3 is greater than Line 7, enter \$0
۵	То	otal Pension and Social Security/Social Security Disability
tion		
Sec		d Line 11 (Section A), Line 9 (Section B), and Line 8 (Section C) from Form MO-A.
Part 3 - Section D	Ent	ter total amount here and on Form MO-1040, Line 8

Note: There is no longer a calculation for computing a **military pension** exemption since 100% of military retirement benefits can be subtracted from federal adjusted gross income. (The military retirement benefits must be included on your federal return, Line 5b). Please use MO-A, Part 1, Line 10 to claim your military subtraction.



Attach to Form MO-1040. Attach your federal return. Instructions for Part 2 and 3 begin on page 16.

Ever served on active duty in the United States Armed Forces?

If yes, visit <u>dor.mo.gov/military/</u> to see the services and benefits we offer to all eligible military individuals. A list of all state agency resources and benefits can be found at <u>veteranbenefits.mo.gov/state-benefits/</u>.



Name


Complete this form if you or your spouse have income from another state or political subdivision. If you had multiple credits, complete a separate form for each state or political subdivision. Attach Form MO-CR and **all income tax returns** for each state or political subdivision to Form MO-1040.

Social Security Number

Spo	use's	Name		Spouse's Social Security	Number	
-		e claiming a resident credit as a shareholder of an S corporation Schedule 1 and see Instructions.	with ir	ncome earned in a non-t	axed juris	diction, complete
				Yourself (Y)		Spouse (S)
	1.	Claimant's total adjusted gross income (Form MO-1040, Line 5Y and Line 5S)	1Y	. 00	18	oc
	2.	Claimant's Missouri income tax (Form MO-1040, Line 30Y and 30S). Use the two letter abbreviation for the state or name of political subdivision. See the table on back for the two letter				
		abbreviation, or enter the name of the political subdivision below.		State of:]	State of:
			2Y	. 00	28	. 00
	3.	Wages and commissions	3Y	. 00	38	.00
	4.	Other income (Describe nature)	4Y	. 00	48	. 00
~	5.	Total - Add Lines 3 and 4	5Y	. 00	58	. 00
Form MO-CR	6.	Minus, related adjustments (Federal Form 1040 or 1040-SR, Line 10).	6Y	. 00	6S	. 0
For	7.	Net amounts - Subtract Line 6 from Line 5	7Y	. 00	7S	. 0
	8.	Percentage of your income taxed - Divide Line 7 by Line 1	8Y	%	88	%
	9.	Maximum credit - Multiply Line 2 by percentage on Line 8	9Y	. 00	98	. 00
	10.	Income tax imposed by another state or political subdivision. This is not income tax withheld . The income tax must generally be reduced by all credits, except withholding and estimated tax. (See instructions.)	10Y	. 00	108	. 00
	11.	Credit - Enter the smaller amount of Line 9 or Line 10 here and on Form MO-1040, Line 31Y or Line 31S	11Y	. 00	118	. 0
		Note: If you have completed Form MO-CR for credits in multip	le stat	es, add the amounts on	Line 11 fr	om each Form MO-CF

of credit reported on MO-1040, Line 31Y and 31S cannot exceed the Missouri tax liability.

and the amounts on Line 5, from each Form MO-CR, Schedule 1, before entering on Form MO-1040. The cumulative amount



Name			Social Security Number						
				-					
Spouse's Name			Spouse's Social Security Number						
				-					
sour	applete Form MO-CR, Schedule 1, if you are a Missouri resident S coces in another state(s) or the District of Columbia that is not subject e abbreviation - List all states from which the non-taxed S corporation	to an i	ncome tax impose		•		1		
1	Claimant's federal adjusted gross income (Form 1040, Line 1Y		Yourself (Y)			Spouse (S)	- —		
1.	and Line 1S)	1Y			18				
2.	Income earned from an S corporation in a non-taxed jurisdiction	2Y		. 00	28		. 00		
3.	Divide Line 2 by Line 1. Enter as a percent. If greater than 100%, enter 100%	зү]%	38]%		
4.	Claimant's Missouri income tax (Form MO-1040, Line 30Y and 30S)	4Y		. 00	48		. 00		
5.	Multiply Line 4 by the percentage on Line 3. Enter here and include on Form MO-1040. Line 31Y or 31S	5Y		. 00	58		. 00		

Note: If you have completed Form MO-CR, Schedule 1 for credits in multiple states, add the amounts on Line 11 from each Form MO-CR and the amounts on Line 5, from each Form MO-CR, Schedule 1, before entering on Form MO-1040. The cumulative amount of credit reported on MO-1040, Line 31Y and 31S cannot exceed the Missouri tax liability.

Information to Complete Form MO-CR

Complete this form if you are a:

- Missouri resident, resident estate, or resident trust with income from another state(s) within the United States, political subdivision therein, or District of Columbia, or
- Missouri resident who is a direct or indirect member in a partnership or S corporation (pass-through entity), which
 voluntarily elected to be subject to and pay an income tax at the pass-through entity level in another state through a
 program substantially similar to the Missouri SALT Parity Act (<u>Section 143.436</u> of the Missouri Revised Statutes). A
 pass-through entity level tax program of another state or the District of Columbia is substantially similar to the Missouri
 SALT Parity Act if:
 - The partnership or S corporation only pays the tax if it voluntarily elects to be subject to that pass-through entity level tax;
 - The tax is imposed directly on the income of the partnership or S corporation;
 - The partner or shareholder receives an individual income tax credit for all or part of the partner or shareholder's pro rata share of the tax paid by the partnership or S corporation; and
 - The tax is not the mere payment, withholding, or composite payment of an income tax imposed on the partners or shareholders of the partnership or S corporation.

A part-year resident may elect to use this form to determine his or her tax as if he or she were a resident for the entire taxable year.

If you or your S Corporation or partnership referenced above pay tax to more than one state, you must complete a separate Form MO-CR for each state. Before you begin:

- Complete your Missouri return, Form MO-1040 (Lines 1 through 30).
- Complete the other state's return(s) to determine the amount of income tax you paid to the other state(s).

Line-By-Line Instructions

Note: If you are claiming a resident credit as a shareholder of an S corporation with income earned in a non-taxed jurisdiction, complete Form MO-CR, Schedule 1 and see Instructions.

Compute the Missouri Resident Credit as follows:

- Line 1 Enter the amount from Form MO-1040, Line 5Y and 5S.
- Line 2 Enter the amount from Form MO-1040, Line 30Y and 30S.
- Lines 3 & 4 Enter the total amount of wages, commissions, and other income you or your spouse received from the other state(s) or District of Columbia, as reported on the other state(s) return.
- Line 5 Add Lines 3 and 4; enter the total on Line 5.
- Line 6 Enter any federal adjustments from:
 - Federal Form 1040 or 1040-SR, Line 10
- Line 7 Subtract Line 6 from Line 5. Enter the difference on Line 7.
- Line 8 Divide Line 7 by Line 1. If greater than 100 percent, enter 100 percent. Round in whole percent, such as 91 percent instead of 90.5 percent. If percentage is less than 0.5 percent, use exact percentage. Enter percentage on Line 8.
- Line 9 Multiply Line 2 by percentage on Line 8. Enter amount on Line 9.
- Line 10 Enter your income tax liability as reported on the other state(s) income tax return. This is not income tax withheld. Your income tax liability must be reduced by all credits, except withholding and estimated tax. If the other state allows Missouri residents to take a credit against that state's income tax for the amount of Missouri income tax prior to the application of all tax credits, then you do not need to reduce your tax liability by all credits for that state. If both you and your spouse paid income tax to the other state(s) or District of Columbia, each must claim his or her own portion of the tax liability. Also add on this line the following item:
 - You and your spouse's pro rata share of pass-through entity level income tax actually paid to another state of the United States or the District of Columbia through a program substantially similar to the Missouri SALT Parity Act.
 - If you or your spouse are a resident S corporation shareholder, you or your spouse's pro rata share of net income
 tax actually paid by your S corporation to the other state, but only if that other state does not measure the income
 of S corporation shareholders by reference to the income of the S corporation. Note: If an amount or share of the
 S corporation's income is included in the shareholder's taxable income in that state, then that state measures the
 income of S corporation shareholders by reference to the S corporation's income.
 - If you or your spouse are a resident S corporation shareholder and your S corporation is an out-of-state bank, see Section 143.081.4 of the Missouri Revised Statutes to determine the pro rata share of the net tax actually paid by the bank to include on Line 10.
- Line 11 Enter the smaller amount from Form MO-CR, Line 9 or Line 10. This is your Missouri resident credit. Enter the amount on Form MO-1040, Line 31Y and 31S. (If you have multiple credits, add the amounts on Line 11 from each MO-CR). Your total credit cannot exceed the percent of tax due to Missouri on that part of your income, and also cannot exceed the income tax imposed by the other jurisdiction(s).

Information to Complete Form MO-CR, Schedule 1

Complete Form MO-CR, Schedule 1, if you are a Missouri resident S corporation shareholder who has S corporation income from sources in another state(s) or the District of Columbia not subject to an income tax imposed on you or the S corporation in that jurisdiction or the political subdivision of that jurisdiction from which the income was derived. If you received S corporation income, which meets this description, from multiple non-taxing states, you may include all non-taxed S corporation income on one Schedule 1.

Attach Form MO-CR, Schedule 1 and supporting documentation, including Federal K-1 and a statement detailing the calculation of your share of the income earned in the state(s) with no taxing jurisdiction for each state or political subdivision, to Form MO-1040 to instead say "in the state(s) that are non-taxing jurisdictions for each state (or D.C.), to Form MO-1040."

State abbreviation - Use the two letter abbreviation for each state or the District of Columbia. If you have S corporation income from multiple non-taxing states, enter an abbreviation for each state. See the table below for the two letter abbreviations.

- Line 1 Enter the amount from Form MO-1040, Line 1Y and 1S.
- Line 2 Enter pro rata share of S corporation income that was derived from the non-taxed jurisdiction.
- Line 3 Enter the amount from Line 2 divided by the amount from Line 1. Enter as a percentage. Round in whole percent, such as 91 percent instead of 90.5 percent. If percentage is less than 0.5 percent, use exact percentage.
- Line 4 Enter your and your spouse's Missouri income tax from Form MO-1040, Line 30Y and 30S.
- Line 5 Multiply Line 4 by the percentage on Line 3; enter the amount on Line 5.

State Abbreviations									
AL - Alabama	GA Goorgia	MD Mandand	NM - New Mexico	SD - South Dakota					
AK - Alaska	GA - Georgia HI - Hawaii	MD - Maryland MA - Massachusetts	NY - New York	TN - Tennessee					
AZ - Arizona	ID - Idaho	MI - Michigan	NC - North Carolina	TX - Texas					
AR - Arkansas	IL - Illinois	MN - Minnesota	ND - North Dakota	UT - Utah					
CA - California	IN - Indiana	MS - Mississippi	OH - Ohio	VT - Vermont					
CO - Colorado	IA - Iowa	MT - Montana	OK - Oklahoma	VA - Virginia					
CT - Connecticut	KS - Kansas	NE - Nebraska	OR - Oregon	WA - Washington					
DC - District of Columbia	KY - Kentucky	NV - Nevada	PA - Pennsylvania	WV - West Virginia					
DE - Delaware	LA - Louisiana	NH - New Hampshire	RI - Rhode Island	WI - Wisconsin					
FL - Florida	ME - Maine	NJ - New Jersey	SC - South Carolina	WY - Wyoming					



Social Security Number	Spouse's Social Security Number					
Name	Spouse's Name					
Address	Address					
City, State, ZIP Code	City, State, ZIP Code					
1. Nonresident of Missouri	1. Nonresident of Missouri State of residence during 2023					
State of residence during 2023 Remote Work (See instructions on Form MO-NRI, page 3)	Remote Work (See instructions on Form MO-NRI, page 3)					
2. Part-Year Missouri Resident	2. Part-Year Missouri Resident					
Remote Work (See instructions on Form MO-NRI, page 3)	Remote Work (See instructions on Form MO-NRI, page 3)					
Indicate the dates you were a Missouri Resident in 2023.	Indicate the dates you were a Missouri Resident in 2023.					
A. Date From: Date To:	A. Date From: Date To:					
B. Indicate the other state of residence	B. Indicate the other state of residence					
and dates you resided there	and dates you resided there					
Date From: Date To:	Date From: Date To:					
Based on the Military Spouse's Residency Relief Act, if you are	the spouse of a military servicemember residing outside of Missouri solely					
because your spouse is there on military orders, and Missouri is yo						
3. Military/Nonresident Tax Status - Indicate your tax status	MO-1040. 3. Military/Nonresident Tax Status - Indicate your tax status					
3. Military/Nonresident Tax Status - Indicate your tax status below and complete Part C - Missouri Income Percentage. Missouri Home of Record I did not at any time during the tax year 2023 maintain a	3. Military/Nonresident Tax Status - Indicate your tax status below and complete Part C - Missouri Income Percentage. Missouri Home of Record I did not at any time during the tax year 2023 maintain a					
3. Military/Nonresident Tax Status - Indicate your tax status below and complete Part C - Missouri Income Percentage. Missouri Home of Record I did not at any time during the tax year 2023 maintain a permanent place of abode in Missouri, nor did I spend more	3. Military/Nonresident Tax Status - Indicate your tax status below and complete Part C - Missouri Income Percentage. Missouri Home of Record I did not at any time during the tax year 2023 maintain a permanent place of abode in Missouri, nor did I spend more					
3. Military/Nonresident Tax Status - Indicate your tax status below and complete Part C - Missouri Income Percentage. Missouri Home of Record I did not at any time during the tax year 2023 maintain a	3. Military/Nonresident Tax Status - Indicate your tax status below and complete Part C - Missouri Income Percentage. Missouri Home of Record I did not at any time during the tax year 2023 maintain a permanent place of abode in Missouri, nor did I spend more than 30 days in Missouri during the year. I did maintain a					
3. Military/Nonresident Tax Status - Indicate your tax status below and complete Part C - Missouri Income Percentage. Missouri Home of Record I did not at any time during the tax year 2023 maintain a permanent place of abode in Missouri, nor did I spend more than 30 days in Missouri during the year. I did maintain a permanent place of abode in the state of	3. Military/Nonresident Tax Status - Indicate your tax status below and complete Part C - Missouri Income Percentage. Missouri Home of Record I did not at any time during the tax year 2023 maintain a permanent place of abode in Missouri, nor did I spend more than 30 days in Missouri during the year. I did maintain a permanent place of abode in the state of					
3. Military/Nonresident Tax Status - Indicate your tax status below and complete Part C - Missouri Income Percentage. Missouri Home of Record I did not at any time during the tax year 2023 maintain a permanent place of abode in Missouri, nor did I spend more than 30 days in Missouri during the year. I did maintain a permanent place of abode in the state of Non-Missouri Home of Record	3. Military/Nonresident Tax Status - Indicate your tax status below and complete Part C - Missouri Income Percentage. Missouri Home of Record I did not at any time during the tax year 2023 maintain a permanent place of abode in Missouri, nor did I spend more than 30 days in Missouri during the year. I did maintain a permanent place of abode in the state of Non-Missouri Home of Record					
3. Military/Nonresident Tax Status - Indicate your tax status below and complete Part C - Missouri Income Percentage. Missouri Home of Record I did not at any time during the tax year 2023 maintain a permanent place of abode in Missouri, nor did I spend more than 30 days in Missouri during the year. I did maintain a permanent place of abode in the state of	3. Military/Nonresident Tax Status - Indicate your tax status below and complete Part C - Missouri Income Percentage. Missouri Home of Record I did not at any time during the tax year 2023 maintain a permanent place of abode in Missouri, nor did I spend more than 30 days in Missouri during the year. I did maintain a permanent place of abode in the state of Non-Missouri Home of Record					
3. Military/Nonresident Tax Status - Indicate your tax status below and complete Part C - Missouri Income Percentage. Missouri Home of Record I did not at any time during the tax year 2023 maintain a permanent place of abode in Missouri, nor did I spend more than 30 days in Missouri during the year. I did maintain a permanent place of abode in the state of Non-Missouri Home of Record I resided in Missouri during 2023 solely because my spouse.	3. Military/Nonresident Tax Status - Indicate your tax status below and complete Part C - Missouri Income Percentage. Missouri Home of Record I did not at any time during the tax year 2023 maintain a permanent place of abode in Missouri, nor did I spend more than 30 days in Missouri during the year. I did maintain a permanent place of abode in the state of Non-Missouri Home of Record I resided in Missouri during 2023 solely because my spouse					

7	Worksheet for Missouri Source Income								
			Federal Form		Yourself or	Spous	e (On A		
		Adjusted Gross	1040 or Federal Form 1040-SR		One Income Filer		ed Return)		
		•	Line No.		Missouri Sources		i Sources		
		Income Computations			wissouri Sources	Missour	Sources		
	٨	Marca calarias tipo eta	1z	Α	. 00	Α	. 00		
	A.	Wages, salaries, tips, etc.	2b	В	. 00	В	. 00		
	В.	Taxable interest income.	3b	С	. 00	С	. 00		
	C.	Dividend income		D	. 00	D	. 00		
	D.	State and local income tax refunds (from schedule 1, part 1)	1 00	E	. 00	E	. 00		
	E.	Alimony received (from schedule 1, part 1)	2a	F		F			
	F.	Business income or (loss) (from schedule 1, part 1)	3	_	. 00		. 00		
	G.	Capital gain or (loss)	7	G	. 00	G	. 00		
	Н.	Other gains or (losses) (from schedule 1, part 1)	4	H	. 00	H	. 00		
m	I.	Taxable IRA distributions	4b		. 00	1	. 00		
Part B	J.	Taxable pensions and annuities	5b	J	. 00	J	. 00		
<u>a</u>	K.	Rents, royalties, partnerships, S corporations, etc. (from schedule 1, part 1)	5	K	. 00	K	. 00		
	L.	Farm income or (loss) (from schedule 1, part 1)	6	L	. 00	L	. 00		
	M.	Unemployment compensation (from schedule 1, part 1)	7	M	. 00	M	. 00		
	N.	Taxable social security benefits	6b	N	. 00	N	. 00		
	Ο.	Other income (from schedule 1, part 1)	9	0	. 00	0	. 00		
	Р.	Total - Add Lines A through O		Р	. 00	Р	. 00		
	Q.	Minus: federal adjustments to income	10	Q	. 00	Q	. 00		
	R.	SUBTOTAL (Line P - Line Q) If no modifications to income,							
		enter this amount on Part C, Line 1	11	R	. 00	R	. 00		
	S.	Missouri modifications - additions to federal adjusted gross income							
	-	(Missouri source from Form MO-1040, Line 2)		S	. 00	S	. 00		
	т	Missouri modifications - subtractions from federal adjusted gross income							
	٠.	(Missouri source from Form MO-1040, Line 4)		Т	. 00	Т	. 00		
	11	MISSOURI INCOME (Missouri sources) Line R plus Line S, minus							
	Ο.	Line T. Enter this amount on Part C, Line 1		U	. 00	U	. 00		
		Line 1. Line this amount on Fart O, Line 1			• • • • • • • • • • • • • • • • • • • •				
Missouri Income Percentage									
			ourself or	Spou	ise				
				One	Income Filer	(On A Combin	ned Return)		
	1.	Missouri Income - Enter wages, salaries, etc. from Missouri. (You mus	t 🗆			1			
		file a Missouri return if the amount on this line is more than \$600)	434		. 00 15	8	. 00		
		,							
ပ	2.	Taxpayer's total adjusted gross income (from Form MO-1040, Lines 5Y							
Part C		and 5S or from your federal form if you are a military nonresident and yo	ou 🗆						
а.		are not required to file a Missouri return)	2Y		. 00 29	8	. 00		
	3.	Missouri Income Percentage - Divide Line 1 by Line 2. If greater than							
		100%, enter 100%. (Round to a whole percent such as 91% instead of							
		90.5% and 90% instead of 90.4%. However, if percentage is less than							
		0.5%, use the exact percentage.) Enter percentage here and on Form							
		MO-1040, Lines 32Y and 32S	3Y		<u></u> % 39	3	%		
	Un	der penalties of perjury, I declare that I have examined this form and to	the best of m	ıy kn	owledge and believe it is	true, correct, a	nd complete.		
		claration of preparer (other than taxpayer) is based on all information of		e has	s any knowledge. As prov	rided in Chapte	r 143, RSMo,		
4	аp	penalty of up to \$500 shall be imposed on any individual who files a friv							
ture	Sig	gnature	Date (MM/I	DD/YY)					
Signature									
Sig									
	Spouse's Signature (if filing combined, BOTH must sign)				Date (MM/I	Date (MM/DD/YY)			

If yes, visit <u>dor.mo.gov/military/</u> to see the services and benefits we offer to all eligible military individuals. A list of all state agency resources and benefits can be found at <u>veteranbenefits.mo.gov/state-benefits/</u>.

Part A, Line 1: Nonresidents of Missouri

If you are a Missouri nonresident and had Missouri source income, complete Part A, Line 1, Part B, and Part C. Attach a copy of your federal return, Form(s) W-2 and 1099 and this form to your Missouri return.

If you performed 'remote work' for a Missouri employer outside of Missouri during 2023, this income is not taxable to Missouri. Check the Remote Work box under Part A, Line 1, and complete Part B and C.

Part A, Line 2: Part-Year Resident

If you were a Missouri part-year resident with Missouri source income and income from another state, you may use Form MO-NRI or Form MO-CR, whichever is to your benefit. When using Form MO-NRI, complete Part A, Line 2, Part B, and Part C. Missouri source income includes any income (pensions, annuities, etc.) that you received while living in Missouri. Attach a copy of your federal return, Form(s) W-2 and 1099 and this form to your Missouri return.

If you performed 'remote work' for a Missouri employer outside of Missouri during 2023, the portion of income earned while working outside Missouri is not taxable to Missouri. Check the Remote Work box under Part A. Line 2, and complete Part B and C.

Part A, Line 3: Military Nonresident Tax Status

Missouri Home of Record - If you have a Missouri home of record and you:

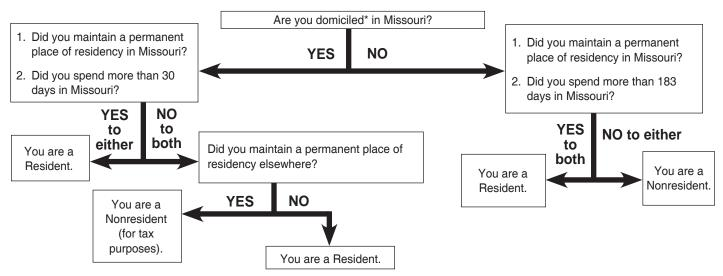
- a) Did not have any Missouri income other than military income, were not in Missouri for more than 30 days, did not maintain a home in Missouri during the year, but did maintain living quarters elsewhere, you qualify as a nonresident for tax purposes. Complete Part A, Line 3 and enter "0" on Part C, Line 1.
- b) Did have Missouri income other than military income, were in Missouri for more than 30 days or maintained a home in Missouri during the year, you cannot use this form. You must file Form MO-1040 because 100 percent of your income is taxable, including your military income. **Do not complete this form.**
- c) Did not have Missouri income other than military income but spent more than 30 days in Missouri or maintained a home in Missouri during the year, you must file Form MO-1040 because 100 percent of your income is taxable, including your military income. **Do not complete this form.**
- d) Are married to a Missouri resident, who is not in the military, but lives with you outside of Missouri on military orders, you may use Form MO-NRI to calculate your Missouri income percentage. However, any income earned by your spouse is taxable to Missouri. Your spouse is not eligible to complete Form MO-NRI.

Military Nonresident Stationed in Missouri - If you are a military nonresident, stationed in Missouri and you:

- a) Earned non-military income while in Missouri You must file Form MO-1040. Complete Part A, Line 3, Part B and Part C. The nonresident military pay should be subtracted from your federal adjusted gross income using Form MO-A, Part 1, Line 11, as a "Military (nonresident)" subtraction.
- b) Only had military income while in Missouri You may complete a Military No Return Required Form online at <a href="mayer-motor

Note: If you file a joint federal return, you **must** file a combined Missouri return (regardless of whom earned the income). Complete each column of Part B and Part C of this form. Do not combine incomes for you and your spouse.

Use this diagram to determine if you or your spouse are a RESIDENT OR NONRESIDENT



^{*}Domicile (Home of Record) - The place an individual intends to be his or her permanent home; a place that he or she intends to return whenever absent. A domicile, once established, continues until the individual moves to a new location with the true intention of making his or her permanent home there. An individual can only have one domicile at a time.



Department Use Only			
(MM/DD/YY)			

Attach to Form MO-1040. The Federal Return must also be attached to your MO-1040 or your claim will be denied.

To claim this credit, you must be a resident individual with a filing status of single, head of household, qualifying widow(er), or married filing combined, and who is allowed a Federal Earned Income Credit (EIC) on their federal return.

	Social Security Number			Spouse's Social S	Security N	Number		
]-[-		
	First Name	M.I.	Last Name					
	Spouse's First Name	M.I.	Spouse's Las	t Name				
	1. Did you qualify for the Federal Earned Income Cre	edit (EIC) on Federal Fo	orm 1040 or 10405	SR?			
	Yes - Continue to calculate your Missouri	Working	Family Tax Cr	edit.				
	No - STOP. You do not qualify for the Miss	ouri Wo	rking Family Ta	x Credit.				
	2. Are you a married taxpayer whose filing status is r	married 1	iling separately	<i>ı</i> ?				
	Yes - STOP. You do not qualify for the Mis	ssouri W	orking Family	Γax Credit.				
ns	No - Continue to calculate your Missouri W	orking F	amily Tax Cred	dit.				
icatio	3. Do you have investment income equal to or greate	er than \$	4,050 (see ins	ructions)?				
Qualifications	Yes - STOP. You do not qualify for the Mi	ssouri W	orking Family	Tax Credit.				
_	No - Continue to calculate your Missouri W	orking F	amily Tax Cre	dit.				
	4. Qualifying Children listed on your Federal Schedu	le EIC.						
	Name of Qualifying Child	Ch	ild's Social Se	curity Number		Child's Da	ate of Birth (MM/D	D/YYYY)
					I			
	5. Federal Earned Income Credit (EIC) from Federal	Form 10	040 or 1040-SF	R, Line 27			5	. 00
	6. Multiply Line 5 by 10% and enter the result						6	. 00
Credit Amount	7. Total Tax from Form MO-1040, Line 36						7	. 00
dit An								
Cre	Add Line 42 and Line 43 from Form MO-1040 and	enter the	result				8	. 00
	9. Subtract Line 8 from Line 7, if less than 0, enter 0						9	. 00
	10 Enter the smaller amount of Line 6 or Line 9 here and	d on Forn	n MO-1040, Lin	∋ 44			10	. 00

Form MO-WFTC (Revised 11-2023)

This form, your Federal Return, and your Federal Schedule EIC must be attached with your MO-1040.

Visit dor.mo.gov/taxation/individual/tax-types/income/ for additional information.

Ever served on active duty in the United States Armed Forces?

If yes, visit <u>dor.mo.gov/military/</u> to see the services and benefits we offer to all eligible military individuals. A list of all state agency resources and benefits can be found at <u>veteranbenefits.mo.gov/state-benefits/</u>.

Information to Complete Form MO-WFTC

The Missouri Working Family Tax Credit is equal to 10% of your Federal Earned Income Credit for tax year 2023. The credit cannot be refunded and cannot be carried forward to a subsequent tax year. The credit is applied to your income tax liability after the application of other tax credits (Property Tax Credit and Miscellaneous Tax Credits). You must be a resident individual with a filing status of single, head of household, qualifying widow(er), or married filing combined, who is allowed a Federal Earned Income Credit (EIC) on your Federal Form 1040 or Form 1040SR. Your investment income cannot exceed \$4,050. A qualifying child must not be taken into account in determining this credit if the taxpayer does not include the name, date of birth, and social security number of the qualifying child with the return for the tax year. The Federal Return must be attached to your MO-1040 to qualify.

Qualifications

Line 1: If you were not entitled to an Earned Income Credit on your Federal Return, you do not qualify for the credit.

Line 2: You must have the filing status of single, head of household, qualifying widow(er), or married filing combined to qualify for the credit.

Line 3: If your investment income is more than \$4,050, you do not qualify for the credit. To find your investment income, add the following amounts from Federal Form 1040 or 1040SR:

- tax-exempt interest (from Line 2a of Federal Form 1040 or 1040SR);
- · taxable interest (from Line 2b of Federal Form 1040 or 1040SR);
- ordinary dividends income (from Line 3b Federal Form 1040 or 1040SR);
- capital gain net income (from Line 7 of Federal Form 1040 or 1040SR) if more than zero.

Note: Do not use the above calculation of investment income if, for this tax year, you filed federal Forms 4797, Schedule E of the Form 1040, or Form 8814, or if you reported income from the rental of personal property not used in a trade or business, or if you have income or loss from a passive activity. Instead, complete and attach Worksheet 1 of the IRS Publication 596 (2023). If Line 14 of Worksheet 1 exceeds \$4,050, you do not qualify for the credit.

Line 4: Enter the name, social security number, and birthdate of qualifying child(ren).

Credit Amount

Line 5: Enter the amount you claimed for your Federal Earned Income Credit from Federal Form 1040 or Form 1040SR, Line 27.

Line 6: Multiply Line 5 by 10 percent and enter the result.

• Example: $$500 \times 0.10 = 50

Line 7: Enter the amount of your total tax from your MO-1040, Line 36.

Line 8: Add Lines 42 and 43 from your MO-1040 and enter the result. If nothing on Lines 42 or 43, leave blank.

Line 9: Subtract Line 8 from Line 7 and enter the result. If the result is less than 0, enter 0.

Line 10: Enter the smaller of Line 6 or Line 9 on Line 10, and on your Form MO-1040, Line 44.

Federal Privacy Act Notice

Section 143.961, RSMo, authorizes the Department to require the reporting of information deemed necessary to enforce the income tax law of the state of Missouri. 42 U.S.C. Section 405(c)(2)(C) authorizes the states to require taxpayers to provide social security numbers. The Department uses your social security number and the other social security numbers provided on this form to identify you, the individuals you claim to be qualifying children on this form, to process your income tax return(s) and claim for this credit, to determine the correct amount of credit, to determine and collect the correct amount of income tax, to ensure you are complying with the income tax laws, and, where permitted or required by law, to exchange tax information with the Internal Revenue Service, other states, other state agencies, and the Multistate Tax Commission (see Chapters 32, 143, and 610, RSMo). If you are seeking the tax credit identified on this form, it is mandatory that you provide your social security number and the social security numbers of any individuals you claim to be qualifying children on this form. Failure to provide your social security number or the social security numbers of the individuals you claim to be qualifying children may delay the Department's processing of this form or your return, may result in additional request(s) to you from the Department, and may result in the complete or partial denial of this tax credit.



Social Security Num	ber	
_	_	
Spouse's Social Sec	urity Number	
_	_	

Complete this worksheet and attach it, along with proof of premiums paid, to Form MO-1040 if you included health insurance premiums paid as an itemized deduction or had health insurance premiums withheld from your social security benefits.

If you had premiums withheld from your social security benefits, complete Lines 1 through 4 to determine your taxable percentage of social security income and the corresponding taxable portion of your health insurance premiums included in your taxable income.

1.	Enter the amount from Federal Form 1040 or Federal Form 1040-SR, Line your total health insurance premiums paid	•	nter	1	. 00
2.	Enter amount from Federal Form 1040 or Federal Form 1040-SR, Line 6b			2	. 00
3.	Divide Line 2 by Line 1			3]%
		Yourself (Y)		Spouse (S)	
4.	Enter the health insurance premiums withheld from your social security income	4Y	. 00	48	. 00
5.	Multiply the amounts on Line 4Y and 4S by the percentage on Line 3	5Y	. 00	5\$. 00
6.	Enter the total of all other health insurance premiums paid, which were not included on 4Y or 4S	6Y	00	6S	00
7.	Add the amounts from Lines 5 and 6	7Y	00	78	. 00
8.	Add the amounts from Lines 7Y and 7S			8	. 00
9.	Divide Line 7Y and 7S by the total found on Line 8. If you itemized on your federal return and your federal itemized deductions included		_		
	health insurance premiums as medical expenses, go to Line 10. If not, go to Line 15	9Y	%	98	%
10.	Enter the amount from Federal Schedule A, Line 1			10	. 00
11.	Enter the amount from Federal Schedule A, Line 4			11	00
12.	Divide Line 11 by Line 10 (round to full percent)			12	%
13.	Multiply Line 8 by percent on Line 12			13	00
14.	Subtract Line 13 from Line 8			14	
15.	Enter your federal taxable income from Federal Form 1040 or Federal Form	n 1040-SR, Line 15		15	. 00
16.	If you itemized on your federal return and completed Lines 10 through 14 a Line 14 or Line 15, whichever is less. If not, enter the amount from Line 8 or	•		16	. 00
17.	Multiply Line 16 by the percentage on Line 9Y and Line 9S. Enter the amounts on Line 17Y and 17S of this worksheet on Line 13	17Y	00	178	00



Department Use Only		
(MM/DD/YY)		

		This form must be attached to Form MO-10	040.			
Soci	al Se	ecurity Number		Date of Birth (MM/DD/YYYY)		
First	Nam	ne I	M.I.	Last Name		
Spo	use's	Social Security Number		Spouse's Date of Birth (MM/DD/YYYY)	1	
Spoi	use's	First Name	M.I.	Last Name		
Filing Qualifications		A. 65 years of age or older - You must be a full year real. B. 100% Disabled Veteran as a result of military service. C. 100% Disabled (Attach letter from Social Security A) D. 60 years of age or older and received surviving sports. Select only one filing status. If your filing status on Form M. f married filing combined, you must report both incomes. Single Married - Filing Combined Married failure to provide the required attachment(state).	esider e (Atta Admin buse t 10-10	nt. (Attach Form SSA-1099.) ach letter from Department of Veteral histration or Form SSA-1099.) Denefits (Attach Form SSA-1099.) 40 is head of household, you will see Living Separate for Entire Year	elect single filing sta	
	1.	Enter the amount of income from Form MO-1040, Line 6	3		1	. 00
	2.	Enter the amount of nontaxable social security benefits reminor children before any deductions and the amount of retirement benefits. Attach Form(s) SSA-1099 or RRB-1	2	. 00		
Income	3.	Enter the total amount of pensions, annuities, dividends, rer or interest income not included in Line 1. Include tax exemp Attach Form(s) W-2, 1099, 1099-G, 1099-R, 1099-MISC, 1	t inter	est from MO-A, Part 1, Line 8.	3	. 00
	4.	Enter the amount of railroad retirement benefits (not inclease Attach Form RRB-1099-R (Tier II). Refer to MO-A, Part	uded	in Line 2) before any deductions.	4	. 00
	5.	Enter the amount of veterans payments or benefits before Attach letter from Veterans Affairs. See instructions, MO-			5	. 00



	6.	Enter the total amount received by you, your spouse, and your minor children from: public assistance, Supplemental Security Income (SSI), child support, or Temporary Assistance payments (TA and TANF). Attach a letter from the Social Security Administration that includes the total amount of assistance received if applicable	6 . 00
<u> </u>	7.	Enter the amount of nonbusiness loss(es). You must include nonbusiness loss(es) in your household income (as a positive amount) here. (Include capital loss from Federal Form 1040 or 1040-SR)	7 .00
ontinued	8.	Total household income - Add Lines 1 through 7 and enter the total here	8 .00
Income (continued)	9.	Enter the appropriate amount from the options below	
	10.	Net household income - Subtract Line 9 from Line 8 and enter the amount here	10 . 00
		 If you owned and occupied your home for the entire year and Line 10 is greater than \$30,000, you are not eligible to file this claim. 	
Real Estate or Rent	11.	If you owned your home, enter the total amount of property tax paid for your home, minus special assessments, or \$1,100, whichever is less. Attach a copy of paid real estate tax receipt(s). If your home is on more than five acres or you own a mobile home, attach the Assessor's Certification (Form 948)	11 . 00
Real Est	12.	If you rented, enter the total amount from Certification of Rent Paid (Form(s) MO-CRP), Line 9 or \$750, whichever is less. Attach a completed Verification of Rent Paid (Form 5674). Note : If you rent from a facility that does not pay property tax, you are not eligible for a Property Tax Credit	12 . 00
Credit	13.	Enter the total of Lines 11 and 12, or \$1,100, whichever is less	13
ັ້ວ	14.	Apply Lines 10 and 13 to the chart in the instructions for MO-1040, pages 51-53 to figure your Property Tax Credit. You must use the chart to see how much credit you are allowed. Enter this amount on Form MO-1040, Line 43.	14
		Department Use Only	
	Α	□ к □ R □ U	

This form must be attached to Form MO-1040.



Ever served on active duty in the United States Armed Forces?

If yes, visit <u>dor.mo.gov/military/</u> to see the services and benefits we offer to all eligible military individuals. A list of all state agency resources and benefits can be found at <u>veteranbenefits.mo.gov/state-benefits/</u>.



One Form MO-CRP must be provided for each rental location in which you resided.

Failure to provide landlord information will result in denial or delay of your claim.

1.	Social Security Number Spouse's Social Security Number
	Select this box if related to your landlord. If so, explain.
2.	Name (First, Last)
	Physical Address of Rental Unit (P.O. Box Not Allowed) Apartment Number
	Apartment Number
	City State ZIP Code
3.	Landlord's Name (First, Last)
	Landlard's Street Address (Must be completed)
	Landlord's Street Address (Must be completed) Apartment Number
	City State ZIP Code
4.	Landlord's Phone Number (Must be completed)
_	From: To: 2023 To: 4MM/DD000
5.	Rental Period During Year (MM/DD/YY) (MM/DD/YY) (MM/DD/YY)
6.	Enter your gross rent paid. Attach a completed Verification of Rent Paid (Form 5674). If you received housing
	assistance, enter the amount of rent you paid. Note: If you rent from a facility that does not pay property tax,
	you are not eligible for a Property Tax Credit
7.	Select the appropriate box below and enter the corresponding percentage on Line 7
	A. Apartment, House, Mobile Home, or Duplex - 100% F. Low Income Housing - 100% (Rent cannot exceed 40% of total
	household income.) B. Mobile Home Lot - 100%
	G. Shared Residence – If you shared your rent with relatives or friends
	C. Boarding Home or Residential Care - 50% (other than your spouse or children under 18), select the appropriate
	box based on the additional person(s) sharing rent:
	D. Skilled or Intermediate Care Nursing Home - 45% 1 (50%) 2 (33%) 3 (25%)
	E. Hotel - 100%; if meals are included - 50%
	8
8.	Net rent paid - Multiply Line 6 by the percentage on Line 7
9.	Multiply Line 8 by 20%. Enter amount here and on Line 10 of Form MO-PTC or Line 12 of Form MO-PTS
	23315010001

For Privacy Notice, see instructions.

Form MO-CRP (Revised 12-2023)

Taxation Division
Attach to Form MO-PTC or MO-PTS and
mail to the Missouri Department of Revenue.

Ever served on active duty in the United States Armed Forces? If yes, visit <a href="document-document

Form MO-TC	MISSOURI DEPARTMENT OF REVENUE 2023 Miscellaneous Income Tax Credits

Department Use Only (MM/DD/YY)			
(

Name						
(Last, First)						
Spouse's Na	me [
(Last, First)						
Corporation						
Name						
Missouri Tax						
I.D. Number	l					

- Social Security Number Spouse's Social Security Number Charter Number Federal Employer I.D. Number
- Benefit Number The number is the last six (6) digits of the number located on your Certificate of Eligibility.
 - Example: For benefit, ABC-2018-12345-123456, enter 123456, on Form MO-TC.
- Alpha code The three (3) character code located on the next page
- of this form. Each credit is assigned an alpha code to ensure proper processing of the credit claimed.
- If you are claiming more than 10 credits, attach additional MO-TC(s)
- The sum of the tax credits claimed in Column 1 or Column 2 cannot exceed the applicable tax liability, unless the credit is refundable.

	Benefit Number (See example above)	Alpha Code (3 characters) from the next	Credit Name Each credit will apply against your tax		Yourself Corporation Income Fiduciary	;	• Spouse (on a combined re	turn
	,	page	liability in the order they appear below.		Column 1		Column 2	-
1.				1.		00		00
2.				2.		00		00
3.				3.		00		00
4.				4.		00		00
5.				5.		00		00
6.				6.		00		00
7.				7.		00		00
8.				8.		00		00
9.				9.		00		00
10.				10.		00		00
11.	. Subtotals - add Lines 1	1 through 10		11.		00		00
12.			om Form MO-1040, Line 35Y for yourself and Line 35S for your spouse, or 041, Line 15 or Form MO-PTE, Line 10	12.		00	: 1	00
13.	Line 42; or Form MO-1	041, Line 16;	e 11, Columns 1 and 2. (Enter here and on Form MO-1120, Line 17; Form Mor Form MO-PTE, Line 11.) Line 13 cannot exceed the amount on Line 12, u	ınless	s the		00	
ature	exemption, credit o with respect to the	r abatement i employees w with any co	ury that I employ no illegal or unauthorized aliens as defined under I employ such aliens. I also declare that if I am a business entity, I porking in connection with any contracted services and I do not know intracted services. I am aware of any applicable reporting requirem	artic ingly	cipate in a federal wo y employ any persor	ork a	authorization progra no is an unauthoriz	ram zed

	provisions or decitor resident.					
)	Taxpayer's Signature	Printed Name	Date (MM/DD/YYYY)			
	Spouse's Signature	Printed Name	Date (MM/DD/YYYY)			
			///			

Use this form to claim income tax credits on Form MO-1040, MO-1120, or MO-1041. Attach to Form MO-1040, MO-1120, or MO-1041.

Ever served on active duty in the United States Armed Forces?

If yes, visit dor.mo.gov/military/ to see the services and benefits we offer to all eligible military individuals. A list of all state agency resources and benefits can be found at veteranbenefits.mo.gov/state-benefits/.



Use Column 1 if you are filing:

- . An individual income tax return with a single type filing status; or
- · A corporation income tax or fiduciary return.

If you are filing a combined return and both you and your spouse have income:

- Use Column 1 for yourself and Column 2 for spouse.
- · Both names must be on the credit certificate.

If you are a shareholder or partner claiming a credit, attach a copy of the shareholder listing or Federal Schedule K-1, specifying your percentage and the corporation's percentage of ownership.

Miscellaneous tax credits are administered by various agencies. For more information, forms, and approval to claim these credits, contact the following Departments. Visit dor.mo.gov/tax-credits/ for a description of each credit and more contact information for agencies administering each credit.

Missouri Department of Economic Development

P.O. Box 118, Jefferson City, MO 65102-0118 ded.mo.gov

Alpha		Attach to
Code	Name of Credit and Phone Number	Form MO-TC
BFC	New or Expanded Business Facility - (573) 526-0308	Certificate*
BJI	Brownfield "Jobs and Investment" - (573) 522-8004	Certificate*
CCA	Capitol Complex - Artifact Donation - (573) 522-4216	Certificate*
CCM	Capitol Complex - Monetary Donation -(573) 522-4216	Certificate*
FDA	Family Development Account - (573) 522-4216	Certificate*
FPC	Show-Mo Act/Motion Media - (573)526-2102	Certificate*
HPC	Historic Preservation - (573) 522-8004	Certificate*
MQJ	Missouri Quality Jobs - (573) 526-3285	Certificate*
MWC	Missouri Works Credit - (573) 526-0308	Certificate*
NAC	Neighborhood Assistance - (573) 522-4216	Certificate*
NEZ	New Enhanced Enterprise Zone - (573) 526-3285	Certificate*
RCN	Rebuilding Communities and Neighborhood	
	Preservation Act - (573) 522-8004	Certificate*
REC	Qualified Research Expense - (573) 526-3285	Certificate*
RTC	Remediation - (573) 522-8004	Certificate*
SBI	Small Business Incubator - (573) 526-6708	Certificate*
SEC	Sporting Event Credit - (573) 522-8004	Certificate*
SPC	Sporting Contribution Credit - (573) 522-8004	Certificate*
YOC	Youth Opportunities - (573) 522-4216	Certificate*

Missouri Development Finance Board

P.O. Box 567, Jefferson City, MO 65102-0567 mdfb.org • (573) 751-8479

Alpha		Attach to			
Code	Name of Credit	Form MO-TC			
BEC	Bond Enhancement	Certificate*			
BUC	Missouri Business Use Incentives for Large Scale Development (BUILD)	Certificate*			
DRC	Development Reserve Contribution Credit	Certificate*			
EFC	Export Finance	Certificate*			
IDC	Infrastructure Development	Certificate*			

Missouri Housing Development Commission

920 Main Street, Suite 1400, Kansas City, MO 64105 <u>mhdc.com</u>

Alpha		Attach to			
Code	Name of Credit and Phone Number	Form MO-TC			
AHC	Affordable Housing Assistance - (816) 759-6878	Certificate*			
LHC	Missouri Low Income Housing - (816) 759-6878	Allocation Schedule			

Missouri Department of Health and Senior Services

P.O. Box 570, Jefferson City, MO 65102-0570 health.mo.gov

Alpha Code	Name of Credit and Phone Number	Attach to Form MO-TC
MPT	Medical Preceptorship	Certificate*
SCT	Shared Care - (573) 751-4842	Must Register Each
		Year With Division of
		Senior and Disability
		Services - Attach
	2300000001	Form MO-SCC

Pursuant to <u>Section 105.1500, RSMo.</u> the Department of Revenue is prohibited from requiring any entity exempt from federal income tax under Section 501(c) of the Internal Revenue Code, or any individual, to provide the Department with any list, record, register, registry, roll, roster, or other compilation of data of any kind that directly or indirectly identifies a person as a member, supporter, volunteer of, or donor of financial or nonfinancial support to, any entity exempt from federal income tax under Section 501(c) of the Internal Revenue Code. Nothing in this form should be read or understood as a requirement that you provide any such information. Notwithstanding any publication, webpage, form, instruction, regulation, or statement shared by the Department, you are not required to include such information on this form. If you encounter any technical difficulty in submitting this form without including information that you believe is protected by Section 105.1500, RSMo, feel free to contact the Department by email at corporate@dor.mo.gov or by phone at 573-751-4541.

Missouri Department of Revenue

P.O. Box 2200, Jefferson City, MO 65105-2200 <u>taxcredit@dor.mo.gov</u> • (573) 751-3220

Alpha		Attach to
ATC	Name of Credit Adoption Tax Credit	Form MO-TC Form ATC, and
70	, aspiron van evean	Federal Form 8839
BFT	Bank Franchise Tax	Form INT-2, INT-2-1
BPT	Biodiesel Producer	Form 5875
BRD	Biodiesel Retailer and Distributor	Form 5879
BTC	Bank Tax Credit for S Corporation	Form BTC, INT-3,
		2823, INT-2, Fed. K-1
CFC	Champion for Children	Form CFC
DAC	Disabled Access	Federal Form 8826 and Form MO-8826
DAT	Residential Dwelling Accessibility	Form MO-DAT
ERD	Ethanol Retailer and Distributor	Form 5885
FPT	Food Pantry Tax	Form MO-FPT
SHC	Self-Employed Health Insurance	Form MO-SHC
SSC	Public Safety Officer Surviving Spouse	Form MO-SSC
SPA	SALT Parity	Pass Through Entity
		Report

Missouri Agricultural and Small Business Development Authority

P.O. Box 630, Jefferson City, MO 65102-0630 <u>agriculture.mo.gov</u> • (573) 751-2129

Alpha		Attach to
Code	Name of Credit	Form MO-TC
APU	Agricultural Product Utilization Contributor	Certificate*
FFC	Family Farms Act	Certificate*
MPF	Meat Processing Facility Investment Tax Credit	Certificate*
NGC	New Generation Cooperative Incentive	Certificate*
QBC	Qualified Beef	Certificate*
SAC	Specialty Agriculture Crops Loan	Certificate*
UFT	Urban Farms	Certificate*

Missouri Department of Natural Resources

P.O. Box 176, Jefferson City, MO 65102-0176

dnr.mo.gov

Alpha		Attach to
Code	Name of Credit and Phone Number	Form MO-TC
WEC	Processed Wood Energy - (573) 751-6981	Certificate*

Missouri Department of Social Services

P.O. Box 1082, Jefferson City, MO 65102-1082 dss.mo.gov/dfas/taxcredit/index.htm • (573) 751-7533

Alpha		Attach to
<u>Code</u>	Name of Credit	Form MO-TC
DBC	Diaper Bank	Certificate*
DDC	Developmental Disability Care Provider	Certificate*
DVC	Shelter for Victims of Domestic Violence	Certificate*
MHC	Maternity Home	Certificate*
PRC	Pregnancy Resource	Certificate*
RTA	Residential Treatment Agency	Certificate*
SCH	School Children Health and Hunger	Certificate*

Missouri State Treasurer's Office

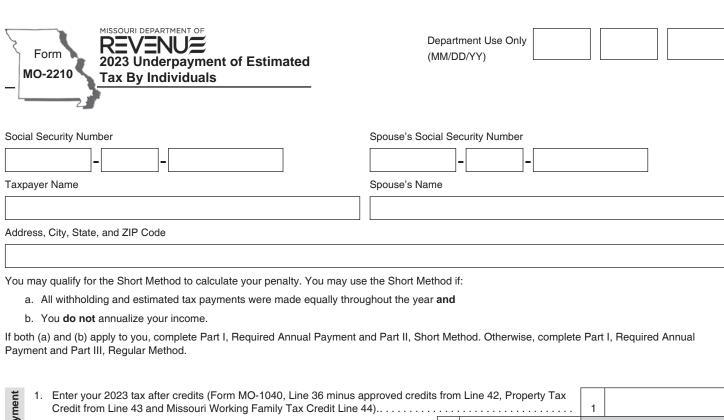
P.O. Box 210, Jefferson City, MO 65101 <u>mo.scholars@treasurer.mo.gov</u> • (573) 751-8533

 Alpha
 Attach to

 Code
 Name of Credit
 Form MO-TC

 MES
 MO Scholars
 Receipt

* Must be approved by the issuing agency Individuals with speech or hearing impairments may call TTY (800) 735-2966 or fax (573) 522-1762.



ment	1.	Enter your 2023 tax after credits (Form MO-1040, Line 36 minus approved credits Credit from Line 43 and Missouri Working Family Tax Credit Line 44)	- 1			
al Pay	2.	Multiply Line 1 by 90% (66 2/3% for qualified farmers)	2			
Annu	3.	3. Withholding Taxes - Do not include any estimated tax payments on this line			. 3	
uired	4. Subtract Line 3 from Line 1. If less than \$500, stop here; do not complete or file this form. You do not owe the penalty					
- Requir	5.	5. Enter the tax shown on your 2022 tax return. If you did not file a 2022 Missouri return or only filed a Property Tax Credit Claim, skip line 5 and enter the amount from Line 2 on Line 6				
Part	6. Required Annual Payment - Enter the smaller of Line 2 or Line 5 (Note: If Line 3 is equal to or more than Line 6, stop here; you do not owe the penalty. Do not file Form MO-2210).				. 6	

	7.	Enter the amount, if any, from Line 3 above	7		_	
	8.	Enter the total amount, if any, of 2023 estimated tax payments you made	8			
thod	9.	Add Lines 7 and 8			9	
OLT IME	10.	Total Underpayment for Year - Subtract Line 9 from Line 6. If zero or less, stop I penalty. Do not file Form MO-2210	10			
- N	11.	Multiply Line 10 by 0.04840	11			
Far	12. If the amount on Line 10 was paid on or after 04/15/24, enter 0 (zero). If the amount on Line 10 was paid before 04/15/24, make the following computation to find the amount to enter on Line 12.					
		Amount on Number of days paid Line 10 X before 04/15/24 X 0.000	2459	9	12	
	13.	Penalty - Subtract Line 12 from Line 11. Enter result here and on Form MO-1040,	Line	55	13	

Part II Instructions - Short Method

- A. **Purpose of the Form** Use this form to determine whether your income tax was sufficiently paid throughout the year by withholding or by estimated tax payments. If it is not, you may owe a penalty on the underpaid amount.
- B. **Short Method** You may qualify for the Short Method to calculate your penalty if all withholding and estimated tax payments were made equally throughout the year and you do not annualize your income.

If you do not qualify to use the Short Method, you must use the Regular Method.

,	Secti	on A - Figure Your Underpayment					
		mplete Lines 14 through 19. If you meet any of the exceptions directly to Line 20.	(see instruction D) to	o the penalty for all c	quarters, o	mit Lines 1	14 through 19 and
	14.	Required annual payment (Enter payment as computed on Pa	art I, Line 6)			14	
			April 15, 2023	Due Dates o June 15, 2023		ents 5, 2023	Jan. 15, 2024
			71011110, 2020	04110 10, 2020	Copt. 1	0, 2020	Jun. 10, 2024
	15.	Required installment payments (See Instructions)					
	16.	Estimated tax paid					
	17.	Overpayment of previous installments					
	18.	Total payments					
	19.	Underpayment of current installment					
-	19a.	Overpayment of current installment					
-	19b.	Underpayment of previous installments					
-	19c.	Total overpayment					
-	19d.	Total underpayment					
5 5	Secti	on B - Exceptions To The Penalty					
	See	e instruction D - For special exceptions see instruction I for service	ce in a "combat zone"	, and instruction J for	farmers.		
<u> </u>		Total amount paid and withheld from January 1 through the installment date indicated					
neau	21.	Exception No. 1 - prior year's tax	25% of 2022 Tax	50% of 2022 Tax	75% of 2	2022 Tax	100% of 2022 Tax
		2022 tax	25% of Tax	50% of Tax	75%	of Tax	100% of Tax
ם	22.	Exception No. 2 - tax on prior year's income using 2023 rates and exemptions	23/0 01 141	3070 01 142	7070	or rax	10070 01 141
		rates and exemptions	22.5% of Tax	45% of Tax	67.5%	of Tax	
	23.	Exception No. 3 - tax on annualized 2023 income					
			90% of Tax	90% of Tax	90%	of Tax	
	24.	Exception No. 4 - tax on 2023 income (See Instructions)					
,	Secti	on C - Figure the Penalty					
	Cor	mplete Lines 25 through 29					1
	25.	Amount of underpayment					
	26.	Date of payment, due date of installment, or April 15, 2024, whichever is earlier.					
	27a.	Number of days between the due date of installment, and					
		either date of payment, the due date of the next installment, or December 31, 2023, whichever is earlier					
	27b.	Number of days from January 1, 2024 or installment date					
	28a.	to date of payment or April 15, 2024					
	28b.	Line 25 for the number of days shown on Line 27a					
		Line 25 for the number of days shown on Line 27b					
		Total Penalty (Line 28a plus Line 28b)		Indorpovment of C-1	mated Tax		
	29.	Total amount on Line 28c. Show this amount on Line 55 of F Penalty". If you have an underpayment on Line 54 of Form N					
		the amount equal to the total of Line 54 and the penalty amo	ount on Line 55. If yo	u have an overpaym			

Note: If this form is not filed with Form MO-1040, attach check or money order payable to "Department of Revenue" and mail.

Taxation Division P.O. Box 329 Jefferson City, MO 65107-0329 E-mail: income@dor.mo.gov (For inquiry and correspondence)

E-mail: incometaxprocessing@dor.mo.gov

(For submission of Individual Income Tax and Property Tax Credit return)

Part III Instructions - Regular Method

- A. **Purpose of the Form** Use this form to determine whether your income tax was sufficiently paid throughout the year by withholding or by estimated tax payments. If it is not, you may owe a penalty on the underpaid amount.
- B. **Filing an Estimated Tax Payment and Paying the Tax for Calendar Year Taxpayers** -If you file returns on a calendar year basis and are required to file Form MO-1040ES, you are generally required to file an estimated tax payment by April 15, and to pay the tax in four installments. If you are not required to file an estimated tax payment until later in the year because of a change in your income or exemptions, you may be required to pay fewer installments. The chart below shows the due date for the estimated tax payments and the maximum number of installments required for each.

Period Requirements First Met	Due Date of Estimated Tax Payments	Maximum Number of Installments Required
Between Jan. 1 and Apr. 1	April 15	4
Between Apr. 2 and Jun. 1	June 15	3
Between Jun. 2 and Sept.1	Sept. 15	2
After Sept. 1	Jan. 15	1

When the due date falls on a Saturday, Sunday, or legal holiday, the estimated tax payment will be considered timely if filed on the next business day.

- C. **Fiscal Year Taxpayers** Fiscal year taxpayers should substitute for the due dates above, the 15th day of the first and last months of the second quarter of your fiscal year; the 15th day of the last month of the third quarter; and the 15th day of the first month of your next fiscal year.
- D. **Exception to the Penalty** You will not be liable for a penalty if your 2023 tax payments (amounts shown on Line 20) equal or exceed any amount determined for the same period under the following exception provisions. You may apply a different exception to each underpayment. Please enclose a separate computation page for each payment. If one of the exceptions apply, complete Lines 15 through Line 29.

The percentages shown on Lines 21, 22, and 23, for the April 15, June 15, and Sept. 15 installment dates, are for calendar year taxpayers required to pay installments on four dates.

Exception 1 - Prior Year's Tax - This exception applies if your 2023 tax payments equal or exceed the tax shown on your 2022 tax return. The 2022 return must cover a period of 12 months and show a tax liability.

Exception 2 - Tax on Prior Year's Income using 2023 Rates and Exemptions - This exception applies if your 2023 tax withheld and estimated tax payments equal or exceed the tax that would have been due on your 2022 income if you had computed it at 2023 rates. To determine if you qualify for this exception, use the other facts and law applicable to your 2022 return.

Exception 3 - Tax on Annualized 2023 Income - This exception applies if your 2023 tax payments equal or exceed 90 percent of the tax on your annualized taxable income for periods from the first of the year to the end of the month preceding that month in which an installment is due. To annualize your taxable income, follow these four steps.

- (a) Figure your adjusted gross income minus itemized deductions from the first of your tax year up to and including the month prior to that month in which an installment is due; or, if you use the standard deduction, figure your adjusted gross income for that period.
- (b) Divide the result of step (a) by the number of months in your computation period.
- (c) Multiply the result of step (b) by 12.
- (d) Subtract the deduction for federal tax and, if you did not itemize, subtract the standard deduction. The result is your annualized taxable income.

Exception 3 may not be used for the fourth installment period.

Example I (Combined return)

1.	Wages, received during January through March	\$16,000
2.	Self-employment income during January through March	\$14,000
3.	Adjusted gross income	\$30,000
4.	Annualized income (\$30,000 ÷ 3 x 12)	\$120,000
5.	Minus:	
	(a) Standard deduction	\$27,700
6.	Annualized taxable income	\$92,300
7.	Income Tax (from Missouri tax chart)	\$4,385
8.	Required installment of the estimated payment based on annualized income (\$4,385 x 22.5%)	\$987

If your tax withheld and estimated tax payment for the first installment period of 2023 were at least \$987 (22.5 percent of \$4,385), you do not owe a penalty for that period.

Exception 4 - Tax on Income Over the First, Second, and Third Quarters - This exception applies if your 2023 tax payments equal or exceed 90 percent of the tax on your taxable income for periods starting from the first of the year to the end of the month preceding that in which an installment is due. This exception does not apply to the fourth quarter. To determine if this exception applies for the first three quarters, figure your taxable income from January 1, 2023, to the end of the month preceding that month in which an installment is due. Then compute your tax on that amount as though it represented your taxable income for 2023.

Example II (Combined return using standard deduction)

(1)	(2)	(3)	(4)	(5)
Computation Period	<u>Income</u>	<u>Tax</u>	90 percent of Tax	Tax Withheld
Jan. 1 to March 31	\$30,000	\$22	\$20	\$21
Jan. 1 to May 31	\$60,000	\$1,415	\$1,273	\$1,344
Jan. 1 to Aug. 31	\$90,000	\$4,271	\$3,844	\$4,057

Since the amounts in column (5) are greater than those in column (4) for each of the first three computation periods, there is no penalty for the first two installment periods.

- E. **Figure the Addition to Tax** For Line 27a, enter the number of days from the due date of payment or December 31, 2023, whichever is earlier. If the payment date on Line 26 is December 31, 2023, or later and the due date of the installment is April 15, 2023, then enter 260 days; for June 15, 2023, enter 199 days; and for September 15, 2023, 107 days.
- F. Tax Withheld You may consider an equal part of the income tax withheld during the year as paid on each required installment date, unless you establish the dates on which the withholding occurred and consider it paid on those dates.
- G. Overpayment Apply as credit against the next installment any installment overpayment shown on Line 19a that is greater than all prior underpayments.
- H. **Installment Payments** If you made more than one payment for any installment, enclose a separate computation for each payment. If you filed your return and paid the balance of tax due on or before January 31, 2024, consider the balance paid as of January 15, 2024.
- I. Exception from the Addition to Tax for Service in a Combat Zone You may be exempt from a penalty for underpayment of estimated tax if you served in the U.S. Armed Forces in an area designated by the President as a combat zone under conditions which qualified you for hostile fire pay. If you are exempt for this reason, write on Line 19, for the applicable installment dates, "Exempt, combat zone."
- J. Farmers If (1) your Missouri gross income from farming is at least two-thirds of your total Missouri gross income and (2) you filed a Missouri Individual Income Tax Return and paid tax on or before March 1, 2024, you are exempt from charges for underpayment of estimated tax. If so, write on Line 1, "Exempt, farmer".
 - If you meet this gross income test but did not file a return or pay the tax when due, complete this form with respect to the last quarter only. Qualified farmers would enter all of Line 14 in the fourth quarter and calculate the appropriate underpayment.

Line-by-Line Instructions

Complete Lines 15 through 19d for each installment period, then complete Lines 25 through 29.

- 14. Enter the required annual payment, as computed on Part I, Line 6.
- 15. Divide the required annual payment (Line 14) by the number of required installments. If the estimated tax was the result of a change in income or exemptions during the year, you may require fewer installments. Otherwise, divide the required annual payment by four and place the amount in each column. (See instructions for farmers.)
- 16. Enter the amount of tax paid during the installment period. The tax withheld throughout the year may be considered as paid in four equal parts on the due date of the installment, unless a different date is established.
- 17. Enter the amount, if any, of overpayment reported on Line 19c from the previous installment period.
- 18. Enter the sum of Line 16 and Line 17.
- 19. If the amount on Line 15 is greater than the amount on Line 18, enter the difference here. You have underpaid for the installment period. If not, skip this line and go to Line 19a.
- 19a. If the amount on Line 18 is greater than the amount on Line 15, enter the difference here. You have overpaid for the installment period.
- 19b. Enter the amount of the underpayment (if any) from Line 19d of the previous column.
- 19c. and 19d.
 - If you filled in Line 19 of this column, add the amount on Line 19b to the amount on Line 19 and enter that total on Line 19d. If you filled in Line 19a of this column, and the amount on Line 19a is greater than any amount on Line 19b, enter the difference on Line 19c. You are overpaid. If the amount on Line 19b is greater than the amount on Line 19a, enter the difference on Line 19d. You are underpaid. See Part III instructions for Lines 20 through 24.
- 25. If you have an underpayment for the installment period and none of the exceptions on Lines 20 through 24 apply, enter on Line 25 the amount of the underpayment on Line 19d. If you do not have an underpayment, or if an exception applies, leave this blank and skip the remaining lines of the column.
- 26. Enter the date a payment was made on the installment, the due date of the following installment, or April 15, 2024, whichever is earlier. If more than one late payment was made to cover the installment, attach a separate computation for each payment during the installment period.
- 27a. Enter the number of days from the due date of the installment to the date entered on Line 26.
- 27b. Enter the number of days from January 1, 2024 (or a later date, if the installment date was after January 1) until either the date of the payment or April 15, 2024, whichever is earlier.
- 28a. Multiply the amount on Line 25 by the number of days on Line 27a. Divide this amount by 365 days and multiply the product by six percent. This is the penalty accruing on the underpayment during 2023.
- 28b. Multiply the amount on Line 25 by the number of days on Line 27b. Divide this amount by 366 days and multiply the product by nine percent. This is the penalty accruing on the underpayment during 2024.
- 28c. Add the amounts on Lines 28a and 28b.
- 29. Add the sum of the amounts on Line 28c in the final column, if applicable.

Ever served on active duty in the United States Armed Forces?

If yes, visit <u>dor.mo.gov/military/</u> to see the services and benefits we offer to all eligible military individuals. A list of all state agency resources and benefits can be found at <u>veteranbenefits.mo.gov/state-benefits/</u>.



Ever served on active duty in the United States Armed Forces?

If yes, visit <u>dor.mo.gov/military/</u> to see the services and benefits we offer to all eligible military individuals. A list of all state agency resources and benefits can be found at <u>veteranbenefits.mo.gov/state-benefits/</u>.

What Is Form MO-1040V and Why Should I Use It?

Form MO-1040V, Individual Income Tax Payment Voucher, is the voucher you send with your payment when you do not make the payment with your income tax return. It is similar to vouchers returned with loan, utility, and credit card payments. Form MO-1040V ensures that your payment will be processed more efficiently and accurately. Form MO-1040V allows you to file your completed income tax return and send your payment at a later date. Your income tax return and payment are due no later than **April 15, 2024.**

When Should I Use Form MO-1040V?

If you have an amount due on an electronically filed return, or do not submit payment in full when you file your income tax return, send Form MO-1040V with your payment. DO NOT use Form MO-1040V for making extension payments. Please use Form MO-60 or visit our website to pay online.

How Do I Fill In the Payment Voucher?

Complete the name(s) and address block.

- <u>Social Security Number</u> Enter your social security number (SSN).
 If you are filing a combined return, enter your and your spouse's SSN(s) in the order they appear on the return; placing your spouse's SSN in the appropriate field below.
- Name Control Enter the first four letters of your last name.
 See examples. If you are filing a combined return, enter your and your spouse's name control in the order they appear on the return, placing your spouse's name control in the appropriate field below.

Name
John Brown
Juan De Jesus
Joan A. Lee
Jean McCarthy
John O'Neill
Pedro Torres-Lopez

Enter
BROW
DEJE
LEE
JCAN
MCCA
MCCA
ONEI
TORR

MISSOURI DEPARTMENT OF

Please use capital letters as shown.

 Amount of Payment - Enter the amount of your payment in whole dollars.

How Do I Make My Payment?

- Make your check or money order payable to the "Missouri Department of Revenue." Do not send cash. Do not postdate your check; it will be cashed upon receipt. The Department of Revenue may collect on checks returned for insufficient or uncollected funds electronically. (U.S. funds only)
- Write your name, address, SSN, daytime telephone number, and "2023 MO Income Tax" on your check or money order.
- Detach the payment voucher at the perforation, and mail with your payment. Do not mail a copy of your previously filed return.
- Please mail your Form MO-1040V and payment to: Missouri Department of Revenue

P.O. Box 371 Jefferson City, MO 65105-0371

Please print as shown below in black or dark blue ink. Do not use red ink or pencil.

1 2 3 4 A B C D

Federal Privacy Act Notice

Section 143.961, RSMo, authorizes the Department to require the reporting of information deemed necessary to enforce the income tax law of the state of Missouri. Section 143.961, RSMo, is also made applicable to the property tax credit for procedural matters pursuant to Section 135.015, RSMo. 42 U.S.C. Section 405(c)(2)(C) authorizes the states to require taxpayers to provide social security numbers. The Department uses your social security number to identify you and process your tax returns and other documents, to determine and collect the correct amount of tax, to ensure you are complying with the tax laws, to offset tax refunds against certain other tax liabilities or amounts due to a state agency, and where permitted or required by law, to exchange tax information with the Internal Revenue Service, other states, other state agencies, and the Multistate Tax Commission (see Chapters 32, 143, and 610, RSMo). It is mandatory that you provide your social security number on your tax return. Failure to provide your social security number may result in additional request(s) to you from the Department and may also result in the complete or partial denial of a refund or tax credit claimed on or with the return. (For further information about the Department's authority to prescribe forms and to require furnishing of social security numbers, see Chapters 135 and 143, RSMo.)

1040\	<u>/) </u>	Social Security Number]-[
Please print. Make check payable to Missouri Department of Revenue. Mail F MO-1040V and payment to the Missouri Department of Revenue, P.O. Box Jefferson City, MO 65105-0371. Name Spouse's Name Street Address City State ZIP Code							
		Spouse's Name Control					
		Amount of Payment (U.S. funds only)	\$				
Street Address							
State	ZIP Code	23	347010001				
Full payment of taxes must be submitted by April 15, 2024 to avoid interest and additions to tax for failure to pay. If you pay by check, you authorize the Department of Revenue to process the check electronically. Any returned check may be presented again electronically.							
	State	State ZIP Code July 24 to avoid interest and authorize the Department	Number Name Control				

2023 Property Tax Credit Chart

Amount from Line B above or from Form MO-PTS, Line 13 - Total Property Tax Paid

FROM FROM FROM FROM															
		1076	1051	1026	1001	076	OE1			076	OF1	026			751
		1076	1051		1001	976	951	926	901	876	851	826	801	776	751
		1100	1075	TO -	1005	1000	075	T		000	075	050	TO-	200	775
		1100	1075	1050	1025	1000	975	950	925	900	875	850	825	800	775
FROM	ТО												Form MO		
14 701	14,300												a Prope		
14,301	14,600	1078 1069	1053 1044	1028 1019	1003 994	978 969	953 944	928 919	903 894	878 869	853 844	828 819	803 794	778 769	753 744
14,601 14,901	14,900 15,200	1059	1044	1019	984	959	934	909	884	859	834	809	784	759	734
15,201	15,500	1049	1024	999	974	949	924	899	874	849	824	799	774	749	724
15,501	15,800	1039	1014	989	964	939	914	889	864	839	814	789	764	739	714
15,801	16,100	1028	1003	978	953	928	903	878	853	828	803	778	753	728	703
16,101	16,400	1016	991	966	941	916	891	866	841	816	791	766	741	716	691
16,401	16,700	1005	980	955	930	905	880	855	830	805	780	755	730	705	680
16,701	17,000	993	968	943	918	893	868	843	818	793	768	743	718	693	668
17,001	17,300	980	955	930	905	880	855	830	805	780	755	730	705	680	655
17,301	17,600	968	943	918	893	868	843	818	793	768	743	718	693	668	643
17,601	17,900	954	929 916	904	879	854	829	804	779	754	729	704	679	654	629
17,901 18,201	18,200 18,500	941 927	902	891 877	866 852	841 827	816 802	791 777	766 752	741 727	716 702	691 677	666 652	641 627	616 602
18,501	18,800	913	888	863	838	813	788	763	738	713	688	663	638	613	588
18,801	19,100	898	873	848	823	798	773	748	723	698	673	648	623	598	573
19,101	19,400	883	858	833	808	783	758	733	708	683	658	633	608	583	558
19,401	19,700	868	843	818	793	768	743	718	693	668	643	618	593	568	543
19,701	20,000	852	827	802	777	752	727	702	677	652	627	602	577	552	527
	20,300	836	811	786	761	736	711	686	661	636	611	586	561	536	511
	20,600	819	794	769	744	719	694	669	644	619	594	569	544	519	494
	20,900	802	777	752	727	702	677	652	627	602	577	552	527	502	477
20,901		785	760	735	710	685	660	635	610	585	560	535	510	485	460
21,201	21,500	767	742 724	717	692	667	642	617	592	567	542	517	492 474	467 449	442
21,501 21,801	21,800 22,100	749 731	706	699 681	674 656	649 631	624 606	599 581	574 556	549 531	524 506	499 481	456	431	424 406
22,101	22,400	712	687	662	637	612	587	562	537	512	487	462	437	412	387
22,401		693	668	643	618	593	568	543	518	493	468	443	418	393	368
22,701	23,000	673	648	623	598	573	548	523	498	473	448	423	398	373	348
23,001		653	628	603	578	553	528	503	478	453	428	403	378	353	328
23,301	23,600	633	608	583	558	533	508	483	458	433	408	383	358	333	308
23,601		613	588	563	538	513	488	463	438	413	388	363	338	313	288
23,901	24,200	591	566	541	516	491	466	441	416	391	366	341	316	291	266
	24,500	570	545	520	495	470	445	420	395	370	345	320	295	270	245
	24,800 25,100	548 526	523 501	498 476	473 451	448 426	423 401	398 376	373 351	348 326	323 301	298 276	273 251	248 226	223 201
	25,100	504	479	454	429	404	379	354	329	304	279	254	229	204	179
	25,700	481	456	431	406	381	356	331	306	281	256	231	206	181	156
	26,000	457	432	407	382	357	332	307	282	257	232	207	182	157	132
	26,300	434	409	384	359	334	309	284	259	234	209	184	159	134	109
26,301	26,600	410	385	360	335	310	285	260	235	210	185	160	135	110	85
	26,900	385	360	335	310	285	260	235	210	185	160	135	110	85	60
	27,200	361	336	311	286	261	236	211	186	161	136	111	86	61	36
	27,500	335	310	285	260	235	210	185	160	135	110	85	60	35	10
	27,800	310	285 259	260	235 209	210 184	185	160	135	110 84	85 59	60 34	35 9	10	
	28,100 28,400	284 258	259	234 208	183	158	159 133	134 108	109 83	58 58	33	8	9		
	28,700	231	206	181	156	131	106	81	56	31	6	0			
	29,000	204	179	154	129	104	79	54	29	4					
	29,300	177	152	127	102	77	52	27	2						
	29,600	149	124	99	74	49	24								
29,601	29,900	121	96	71	46	21									
29,901	30,000	95	70	45	20										

C. Find where these two numbers "meet" below to figure your credit amount. Enter on Form MO-PTS, Line 14.

A. Enter amount from Line 10 her	B. Enter amount from Line 13 here
----------------------------------	-----------------------------------

Amount from Line B above or from Form MO-PTS, Line 13 - Total Property Tax or 20 percent of Rent Paid

		FROM FROM								FROM —								
		726	701	676	651	626	601	576	551	526 501 476 451 426 401								
		720	701		031	020	001											
				то —				T					TO-					
		750	725	700	675	650	625	600	575	550	525	500	475	450	425			
FROM	ТО	Refund	is the actu	ual total ar	nount of a	llowable p	property ta	ax paid, no	t to excee	ed \$1,100 d	or rent cre	dit equiva	lent not to	exceed \$	750			
1	14,300	(Form I	MO-PTS, L	ine 13). No	te: If you	rent from	a facility tl	nat does n	ot pay pro	perty tax	es, you ar	e not eligib	le for a Pr	operty Ta	x Credit.			
14,301	14,600	728	703	678	653	628	603	578	553	528	503	478	453	428	403			
14,601		719	694	669	644	619	594	569	544	519	494	469	444	419	394			
14,901		709	684	659	634	609	584	559	534	509	484	459	434	409	384			
15,201		699	674	649	624	599	574	549	524	499	474	449	424	399	374			
15,501	15,800	689	664	639	614	589	564	539	514	489	464	439	414	389	364			
15,801		678	653	628	603	578	553	528	503	478	453	428	403	378	353			
16,101	16,400	666	641	616	591	566	541	516	491	466	441	416	391	366	341			
16,401		655	630	605	580	555	530	505	480	455	430	405	380	355	330			
16,701		643	618	593	568	543	518	493	468	443	418	393	368	343	318			
17,001		630	605	580	555	530	505	480	455	430	405	380	355	330	305			
17,301		618	593	568	543	518	493	468	443	418	393	368	343	318	293			
17,501		604	579	554	529	504	479	454	429	404	379	354	329	304	279			
17,901		591	566	541	516	491	466	441	416	391	366	341	316	291	266			
18,201		577	552	527	502	477	452	427	402	377	352	327	302	277	252			
18,501		563	538	513	488	463	438	413	388	363	338	313	288	263	238			
18,801		548	523	498	473	448	423	398	373	348	323	298	273	248	223			
19,101	19,400	533	508	483	458	433	408	383	358	333	308	283	258	233	208			
19,401		518	493	468	443	418	393	368	343	318	293	268	243	218	193			
19,701		502	477	452	427	402	377	352	327	302	277	252	227	202	177			
	20,300	486	461	436	411	386	361	336	311	286	261	236	211	186	161			
	20,600	469	444	419	394	369	344	319	294	269	244	219	194	169	144			
	20,900	452	427	402	377	352	327	302	277	252	227	202	177	152	127			
20,901		435	410	385	360	335	310	285	260	235	210	185	160	135	110			
21,201		417	392	367	342	317	292	267	242	217	192	167	142	117	92			
21,501		399	374	349	324	299	274	249	224	199	174	149	124	99	74			
21,801		381	356	331	306	281	256	231	206	181	156	131	106	81	56			
22,101		362	337	312	287	262	237	212	187	162	137	112	87	62	37			
22,401		343	318	293	268	243	218	193	168	143	118	93	68	43	18			
	23,000	323	298	273	248	223	198	173	148	123	98	73	48	23				
	23,300	303	278	253	228	203	178	153	128	103	78	53	28	3				
	23,600	283	258	233	208	183	158	133	108	83	58	33	8					
	23,900	263	238	213	188	163	138	113	88	63	38	13						
	24,200	241	216	191	166	141	116	91	66	41	16	10						
	24,500	220	195	170	145	120	95	70	45	20	10							
	24,800	198	173	148	123	98	73	48	23		'\							
	25,100	176	151	126	101	76	51	26	1			\						
	25,400	154	129	104	79	54	29	4										
	25,700	131	106	81	56	31	6											
	26,000	107	82	57	32	7					_							
	26,300	84	59	34	9	,					Fx	ample						
	26,600	60	35	10	_							ine 10		000 5	nd			
	26,900	35	10															
	27,200	11			_					٦ .		e 13 of			15			
	27,500											5525, t						
	27,800										cre	edit wo	ould be	\$16.				
	28,100					This -	KO = !	طنمحه	00 10 -									
	28,400					i ms a	rea in	aicate	es no									
	28,700					crec	lit is a	llowa	ble.									
	29,000																	
	29,300																	
	29,600																	
	29,900																	
	30,000																	
	, , - ,																	

C. Find where these two numbers "meet" below to figure your credit amount. Enter on Form MO-PTS, Line 14.

A. Enter amount from Line 10 here	B. Enter amount from Line 13 here
C. Find where these two numbers "meet" below	to figure your credit amount Enter on Form MO-PTS Line 14

Amount from Line B above or from Form MO-PTS, Line 13 - Total Property Tax or 20 percent of Rent Paid

		FROM FROM FROM															
		376	351	326	301	276	251	226	201	176	151	126	101	76	51	26	1
				TO -			1		T(5 —		I.	1	1	то-		
		400	375	350	325	300	275	250	225	200	175	150	125	100	75	50	25
FROM	ТО	Refu	nd is the	actual to	otal amo	unt of all	owable p	roperty	tax paid,	not to ex	ceed \$1	100 or re	nt credit	equivale	nt not to	exceed S	750
1	14,300	(Form	MO-PTS,	, Line 13).	Note: If	you rent	from a f	acility tha	at does n	ot pay pı	roperty t	axes, you	ı are not	eligible f	or a Prop	erty Tax	Credit.
14,301	14,600	378	353	328	303	278	253	228	203	178	153	128	103	78	53	28	3
14,601		369	344	319	294	269	244	219	194	169	144	119	94	69	44	19	
14,901		359	334	309	284	259	234	209	184	159	134	109	84	59	34	9	
15,201		349	324	299	274	249	224	199	174	149	124	99	74	49	24		
15,501		339	314	289	264	239	214	189	164	139	114	89	64	39	14		
15,801 16,101	16,100 16,400	328 716	303	278	253	228	203	178	153	128	103	78	53	28	3		
16,401		316 305	291 280	266 255	241 230	216 205	191 180	166 155	141 130	116 105	91 80	66 55	41 30	16 5			
16,701		293	268	243	218	193	168	143	118	93	68	43	18				
17,001		280	255	230	205	180	155	130	105	80	55	30	5				
17,301		268	243	218	193	168	143	118	93	68	43	18					
17,601	17,900	254	229	204	179	154	129	104	79	54	29	4					
17,901		241	216	191	166	141	116	91	66	41	16						
18,201		227	202	177	152	127	102	77	52	27	2						
18,501		213	188	163	138	113	88	63	38	13							
18,801		198	173	148	123	98	73	48	23								
19,101 19,401		183 168	158 143	133 118	108 93	83 68	58 43	33 18	8								
	20,000	152	127	102	77	52	27	2	7								
	20,300	136	111	86	61	36	11										
	20,600	119	94	69	44	19											
	20,900	102	77	52	27	2											
20,901	21,200	85	60	35	10										_		
21,201		67	42	17						E	xamp	ole:					
21,501		49	24									10 is \$	519.36	0 and	ı		
21,801		31	6									of Fo					
22,101 22,401		12										, then					
22,401												vould					
23,001													·				
23,301																	
23,601																	
23,901	24,200																
24,201	24,500																
	24,800																
	25,100																
	25,400 25,700																
	26,000																
	26,300																
	26,600																
26,601	26,900						ш	his a	rea ir	ndica	tes n						
	27,200						Ш'										
	27,500							cred	it is a	MOII	apie.						
	27,800																
	28,100																
	28,400																
20 401																	
	28,700																
28,701	28,700 29,000																
28,701 29,001	28,700 29,000 29,300																
28,701 29,001 29,301	28,700 29,000																

Pursuant to Section 105.1500, RSMo, the Department of Revenue is prohibited from requiring any entity exempt from federal income tax under Section 501(c) of the Internal Revenue Code, or any individual, to provide the Department with any list, record, register, registry, roll, roster, or other compilation of data of any kind that directly or indirectly identifies a person as a member, supporter, volunteer of, or donor of financial or nonfinancial support to, any entity exempt from federal income tax under Section 501(c) of the Internal Revenue Code. Nothing in this form should be read or understood as a requirement that you provide any such information. Separate any publication, webpage, form, instruction, regulation, or statement shared by the Department, you are not required to include such information on this form.

Our virtual assistant, DORA, is also available 24/7 to help answer any questions you have at dor.mo.gov.



Visit our website at

In addition to electronic filing information found on our website, you can:

- Use our fill-in forms that automatically calculate
- Download Missouri and federal tax forms
- Get answers to frequently asked questions
- Pay your taxes online
- Get the status of your refund or balance due
- Get a copy of the Missouri Taxpayer Bill of Rights

Important Phone Numbers

Individuals with speech or hearing impairments may use TTY (800) 735-2966 or fax (573) 522-1762.

Missouri Return Tracker

<u>dor.mo.gov/taxation/return-status/</u>

Return Status Available for 2018 through 2023 Tax Returns